



NOW IN OUR 22ND EDITION



YOUR CUSTOMER NUMBER

You have been given a unique Customer Number on the front cover. When you order from us you need only quote this number and we will automatically have details of your name, address and car. This can save you considerable time and expense when telephoning. Please inform us if any of your details change.

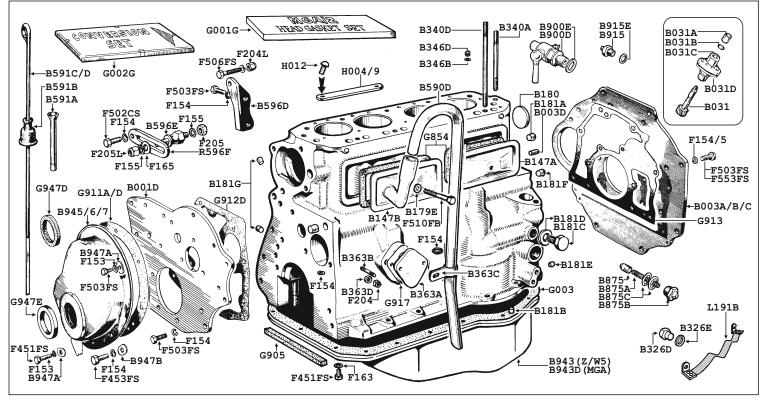


NTG Motor Services Ltd 282-284 Bramford Road Ipswich IP1 4AY Tel: +44(0)1473 406031/2 Fax: +44(0)1473 742087 sales@mgbits.com founded 1966

Contents



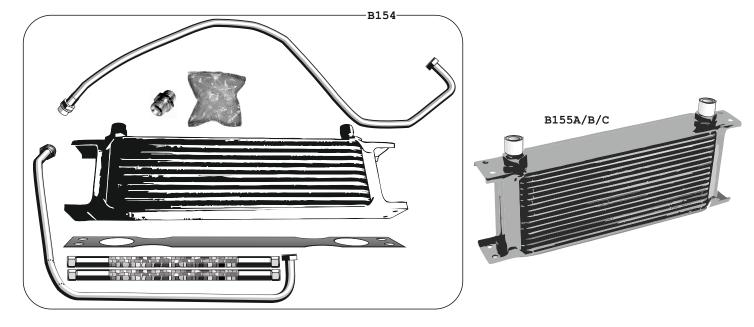
Engine - General



Weight of engine approx 163kg

Abbreviation: W5 = Wolseley 15/50. AR = As Required

B001D Front mount plate	1	B147A Side cover-rear (plain)	1
B003A Rear plate-1500 low starter	1	B154 MGA Oil cooler kit	1
B003B Rear plate-1600+ZA/ZB/W5 (& MGA 1500		B155A Oil cooler - 10 row	1
with high mounted starter)	1	B155B Oil cooler - 13 row	1
B003C Rear plate-early	1	B155C Oil cooler - 16 row - heavy duty	1
B003D Pin-rear plate to block	2	B591A Guide tube-engine dipstick	1
B031 Pinion-tachometer drive	1	B591B Rubber dust cap-dipstick MGA	1
B031A Seal-tachometer drive	1	B591C Dipstick-straight (early)	1
B031B Locating ring-tacho drive	1	(15/1600 to eng. 16GAH9648)	
B031C Housing-tachometer pinion	1	B591D Dipstick-cranked (late)	1
B031D Gasket-tacho drive housing	1	(1600/1622 eng. 16GAH9649 on)	
B147B Side cover-front (with pipe)	1	B875 Relief valve-oil pressure	1
Early cars used a straight pipe and different front		B875A Spring-relief valve	1
sideplate. The design was changed to the type shown,		B875B Cap nut-relief valve	1
owing to leakage. The early version is not available.		B875C Washer-relief valve cap nut	2




Engine - General

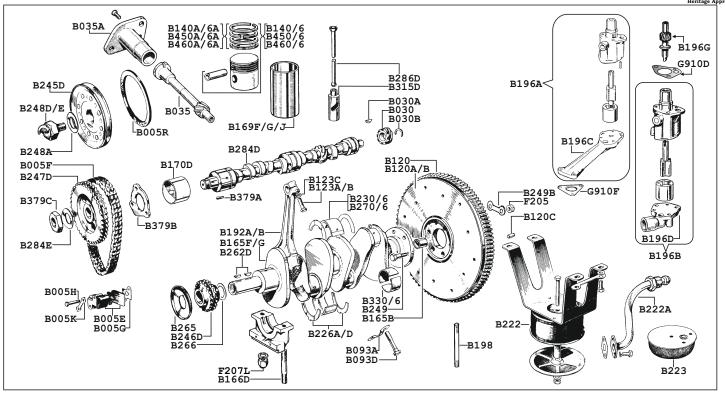
<u>COMPLETE RECONDITIONED ENGINES</u> Overhauled to British Motor Heritage standards, these are supplied on an exchange basis. Please telephone if you need more information.

B498AX	Engine ZA exchange	1
B498BX	Engine ZB exchange	1
	Engine W15/50 exchange	1
B500AX	Engine MGA 1500 exchange	1
B500BX	Engine MGA 1600 exchange	1
B500CX	Engine MGA 1622 exchange	1
F153 F153 F154	Spring washer-sump Spring washer T/Cover 1/4" Spring washer T/Cover 5/16"	19 5 4

F503FS F503FS	Screw-tim/covr-1/4" UNF X 1/2" Screw-tim/cover-lower Set screw-timing cover/block Screw-5/16"UNC-dyn to bracket Screw 5/16" X 3/4" Bolt-dynamo bracket Bolt for side covers	2 AR 2 19 1 2 AR 1 1 19 3 2 4 1 AR 2 2 AR
G003D G947D G947E G854 G905D G911A <i>(Eng</i> G911D G912D G913 G917	Head gasket set Bottom end (conversion) set G001G & G002G make complete engine set. Sump gasket ALL Felt seal-timing cover Lip seal-T/Cov-late 1622 only Gasket-side cover ALL Cork sealmain bearing cap Gasket-T/Cov-early 1500/ZA/W5 ines with rubber ring tensioner) Gasket-timing cover Gasket-timing cover Gasket-rear engine plate Gasket-blanking plate	1 1 1 2 2 1 1 1 1
H004 H005 H006 H007 H008 H009 H012 L191B <i>(acrostite)</i>	Eng plate "BP15GB" MGA 1500 Eng plate "15GB-U-H" MGA 1500 Eng plate "15GD-U-H" MGA 1500 Eng plate "16GB-U-H" TWIN CAM Eng plate "16GA-U-H" MGA 1600 Eng plate "16GC-U-H" 1622 Drive rivet for engine plate Earthing strap-engine to body bass LH engine mount)	1 1 1 1 1 2



Engine - Internal



Abbreviations: W5 = Wolseley 15/50 AR = As required

CRANK	BEARINGS, FLYWHEEL	, RING GEAR QTY
D400	D'	4

B120	Ring gear	1
B120A	Flywheel-early*	1
All e	xcept late 1622 engines	
B120B	Flywheel-late*	1
1622	2 engine from 16GC 3708	
	erchangeable (late type is lighter)	
B120C	Dowel pin for flywheel	2
B165B	Spigot bush-1st motion shaft	1
		1
B165F	Crankshaft MGA 15/1600, Z+W5	1
B165G	Crankshaft MGA 1600 Mk 2	
B166D	Stud-main bearing cap	6
B167D	Nut-main hearing cap	6
B196A	Oil pump with base	1
B196G	Drive shaft + gear oil pump	1
B198	Stud-oil pump	2/3
B226A	Thrust washer set-STD	1
B226B	Thrust washer set 0.003"	1
B226C	Thrust washer set 0.005"	1
B226D	Thrust washer set 0.010"	1
B230	M/bearings-STD 15/1600, Z,W5	1
B231	M/bearings-010"15/1600, Z, W5	1
B232	M/bearings-020"15/1600, Z, W5	1
B233	M/bearings-030"15/1600, Z, W5	1
B234	M/bearings-040"15/1600, Z, W5	1
B234 B236	M/bearings-060"15/1600, Z, W5	1
B249	Bolt-flywheel	6
B249 B249B		3
	Lockplate-flywheel bolts	
B270	M/bearings-STD MGA 1622	1
B271	M/bearings-010" MGA 1622	1
B272	M/hearings-020" MGA 1622	1
B273	M/bearings-030" MGA 1622	1
B274	M/bearings-040" MGA 1622	1
B276	M/bearings.050" MGA 1622	1
B330	Bearings-conrod STD	1
B331	Bearings-conrod 010"	1
B332	Bearings-conrod 020"	1
B333	Bearings-conrod 030"	1
B334	Bearings-conrod 040"	1
B336	Bearings-conrod 060"	1
Dooo	Bearinge comea eee	
F155	Spring washer-oil pump stud	1
F205	Nut for flywheel bolt	6
1 200	Nut for hywheel bolt	0
TIMINO	GEAR PARTS, & SUNDRIES	
B005E	Tensioner assembly-t/chain	1
DUUJL	Tensionel assembly-trenaill	I I

	S .	
B005F	Timing chain	1
B005G		1
	Bolt-tensioner to block	2
B005K		1
B005R	Rubber tensioner ring**	1
** Fitted	l to engines before GB259 (MG)	A) & 9425 (ZA)
	on ZA from 9501 to 9573. Many	
with r	eplacement engines using the la	iter type.
B245D		1
B246D	Sprocket for crankshaft	1
B247D		1
B248A	Lockplate dognut/pulley	1
B248D		1
B248E		1
B262D		2
B265	Oil thrower for crankshaft	1
B266	Shim-sprocket alignment	A/R
CAMSH	IAFT, TAPPETS, PUSHRODS	ETC.
B030	Gear-tachometer drive	1
B030A	Key-tachometer drive to cam	1
B030B	Circlip-camshaft end	1
B035	Spindle-distributor drive	1
B035A	Sleeve-distributor mounting	1
B170D	Bearing set(3)-camshaft	1
B284D	Camshaft-standard	1
B284E	Lockwasher-camshaft nut	1
	mmend use of the excellent star h modified heads, but please en	

B286D	Pushrod*	8
B315D	Cam follower*	8
B379A	Key-camshaft to sprocket	1
B379B	Plate-camshaft retaining	1
B379C	Nut-camshaft front	1
*Car	n followers and pushrods must be fit	ted in pairs on engines
befo	re 15GB5504 (MGA) and 16747 (ZA	A/B) as the mating faces
were	e changed.	
CONNE	CTING RODS & SUNDRIES	
B093A	Lock tab for conrod end bolt	4
B093D	Bolt for conrod end cap	4
B123A	Pinch bolt-c/rod 15/1600, Z, W5	4
B123B	Pinch bolt-c/rod MGA 1622	4

DIZJA	FINCTIDUI-0/100 13/1000, Z, W3	4
B123B	Pinch bolt-c/rod MGA 1622	4
B123C	Lock washer for pinch bolt	4
B192A	Conrod 1+3 MGA 15/1600, Z, W5	2
B192B	Conrod 2+4 MGA 15/1600, Z, W5	2

PISTONS, RINGS AND LINERS

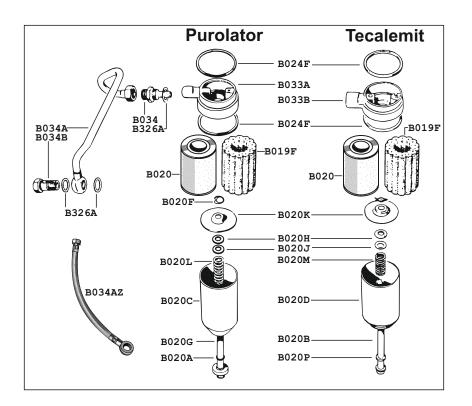
All pistons are supplied with rings and gudgeon pins. They are all at 8.3:1 compression ratio. We do not recommend high compression pistons for normal use on road or track, but for special needs, please ask for details.

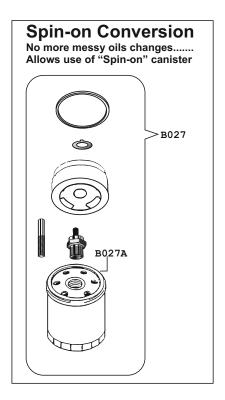
B169F B169G B169J	Liners-set 4 1500, ZA/B, W5 Liners-set 4 MGA 1588cc Liners-set 4 MGA 1622cc	1 1 1
B140 B141 B142 B143 B144 B146	Piston set STD 1500, ZA/B, W5 Piston set 010" 1500, ZA/B, W5 Piston set 020" 1500, ZA/B, W5 Piston set 030" 1500, ZA/B, W5 Piston set 040" 1500, ZA/B, W5 Piston set 060" 1500, ZA/B, W5	1 1 1 1 1
B140A B141A B142A B143A B144A B146A	Ring set STD 1500, ZA/B, W5 Ring set 010" 1500, ZA/B, W5 Ring set 020" 1500, ZA/B, W5 Ring set 030" 1500, ZA/B, W5 Ring set 040" 1500, ZA/B, W5 Ring set 060" 1500, ZA/B, W5	1 1 1 1 1
B450 B451 B452 B453 B454 B456	Piston set STD MGA 1600 Piston set 010" MGA 1600 Piston set 020" MGA 1600 Piston set 030" MGA 1600 Piston set 040" MGA 1600 Piston set 060" MGA 1600	1 1 1 1 1
B450A B451A B452A B453A B454A B456A	Ring set STD MGA 1600 Ring set 010" MGA 1600 Ring set 020" MGA 1600 Ring set 030" MGA 1600 Ring set 040" MGA 1600 Ring set 060" MGA 1600	1 1 1 1 1
B460 B461 B462 B463 B464 B466	Piston set STD MGA 1622 Mk2 Piston set 010" MGA 1622 Mk2 Piston set 020" MGA 1622 Mk2 Piston set 030" MGA 1622 Mk2 Piston set 040" MGA 1622 Mk2 Piston set 060" MGA 1622 Mk2	1 1 1 1 1

	B460A B461A B462A B463A B464A B466A	Ring set STD MGA 1622 Mk2 Ring set STD MGA 1622 Mk2	1 1 1 1 1
*	B466A		
	B196C B196D B196G B198 B222 B222A B222A B223 B326A G910D G910F	Base-oil pump Z/W5 Drive shaft & gear-oil pump Stud-oil pump Oil strainer assembly Z/W5 Pipe-oil strainer Z/W5 Oil strainer assembly MGA Washer-banjo union Gasket-oil pump Gasket-oil strainer MGA	1 1 3 1 1 2 1 1

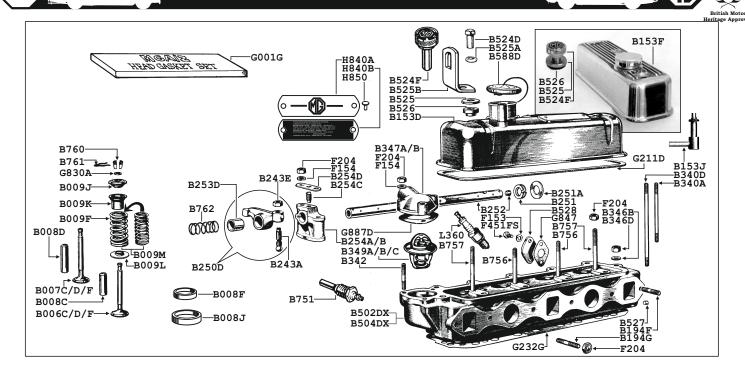
5

* Not suitable for engines without external oil pipes





Cylinder Head




COMPLETE HEADS Reconditioned to unleaded specifications, with new valves and springs.

B502DX Standard head MGA 1500/1600/ZB (W5/ZA*)
B504DX Standard head MGA 1600 Mk 2 (*ZA & Wolseley 15/50 - details on application)
B510G Kit-conversion to unleaded cylinder head MGA 15/1600 ZA/B (valves, guides, inserts & gasket set)

B510J As above for MGA1600 Mk2 (1622)

B006C	Inlet valve 1500, 1600, ZA/B	4
*B006D	Inlet valve 1600 Mk2	4
*B006F	Inlet valve Wolseley 15/50	4
* B007C	Exhaust valve 1500, 1600, ZA/B	4
* B007D	Exhaust valve 1600 Mk2	4
* B007F	Exhaust valve Wolseley 15/50	4
*B008C	Guide-inlet	4
* B008D	Guide-exhaust	4
* B008F	Insert exhaust valve seat 1500/1600	4
* B0081	Insert exhaust valve seat 1600 Mk2	4
"B009F	Valve springs-car set (very early ZA)	1
B009G	V/springs-competition-car set	1
B009J	Top cap-valve spring	8
(replac	cement type-no shroud required)	
B009K	Shroud-valve stem	8
B009L	Seat-bottom of v/spring	8
* B009M	Valve spring set MGA, Z, W15/50	1
B153D	Steel rocker cover	1
B153F	Alloy rocker cover-MG motif-OPTION	1
B153J	Alloy r/c breather adapter	1
B194F	Stud-manifold to head-short	2
B194G	Stud-manifold to head-long	4
B243A	Screw-tappet adjusting	8
B243E	Locknut-tappet screw	8
B250D	Rocker arm (bushed)	8 2 2 1
B251	Double spring washer-r/shaft	2
B251A	Plain washer-rocker shaft	2
B252	Rocker shaft	1
B253D	Rocker bush	8
B254A	Pillar-r/shaft (tapped hole)	1
	cker shaft locating screw)	
B254B	Pillar-r/shaft	3
B254C	Locating screw-rocker shaft	1
B254D	Lock plate-locating screw	1
B340A	Short stud-cylinder head	7
B340D	Long stud-cylinder head	4
B342	Stud-outlet elbow	3
B346B	Washer-cylinder head	11
* B346D	Nut-cylinder head	11
=all suital	ble for unleaded petrol	

B504DX <i>1600 M</i> B524D B524F	Elbow-water outlet MGA Elbow-water outlet Z & W5 Thermostat-74 C. (<i>hot climate</i>) T/stat-82 C. (<i>aver. climate</i>) T/stat-88 C. (<i>cold climate</i>) Cylinder head 'unleaded'- exchange 1600 + Z Cylinder head 'unleaded'- exchange <i>Wk</i> 2 + Z Sleeve nut-rocker cover Knurled chrome "MG" nut-rckr cover	1 1 1 1 1 1 2 2
(Option B525 B525A B525B B526 B527 B528 B528 B588D B751 B756 B757 B760 B761 B762	nal accessory item-very smart!) Cup washer-rocker cover Spacer-rocker cover nut Engine lifting bracket ZA/B Rubber bush-rocker cover Plug-cyl head oil feed Cover-outlet (when no heater) Oil filler cap-rocker cover Sender-temp gauge ZA/B, W5 Short stud-rocker pillar Long stud-rocker pillar Valve cotter Clip-valve cotter Spring-rocker shaft	2 2 2 1 1 1 2 2 16 8 3
F153 F154 F204 F451FS	Spr/washer 1/4"-heater outlet Spr/washer 5/16"-outlet elbow Nut-5/16"UNF-outlet elbow + manifold Set screw-outlet 1/4" X 1/2"	2 3 3 2
G001G G131D G211D G232G G830A G847 G887D	Head gasket set complete Gasket-manifolds to head Gasket-rocker cover - ALL Head gasket Seal-valve stem Gasket-heater outlet to head Gasket-thermostat flange	1 1 1 4 1
H840A H840B H850 L360	"MG" plate for rocker cover "Weslake" plate-r/cover Rivet-rocker cover plates Spark plug	1 1 4 4
2000	- Farm Frag	•

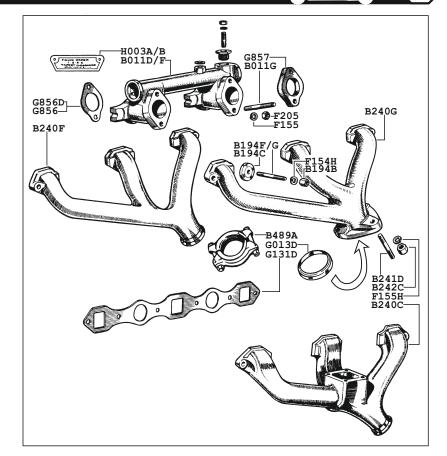


British Motor Ieritage Approved

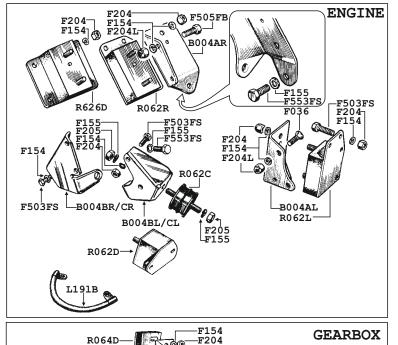
Abbreviations: W4 = Wolseley 4/44

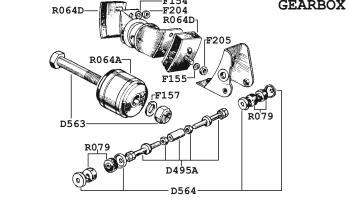
vv+ - vv0i3cicy	7/77
W5 = Wolseley	15/50

MANIF	OLDS & FIXINGS	QTY
B011D	Inlet manifold ZA 1¼"	1
B011F	Inlet manifold ZB/MGA 11/2"	1
B011G	Stud-inlet manifold all (W5x2)	4
B194B	Deep nut-manifold studs	6
B194C	Clamp yoke-manifolds to head	4
B194F	Short stud-manifolds	2
B194G	Long stud-manifolds	4
B240C	Exhaust manifold ZA/W5	1
B240F	Exhaust manifold ZB	1
B240G	Exhaust manifold MGA	1
B241D	Stud-exhaust flange MGA	3
B242C	Nut-exhaust flange MGA	3
B489A	Clamp-front pipe-manifold Z+W	1
F154H F155H F155 F205	Spring washer-manifold/head Spring washer-manifold stud Spring washer-carb/stud.(<i>W5x2</i>) Nut-carb stud (<i>W5x2</i>)	6 3 4 4
G013D G131D G856 G856D G857	Gasket-exhaust flange MGA Gasket-inlet/exhaust to head Gasket-carb ZA Gasket carb ZB/MGA Spacer-carb/manifold MGA/ZB	1 1 4 2
H003A H003B	Tappet 0.017 & firing order Tappet 0.015 & firing order	1 1



7



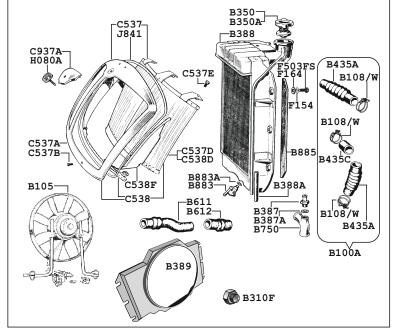


ENGINE MOUNTS

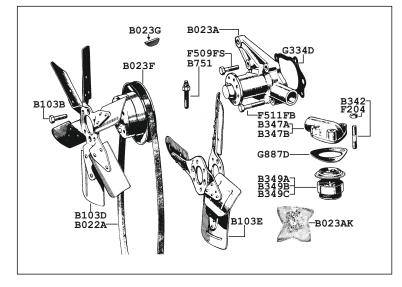
	MOUNTS	
B004AR B004BL B004BR B004CL	Bracket-eng mount LH MGA Bracket-eng mount RH MGA Bracket-eng mount LH ZA/B Bracket-eng mount RH ZA/B Bracket-eng mount LH W5 Bracket-eng mount RH W5	1 1 1 1 1
F036 F154 F155 F157 F204 F204L F205 F503FS F503FS F505FB	Countersink screw 5/16" x 1" Spring washer-5/16" Spring washer-3/8" Spring washer-1/2" Nut 5/16" UNF Nut - self locking 5/16" UNF Nut 3/8" UNF Screw 5/16" x 3/4" Screw-rear plate 3/8" x 3/4" Screw RH bracket	1 AR AR AR AR AR AR AR 2
L191B	Earthing strap-engine to body	1
R062L R062R R062C R062D R626D	Eng mount LH MGA,T/CAM,De-luxe Eng mount RH MGA 15/1600/1622 Eng mount ZA/B Eng mount W4/W5 Eng mount RH T/CAM & De-luxe	1 1 2 2 1
GEARB D495A D563 D564	OX MOUNTS Steady link-gearbox Z/W Bolt & nut-gearbox mount MGA Cup washer-steady link MGA	1 1 4
F154 F155 F157 F204 F205	Spring washer-5/16" Spring washer-3/8" Spring washer-1/2" Nut 5/16" UNF Nut 3/8" UNF	AR AR AR AR AR
R064A R064D R079	Mount gearbox-MGA Gearbox mount-Z/W Rubber bush-gearbox steady link	2 2 4

8

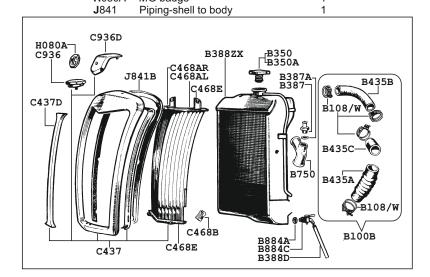
Radiator, Shell & Cooling System



RADIA	TOR ZA/B & W15/50	QTY
B100B	Radiator hose+clip set	1
B108	Hose clip size 1X (worm drive)	6
B108W	Hose clip-wire type	6
B350	Pressure cap 4 lb (standard)	1
B350A	Pressure cap 7 lb (optional)	1
B387	Heater hose union	1
B387A	Washer for union	1
B388ZX	Radiator assembly ZA/B-exchange	1
B388A	Drain tube-radiator	1
B435A	Hose-bottom	1
B435B	Hose-top	1
B435C	Hose pipe to pump	1
B750	Branch pipe-bottom hose	1
B883A	Washer for drain tap	1
B884C	Drain tap	1
C 437D	Centre bar-grille ZA/B	1
C437	Shell/grille assembly Z	1
C468AL	Radiator slat LH ZA/B	7
C468AF	Radiator slat RH ZA/B	7
C468B	Clip-grille slat to frame Z	28
C468E	Finger set-grille slates	1
C936	Dummy radiator cap ZA/B	1
C936D	False nose ZA/B	1
H 080A	MG badge	1
J 841B	Piping(black)radiator shell	1



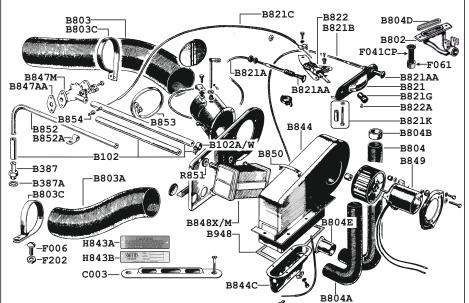
RADIAT	OR MGA	QTY
B105	Electric fan kit	1
B100A	Set of radiator hoses & clips	1
B108	Hose clip size 1X (worm drive)	6
B108W	Hose clip-wire type	6
B310F	Plug-thermostat housing/branch pipe	1
B350	Pressure cap 4 lb (standard)	1
B350A	Pressure cap 7 lb (optional)	1
B387	Heater hose union	1
B387A	Washer for union	1
B388A	Drain tube for radiator	1
B388	Radiator assembly	1
B389	Fan shroud	1
B435A	Hose-top or bottom	1
B435C	Hose pipe to pump	1
B611	Top hose-twin cam	1
B612	Bottom hose-twin cam	1
B750	Branch pipe-bottom hose	1
B883	Drain tap	1
B883A	Washer for drain tap	1
B885	Packing for radiator	2 1
C 537	Grille/shell 1500/1600	1
C537A	Outer shell only	1
C537B	Dome screw-shell to grille	2
C537D	Grille only 1500/1600	1
C537E	Bolt-shell to body	6
C538	Grille/shell 1600 Mk2	1
C538D	Grille only 1600 Mk2	1
C538F	Grille insert panel 1600 Mk2	1
C937A	False nose	1
F 503FS	Set Screw	6
F154	Spring Washer	6
F164	Plain Washer	6
H 080A	MG badge	1



WATER PUMP ETC. MGA, ZA/ZB & 15/50 QTY

MAIEN		
B022A	Fan belt	1
	Water pump	1
B023AK	Kit-fixing water pump	1
	Pulley-water pump	1
	Key - water pump & dynamo	1
B103B	Screw-fan blades	4
B103D	Fan-6-blade MGA(Z/W option)	1
	Fan-6-Blade (Plastic)aftermarket opt	1
B103E	Fan blade ZA/B & W52	1
B342	Stud-thermostat MGA/Z/W5	3
B347A	Elbow-water outlet MGA	1
B347B	Elbow-water outlet Z/W5	1
B349A	T/Stat 74c hot climate MGA/ZW	1
B349B	T/Stat 82c standard MGA/Z/W	1
B349C	T/Stat 88c cold climate MGA/ZW	1
B751	Sender-temp gauge Z/W5	1
F 204	Nut-thermostat cover	3
F509FS	Bolt-water pump (short)	2
F511FB	Bolt-water pump (long)	2
G 334D	Gasket-water pump MGA/Z/W5	1
G887D	Gasket-thermostat M/Z/W5	1

Heater



B854

R851

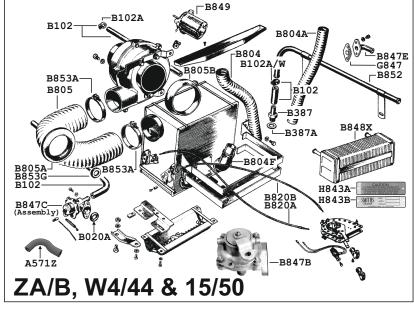
MGA

MGA		QTY			
B102	Heater hose and clip set	1	B844	Heater complete-MGA (not T-Cam)	1
B102A	Clip-hose (worm drive)	6	B844A	Heater casing only-MGA (not T-Cam)	1
B102W	Clip-hose (wire)	6	B844AA	Heater assembly T-Cam	1
B387	Water union	1	B844C	Outlet flap assembly-MGA	1
B387A	Washer-water union	1	B847AA	Gasket for water valve	1
B802	Nozzle-demist vent	2	B847M	Valve-water	1
B803	Hose-air 31" (79 cm)	1	B847R	Valve-water Twin Cam	1
B803A	Hose-air (ahead of radiator)	2	B848	Heater radiator	1
B803C	Clip-air hose to body	2	B848X/M	Heater radiator-exchange	1
B804	Hose-air 25" (63.5 cm)	1	B849	Heater motor	1
B804A	Hose-air 14" (35.5 cm)	1	B850	Clip for heater body	4
B804B	Adapter demist hoses.	2	B852	Pipe return-water	1
B804D	Felt seal-demist vent	2	B852A	Clip for water pipe	2
B804E	Connector-demist tube	2	B853	Clip-air hose to heater	1
B821	Heater control panel	1	B854	Clamp-cable end	4
B821A	Air cable (no knob)	1	B855	Foam packing-heater	1
B821AA	Knob-heater cables	2	B948	Rubber seal-heater mount	1
B821B	Demist cable (no knob)	1	C003	Chrome demist vent (on scuttle)	2
B821C	Cable assembly-water valve	1	F006	Screw for B803C	3
B821G	Knob- 'B' for blower switch	1	F041CP	Screw - 2BA x ¾" chrome Pozi	4
B821K	Bolt and spacer set-control panel	1	F061	Nut - 2BA	4
B822	Lever/Switch	1	F202	Nut for above	3
B822A	Screw-lever to knob	1	H843A	Nameplate-"Caution" plate-heater	1
			H843B	Nameplate- "Smith's"-plate-heater	1

QTY

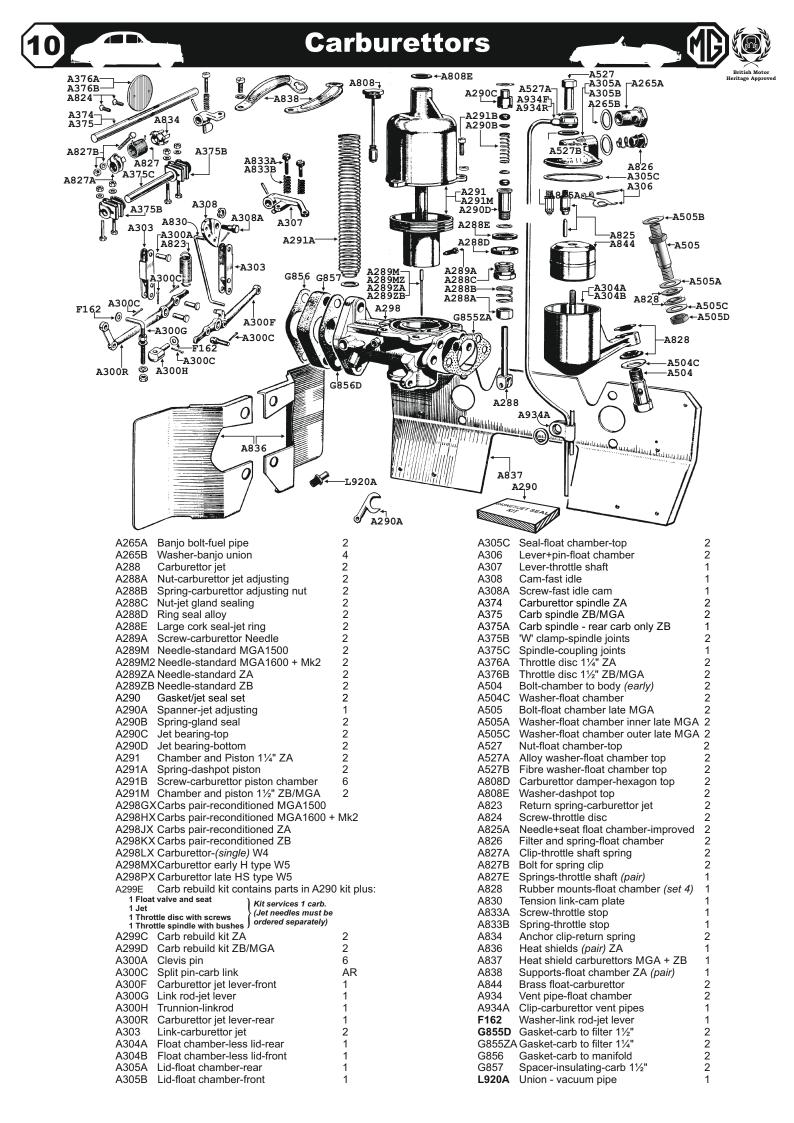
1

ZA/B, W4/44 & 15/50			
A571Z	Heater hose bend W4/44		
B020A	Seal - heater valve		
B102	Heater hose and clip set		
B102W	Clip-water hose (wire)		
B387	Water union		
B387A	Washer-Water union		
B804	Long demist hose		
B804A	Short demist hose		
B804F	Elbow-demist to heater		
B805	Air hose for blower unit		
B805A	Grommet-air hose to bulkhead		
B805B	Grommet-blower to bulkhead		
B820A	Air ctrl cable assembly RHD		
B820B	Demist cable assembly RHD		
B821F	Knob-blower control-early		
B831G	Knob-blower ctrl-late-knurled		
B821K	Knob-demist control-early		
B821L	Knob-demist ctrl-late-knurled		
B847A	Repair Kit-heater valve Z/W5		
B847B	Water valve-early type		
B847C	Water valve-late type		
B487E	Elbow-heater outlet to head		
B848X	Heater radiator-exchange		
B849	Heater motor		
B852	Water return pipe		
B853A	Clip for blower hose		
B853G	Grommet for heater hose		
G847	Gasket-water outlet		

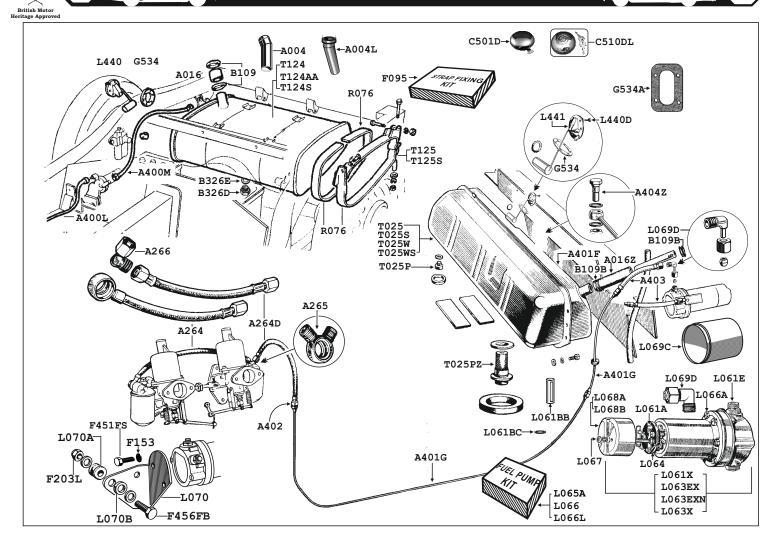


Grommet for heater body

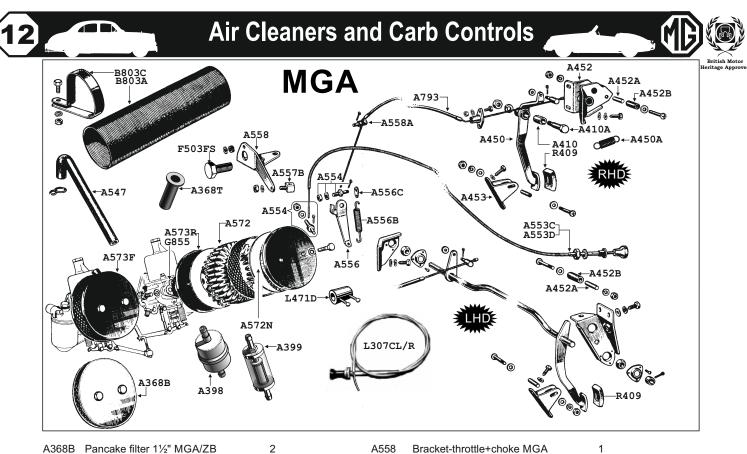
H843A Nameplate-"Caution" plate-heater H843B Nameplate- "Smith's"-plate-heater



Fuel Tanks & Pumps



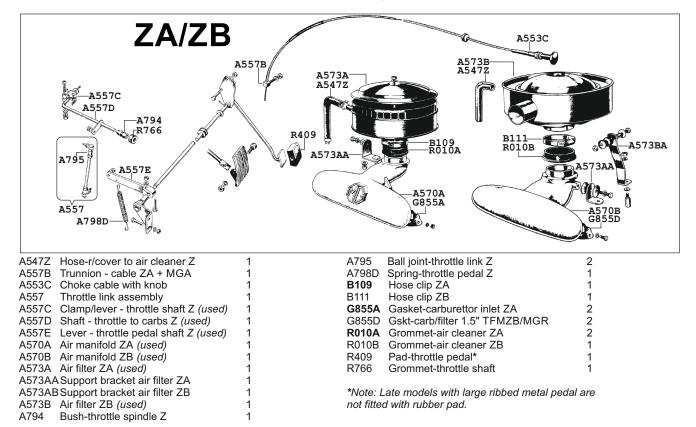
A004	Filler neck	1	L061X	Fuel pump W4/44	1
A004L	Filler neck-locking fuel cap style	1	L063EX	Fuel pump-electronic (pos) exchange	1
A016	Hose-fuel neck/tank MGA	1	L063EXN		1
A016Z	Hose-fuel neck/tank ZA/B, W4/5	1	L063X	Fuel pump-standard suits pos or neg	1
A264	Fuel hose carb-carb	1	L064	Pedestal-fuel pump	1
A264D	Fuel hose-pipe to carb	1	L065A	Repair kit-fuel pump W4/44	1
A265	Double banjo-fuel pipe	1	L066	Repair kit fuel pump MGA/Z/W5	1
A266	Right Angle union-fuel pump	2	L066A	Screw-fuel pump body	6
A400L	Fuel pipe-pump to hose MGA	1	L066L	Repair kit-long (15cm) fuel pump	1
A400M	Fuel pipe-tank to pump MGA	1	L067	Terminal Knob-fuel pump	1
A401F	Fuel pipe-tank to hose	1	L068B	End cap-fuel pump MGA/Z/W15+50	1
A401G	Fuel pipe-main ZA/B	1	L069	Bracket-fuel pump MGA	1
A401W	Pipe set (2) tank to pump W4/44	1	L069C	Cover-fuel pump (rubber)	1
A402	Union-fuel pipe joint	AR	L069D	Angle union-fuel pump	2
A403	Hose-fuel pump ZA/B	2	L069P	Pad set-fuel pump mount MGA	1
A404Z	Bolt-banjo to fuel tank ZA/B	1	L070	Bracket-fuel pump ZA/B, W5	1
B109	Hose clip-filler neck MGA	2	L070A	Grommet-fuel pump mount Z/W5	1
B109B	Hose clip-filler neck ZA/B	2	L070B	Spacer-rubber fuel pump mount Z/W5	1
B326D	Plug-sump + fuel tank	2	L440	Sender-fuel tank MGA	1
B326E	Washer-sump + oil union	AR	L440D	Screw set-tank sender	1
C510D	Fuel filler cap	1	L441	Sender-fuel tank ZA/B	1
C510DL	Fuel filler cap-locking	1	R076	Rubber-tank straps MGA	1
F095	Kit fixing-tank straps MGA	1	T025	Fuel tank ZA/B	1
F153	Spring washer 1/4"	AR	T025P	Drain plug-fuel tank ZA/B	1
F203L	Nut 1/4" UNF Self Locking	3	T025PZ	Drain plug+filter-fuel tank	1
F451FS	Set screw 1/4" UNF x 1/2"	ÂR	T025S	Fuel tank ZA/B stainless	1
F456FB	Bolt 1/4" UNF x 1 1/4"FB	3	T025W	Fuel tank W4/44+15/50	1
G534	Gasket-tank sender	1	T025WS	Fuel tank W4/44+15/50 stainless	1
G534A	Gasket-rear plate-tank sender	1	T124	Fuel tank MGA	1
L061A	Points-fuel pump (twin)	1	T124AA	Fuel tank MGA - alloy	1
L061BB	Filter-fuel pump	1	T124S	Fuel tank MGA stainless	1
L061BC	Washer-filter-fuel pump	1	T125	Straps-fuel tank MGA pair	1
L061E	Union-fuel pump inlet	1	T125S	Straps-fuel tank MGA pair stainless	1
					·



A368B	Pancake filter 11/2" MGA/ZB
A368T	Tube-breather for A368B
A398	Filter-inline fuel plastic All
A399	Filter-inline fuel glass/chrome
A410	Throttle pedal bush MGA
A450	Throttle pedal RHD MGA
A452	Bracket-throttle pedal RHD
A450A	Spring-throttle return
A452A	Distance tube-throttle stop MGA
A452B	Rubber-throttle stop MGA
A547	Hose-rocker cover MGA/AMW
A553CL	Choke cable with knob MGA LHD
A553CF	Choke cable with knob MGA RHD
A554	Cable clamp All
A556	Bracket-throttle spring MGA
A556B	Spring-throttle return MGA
A556C	Plate-throttle spring MGA
A557B	Trunnion cable ZA/MGA

A558	Bracket-throttle+choke MGA
A558A	Anchor-throttle cable MGA
A572P	Elements-air cleaner (Pr) MGA
A572N	Felts-air clnr car (se t4)TF/MGA
A573F	Air cleaner-front (+ tube)* MGA
A573R	Air cleaner-rear MGA *
A793	Throttle cable MGA
B803A	Air hose-heat/carb 18"X4" MGA**
B803C	Clip-air hose to body MGA**
F503FS	Set screw 5/16" UNF x 3/4"
G855D	Gasket-air cleaner TFMZB/MGR
L307CL	Starter cable with knob LHD
L307CR	Starter cable with knob RHD
L471D	Coupling-starter cable TDF/Y/M
R409	Pad for throttle pedal M/ZA/W

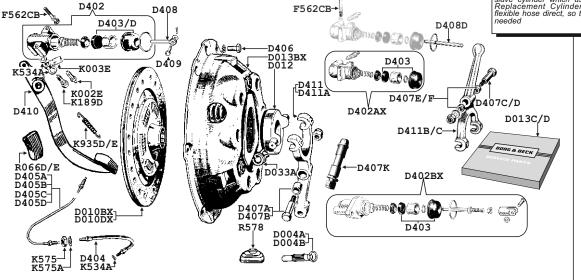
* = Complete with elements & felt pads
** = 2 per car - 1 for heater, 1 for carbs



Clutch



Note: Early MGA 1500s were fitted with a clutch slave cylinder which used a banjo & bolt. Replacement Cylinders now accept the flexible hose direct, so these unions are not needed



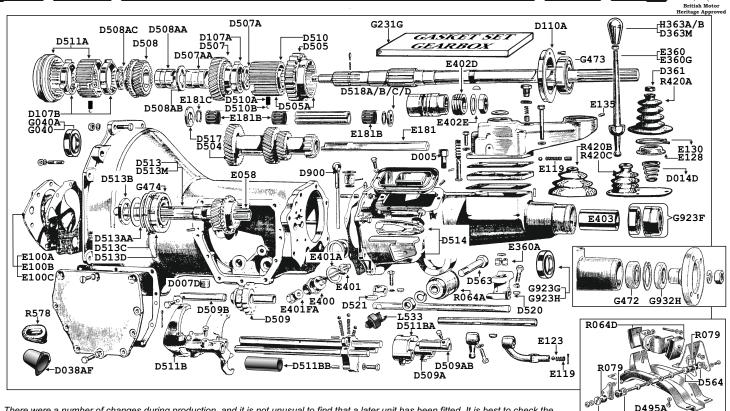
CLUTCH

D004A	Clutch tool 10 spline
D004B	Clutch tool 23 spline 1600 Mk II
D012	Clutch release bearing
D010BX	Clutch plate MGA 1500/1600 & 15/50 exchange
D010DX	Clutch plate 23 spline 1600 Mk II exchange
	Clutch cover exchange
	3 piece clutch kit
	3 piece clutch kit MGA 1600 Mk 2
	Circlip-clutch fork each
D402	Slave cylinder-clutch MGA
	Clutch slave cylinder ZA/B & 15/50 exchange
	Clutch slave cylinder W4/44 exchange
	Slave cylinder-clutch-manumatic -repair service
D403	Repair kit slave cylinder ZA/B & 15/50
D403D	Repair kit slave cylinder MGA
D404	Flexible hose-slave cylinder
D405A	
D405B	
D405C	Clutch pipe LHD ZA/B & 15/50
D405D	Clutch pipe RHD ZA/B & 15/50
D406	Bolt-clutch to flywheel (6 needed)
D407A	Bolt and nut-clutch pivot MGA
D407B	Bush-clutch pivot MGA
D407C	Bolt-clutch fork pivot early ZA 3/8"

- D407D Bolt-clutch fork pivot late ZA/B 1/2" Bushes-pr clutch fork pivot early ZA 3/8" D407E
- D407F Bushes-pr clutch fork pivot late ZA/B 1/2"
- D407K Pivot & bush set-clutch set 1/2" Z & 15/50
- D408
- Pushrod-slave cylinder MGA Pushrod-slave cylinder ZA/B & 15/50 D408D
- D409 Clevis pin-clutch pushrod
- D410 Clutch pedal MGA RHD
- D410L Clutch pedal MGA LHD D411
- Lever-clutch release MGA 1500
- Lever-clutch release MGA 1600 & Mk2 D411A
- D411B Lever-clutch release ZA/B & 15/50
- F562CB Bolt 3/8" UNC x 1 7/8"-slave cylinder
- G040B Oil seal - clutch housing W4/44 K002E
- Bleed nipple K003E
- Banjo-slave cylinder
- K189D Bolt-banjo
- K534A Copper washer-brake/unions medium
- K575 Nut-brake hose
- K575A Shakeproof washer
- Spring-brake/clutch pedal MGA K935D
- Spring-brake/clutch pedal ZA/B & 15/50 K935E
- R066D Pedal pad-MGA
- R066E Pedal pad-ZA/B 4/44 & 15/50



Gearbox



There were a number of changes during production, and it is not unusual to find that a later unit has been fitted. It is best to check the following points for identification.

1) Front oil seal. Some very early cars before engine 7981 used an oil return scroll instead of an oil seal. 2) Front casing

[a] Some cars up to engine no.15GDI0I (MGA) used UNF threads, changing at gearbox no.A916 to UNC threads which were less easily damaged.

[b] Starter motor was moved at engine I5GDI0I (MGA) to a higher position, with a cut-out in the RH foot ramp.

[c] MGA 1600 Mk II models used a ribbed casing and thicker bosses on engine mount flange.

3) Oil seal rear*

[a] Gearboxes before number Al0I used oil seal part no.G923F with felt and lip seal inside a metal case-see illus.

[b] From gearbox A102 a seal was fitted inside the gearbox alloy housing, part no. G923G see illus. However, the size of this housing was enlarged at engine I5GDI0I (MGA) to accommodate a flange instead of the previous splined propshaft drive. The seal was therefore changed again to a larger internal version part no. G923H see illus.

D005	Breather	plug
------	----------	------

- D007D Drain plug
- D014D Spring-gear lever base

- D038AF Cover cap starter motor
- Gearbox repair service MGA D106D
- Gearbox repair service ZA/B & W15/50 D106F Let us quote for overhauling your gearbox. Our engineer has many years experience & can often minimise the cost by carrying out just the repairs needed to your unit Syncro ring-2nd gear D107A
- Syncro ring 3rd & 4th gear D107B D110A
- Housing main shaft bearing Chrome ring-gear lever gaiter
- D361
- D363M Knob-gear lever
- D495A Steady link-ZA/B W4/5
- Lavgear cluster D504
- D505 First speed gear
- First speed gear with hub D505A D507
- Second speed gear D507A Thrust washer-2nd gear MGA,Z & W15/50
- D507AA Bush second gear
- D507B Ring -interlocking 2nd & 3rd gear MGA,Z & W15/50
- D508 Third speed gear
- D508AA Bush 3rd gear
- D508AB Ring interlock 2nd & 3rd bush
- D509 Reverse gear
- D509A Selector reverse gear D509AB Selector 1st & 2nd gear
- D509B Shaft - reverse gear
- D510 Sliding hub-lst and 2nd gear
- D511A Sliding hub and dog 3rd & 4th gear
- Fork 3rd & 4th gear D511B
- D511BA Selector 3rd & 4th gear

D511BB Distance tube fork 3rd & 4th gear D513 First motion shaft except 1600 Lock washer - 1st motion shaft D513AA D513B Nut - 1st motion shaft D513C Shim - 1st motion shaft 0.002 Shim - 1st motion shaft 0.004 D513D First motion shaft Mk II D514 Interlock arm D517 Thrust-laygear front D518A Thrust-laygear rear 0.155 D518B Thrust-laygear rear 0.157 Thrust-laygear rear 0.160 Thrust-laygear rear 0.163 D518D D520 Gear lever selector - rear Z & W15/50 D563 Bolt/nut-gearbox mount Cup washer ZA/B & W15/50 Laygear conversion As original laygears are not readily available this kit contains a later laygear and layshaft assembly, which will mesh perfectly with standard MGA or Magnette gears. However, owing to the slightly larger diameter of the layshaft, it is necessary to ream the layshaft holes in the gearbox casing to suit the new shaft. D801 Close ratio gear set complete Gearbox casing needs reaming to accept larger Layshaft-see details under D800 above. D900 Dipstick-gearbox oil E058 Roller set-input shaft (18) E100A Front cover-non oil seal type ZA/W5 E100B Front cover-oil seal type MGA E100C Front cover-oil seal type ZA/B/W5 E119 Spring-operating shaft MGA Ball-operating lever MGA E123 Cover-gear lever-lower

D564

- D513M

- D518C

- D564
- D800

- E128
- E130 Circlip-gear lever (lower)



MGA, Magnette ZA/ZB & Wolseley 15/50 5 Speed Conversion Kit

We can supply a 5-speed conversion kit for the MGA ZA and ZB Magnette and the Wolseley 15/50.

This modification completely transforms the performance especially at cruising speeds when the fifth gear allows a reduction of around 1200 rpm giving a greater economy and far less stress on both the car and driver! The kit uses an all synchromesh Ford Type 9 Sierra gearbox which is faster and smoother than the original.

E250 Ford Type 9 gearbox

E250H MGA Conversion Kit E250J ZA/B, Wolseley 15/50 Conversion Kit

The Kit Comprises:

- 1 Cast aluminium Bell Housing
- 2 Clutch release lever pivot and bolt
- 3 Gasket, Bell Housing to gearbox
- 4 Extended Spigot bush
- 5 Rear rubber gearbox mounting
- 6 Cross member spacers (2)
- 7 Gear lever assembly

For the Magnette & Wolseley the clutch slave cylinder is mounted under the bell housing and the hydraulics moved. The MGA clutch lever is used (we can supply).

All types of 'B' Series engine can be accommodated. We need to know exact engine specification to supply correct kit. The vehicle speedometer will need re-calibrating. Instructions on how to get this work carried out are supplied with the kit. Please request a form which must be completed to ensure that you are supplied with exactly the right kit for your vehicle.



G473

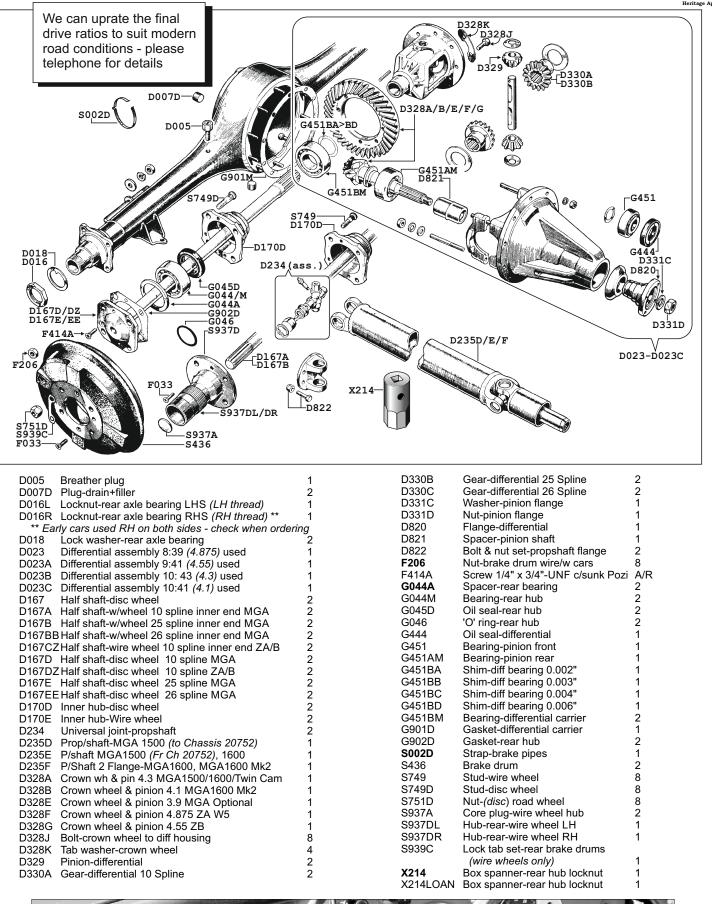
E135	Pin-gear lever to housing (2)
L133	Fill-year lever to housing (2)

- E181 Layshaft
- E181B Roller cage-layshaft (3 needed)
- E181C Circlip-needle roller (4 needed)
- E360 Gear lever MGA
- E360A Bush-gear lever-replacement
- E360C Gear lever ZA/B & 15/50 E400 Housing-speedo drive
- E400 Housing-speedo drive E401 Shaft & gear-speedo drive MGA/Z/W5
- E401A Washer speedo pinion
- E401FA Seal-speedo pinion
- E402D Gear speedo drive
- E402E Lockwasher speedo drive
- E403 Bush-sliding spline main shaft
- **G040** Oil seal-lst motion shaft
- G040A Oil seal-Ist motion shaft-early (modified) ZA/B & 15/50 G231G Gasket set for gearbox
- G472 Bearing- MGA flanged mainshaft

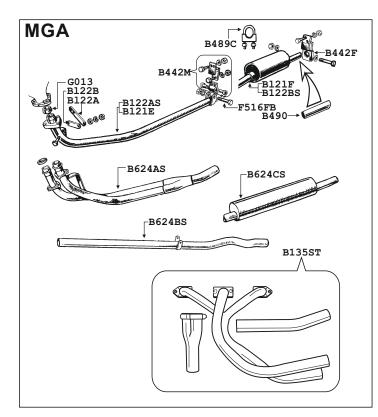
G474 Bearing-Ist motion shaft G923F Seal-cap type gearbox rear* Seal-gearbox rear 49MM OD *• G923G G923H Seal-gearbox rear 63MM OD-flanged mainshaft - 1600 & Mk2• H363A Knob-gear lever-wood "MG" motif Knob-gear lever-leather "MG" motif H363B L533 Switch-reverse lamp Z/W5 R064A Mount-gearbox MGA R064D Mounts-gearbox ZA/B & W4/5 Bush-steady link ZA/B & W4/W15 R079 R420A Gear lever gaiter MGA Gear lever gaiter round ZA/B & W5 R420B R420C Gear lever gaiter oval ZA/B & W5 R578 Cover-clutch lever MGA** Fits inside casing • See note 3 for different types ** There is no rubber cover on ZA/B & W5

Bearing-gearbox mainshaft

Rear Axle & Propshaft







EXHAUS	ST - MGA
B121E	Front pipe-mild steel
B121F	Silencer-mild steel
B122	Complete exhaust-stainless
B122A	Support strap-upper
B122AS	Front pipe-stainless steel
B122B	Support strap-lower
B122BS	Silencer-stainless steel
B135ST	Tubular EX manifold MGA S/S
B135D	Silencer - Special sports MGA S/S
B442F	Exhaust mount rear
B442M	Exhaust mount (intermediate) complete
B489C	Exhaust clamp 1 7/8" front
B490	Chrome tail pipe trim 1 5/8"
B624AS	Front pipe-stainless steel Twin Cam
B624BS	Link pipe-stainless steel Twin Cam
B624CS	Silencer-stainless steel Twin Cam
G013D	Gasket-exhaust flange
X364	Exhaust paint-black(aerosol)

EXHAUST - ZA/B

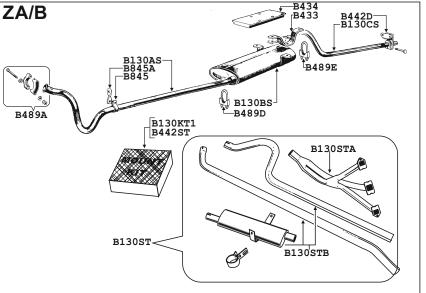
- Complete exhaust-stainless B130
- B130AS Front pipe-stainless
- B130BS Silencer-stainless
- B130CS Tailpipe-stainless
- B130KT1 Mount Kit-standard sys-stainless
- B130ST Complete exhaust with tubular
- manifold-uprated-suitable for all engines up to 1800cc B130STA Manifold-tubular 'Free-Flow'

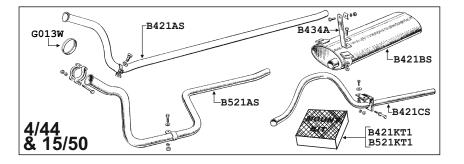
-	1000		mannora	cabalai	1100110
R	130S	TR	Silencer-	tailnine	-tubular

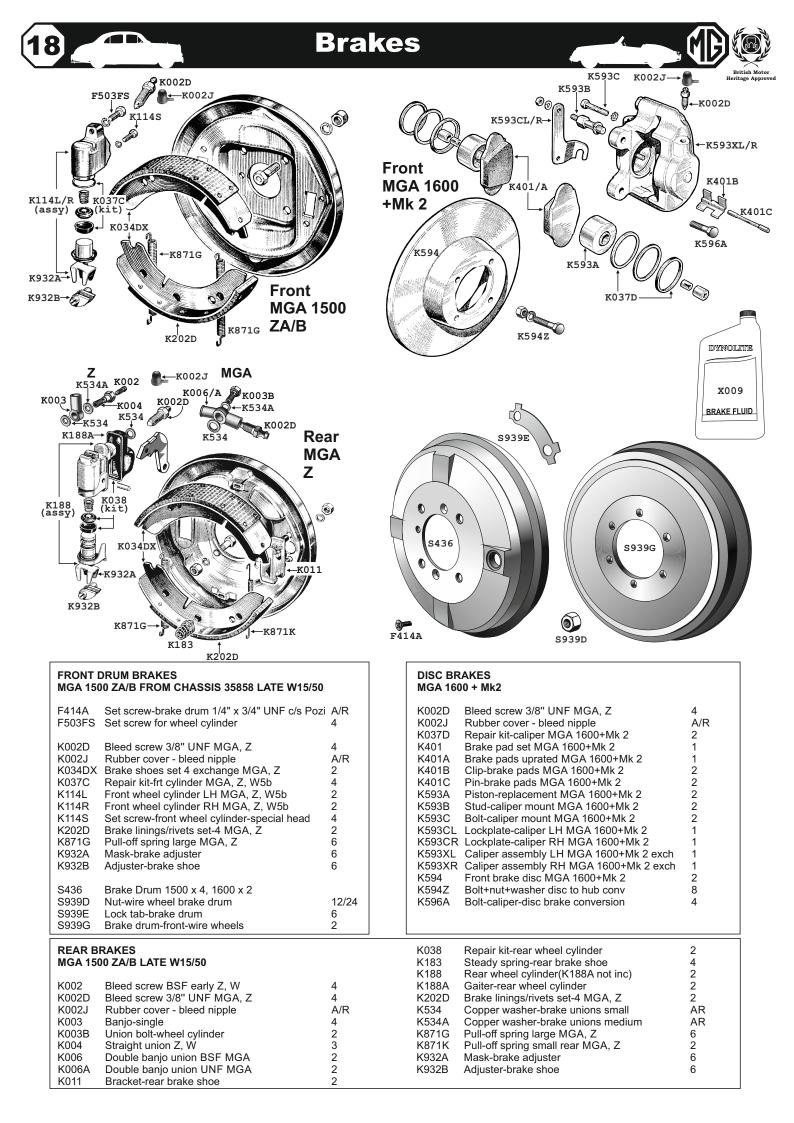
DIGGOIL	onenter tampipe tabalar
B433	Mount straps-silencer (pair)

- B434 Heat shield-silencer B442D Exhaust mount rear
- B442B Bolt & nut exhaust mount B442ST Mount kit-for B130ST
- B489AS Exhaust clamp-front pipe
- B489DS
- Exhaust clamp 1 5/8"front Exhaust clamp 1 1/2" rear B489ES
- B845 Support clamp-front pipe
- B845A Bracket-front pipe

EXHAUS	T - WOLSELEY 4/44 & 15/50
B421AS	Front pipe-stainless 4/44
B421BS	Silencer-stainless 4/44 & 15/50
B421CS	Tailpipe-stainless 4/44 & 15/50
B421KT1	Mount Kit-stainless 4/44
B434A	Straps - silencer to floor (pair)
B489A	Exhaust clamp-front pipe 15/50
B489DS	Exhaust clamp 1 5/8"front
B489FS	Exhaust clamp 1 3/8" rear
B521AS	Front pipe-stainless 15/50
B521KT1	Mount Kit-stainless 15/50
B845	Support clamp-front pipe
B845A	Bracket-front pipe
G013W	Gasket-front pipe 4/44

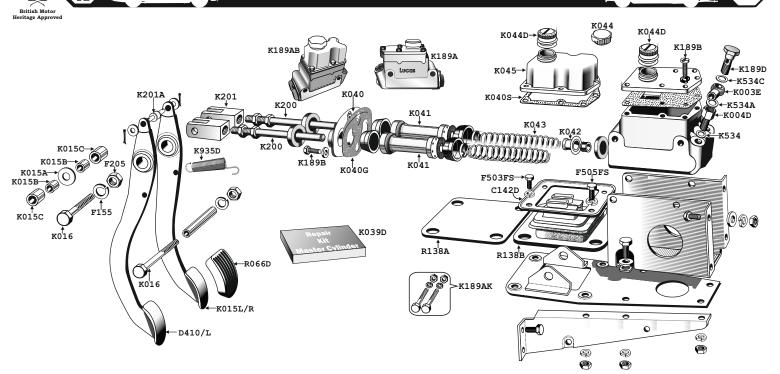






Brakes MGA

1



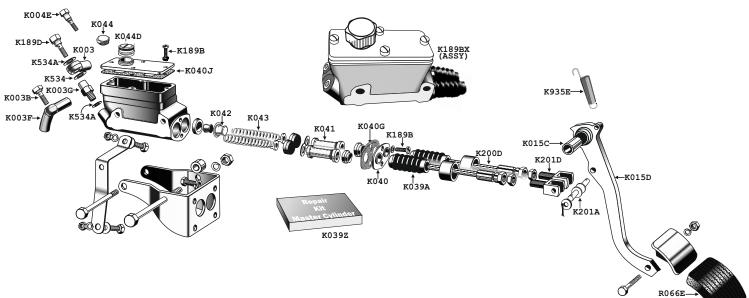
C142D Plate-pedal draught excluder	1	K042 Non return valve-master cylinder K043 Spring-master cylinder	2
D410 Clutch pedal RHD	1	K044 Plastic cap-master cylinder	1
D410L Clutch pedal LHD	1	K044D Metal cap-master cylinder-original style	1
·		K045 Top-master cylinder 1600+Mk 2	1
F155 Spring washer 3/8"	AR	K189A Master cylinder 1500	1
F205 Full nut 3/8"	AR	K189AB Master cylinder assembly 1600+Mk 2	1
F503FS Set Screw 5/16" UNF x 3/4"	AR	K189AK Fixing Kit-master cylinder	1
F505FS Set screw 5/16" UNF x 1"	AR	K189B Screw-m/cylinder top & end plate	9
		K189D Banjo bolt-master cylinder	1
K003E Banjo-M/cylinder clutch	1	K200 Pushrod-master cylinder	2
K004D Adaptor-master cylinder clutch	1	K201 Fork-master cylinder pushrod	2
K015A Distance washer-brake pedal	1	K201A Clevis pin-master cylinder	2
K015B Spacer-pedal shaft	2	K534 Copper washer-brake unions small	AR
K015C Bush-pedal shaft	2	K534A Copper washer-brake unions medium	AR
K015L Brake pedal LHD	1	K534C Copper washer-brake unions large	AR
K015R Brake pedal RHD	1	K935D Return spring-pedals	2
K016 Bolt-pedal pivot	1	K951 Brake servo kit	1
K039D Repair kit-master cylinder	1		
K040 End plate-master cylinder	1	R066D Pedal pad-brake/clutch	2
K040G Gasket-master cylinder end plate	1	R138A Pad-pedal box-not twin cam	1
K040S Gasket-master cylinder top-not twin cam	1	R138B Draft excluder-pedals-not twin cam	1
K041 Piston-master cylinder	2		



Brake servo kit suitable for all models

Brakes Z & W





		ZA	ZB	W4	W5	ZA ZB W4 W5
K003	Banjo - single	4	4	4	4	K043 Spring - master cylinder 2 2 2 2 2
K003B	Union bolt	2	2	2	2	K044 Plastic cap - master cylinder 1 1 1 1
K003F	Banjo - right angle	1*	1*	1	1*	K044D Metal cap - master cylinder - original style 1 1 1 1
K003G	Adaptor - clutch pipe - M/cylinder	1	1	1	1	K189B Screw - m/cylinder top & end plate 9 9 9 9
K004	Straight brake union	3	3	3	3	K189BX Master cylinder exchange 1 1 1 1
K004E	Adapter - brake master cylinder union	1	1	1	1	K189D Banjo bolt - master cylinder 1 1 1 1
K015C	Bush - pedal shaft	2	2	2	2	K200D Pushrod - master cylinder 2 2 2 2 2
K015D	Brake pedal RHD	1	1	1	1	K201A Clevis pin - master cylinder 2 2 2 2 2
K039A	Gaiter - master cylinder	2	2	2	2	K201D Fork - master cylinder pushrod 2 2 2 2 2
K039Z	Repair kit - master cylinder	1	1	1	1	K534 Copper washer - brake unions small AR
K040	End plate - master cylinder	1	1	1	1	K534A Copper washer - brake unions medium AR
K040G	Gasket - master cylinder end plate	1	1	1	1	K935E Spring - brake or clutch pedal 2 2 2 2
K040J	Gasket - master cylinder top	1	1	1	1	K951 Brake servo kit 1 1 1 1
K041	Piston - master cylinder	2	2	2	2	
K042	Non return valve - master cylinder	1	1	1	1	R066E Pedal pad-brake/clutch 2 2 2 2 2
		*	LH d	only		

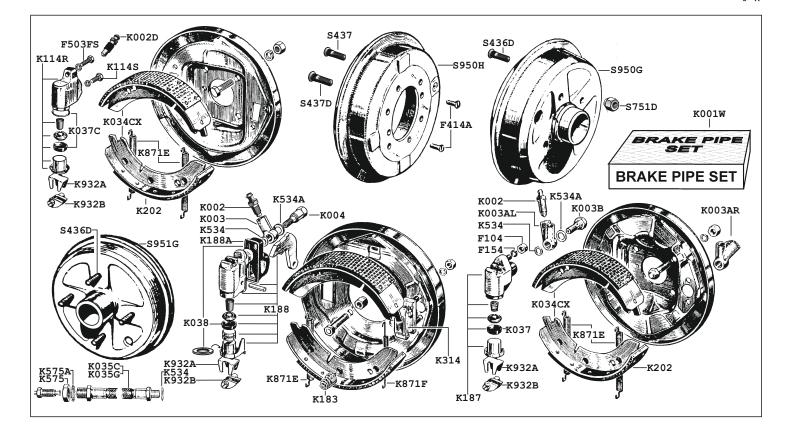


Brake servo kit suitable for all models



Front disc brake kits available for most models with disc or wire wheels, (MGA kit shown).

Brakes Wolseley 4/44 & 15/50

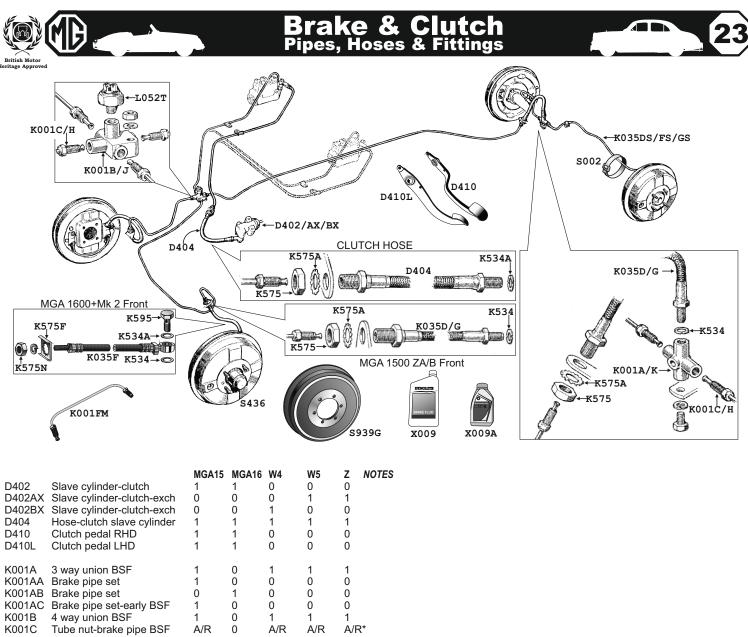


BRAKING SYSTEM WOLSELEY 4/44 & 15/50

(See pages 19 & 20 for master cylinder etc) On the 15/50 after car 35857 alloy front wheel cylinders were changed to cast iron, these will not fit early cars. This took place with a change of rear axle from the Nuffield type to BMC"B" series, which utilised separate brake drums and hubs instead of one piece units. W5a (early), and W5b (late) are used to signify types in the listing.

F104Nut-early front wheel cylinderF154Spring washer-early f/w cylinderF414AScrew-late brake drums to hub W5F503FSSet Screw 5/16" UNF x 3/4"K001WBrake pipe set W4, W5K002Bleed screw-rear & early frontK002DBleed screw-late front (UNF)K003Banjo connector-rear w/cylinderK003ALBanjo 2-way LH front+RH rear**K003ARBunio 12-way RH front+LH rear**K004Straight union-rear W/cylinderK035CHose, front or rear W4, W5aK035GHose, front or rear W5bK037Repair cup front W/cylinder W4/W5aK038Repair kit front W/cylinder W4/Sa+bK1141F/wheel cylinder LH W5b	4 4 8 4 1 4/2 2 2 2 2 2 2 4 4 2 2 3 3 3 4 4 4 2 2	K871E K871F K932A K932B K950W S436D S437 S437D S751D	Linings & rivets-set 4 Abutment bracket-rear brake shoes Copper washer-unions/hoses-small Copper washer-unions-medium Nut-brake hose Shakeproof washer-brake hose Pull-off spring, large Pull-off spring, small Mask-brake adjuster Adjuster-brake shoe Disc brake conversion Wheel stud 4/44 + early 15/50 Wheel stud-late 15/50 front Wheel stud-late 15/50 rear Road wheel nut W4/5	4 4 2 2 2 2 9 6 3 3 6 2 6 6 1 16 8 8 10
K114L F/wheel cylinder LH W5b K114R F/wheel cylinder RH W5b	2 2 2	S950G S950H	Front brake drum/hub unit <i>(early)</i> Brake drum-late 15/50 front/rear	16 2 4
K114S Set screw - front wheel cylinder	4	S951G	Rear brake drum/hub unit (early)	2





KUUTAC	Brake pipe set-early BSF	1	0	0	0	0	
K001B	4 way union BSF	1	0	1	1	1	
K001C	Tube nut-brake pipe BSF	A/R	0	A/R	A/R	A/R*	
K001FM		2	0	0	0	0	
K001H	Tube nut-brake pipe UNF	A/R	A/R	0	0	0 *	
K001J	4 way union UNF	1	1	0	0	0	
K001K	3 way brake union (rear axle)	1	1	0	0	0	
K035C	Brake hose-front or rear	0	0	3	3	0 W5 to car 35858 (cars with alloy wheel cylinders)	
K035D	Brake hose-front & rear	3	0	0	0	0	
K035D	Brake hose-rear	0	1	0	0	0	
K035DS	Brake hose-set 3-stainless	1	0	0	0	0	
K035F	Brake hose-front	0	2	0	0	0	
K035FS	Brake hose-set 3-stainless	0	1	0	0	0	
K035G	Brake hose - front & rear	0	0	0	3	3 W5 from car 35858 (with cast iron front wheel cylinders)	
K035GS	Brake hose-set 3-stainless	0	0	0	0	1	
K534	Copper wash-br unions 3/8"	A/R	A/R	A/R	A/R	A/R	
K534A	Copper wash-br unions 7/16"	A/R	A/R	A/R	A/R	A/R	
K575	Nut-brake hose	3	3	3	3	3	
K575A	Shake-proof washer	3	3	3	3	3	
K575F	Lockplate-brake hose	0	2	0	0	0	
K575N	Nut-brake hose	0	2	0	0	0	
K595	Union bolt-caliper	0	2	0	0	0	
	·						
L052T	Switch-stop light	1	1	1	1	1	
S002	Strap-wiring axle	1	1	1	1	1	
S436	Brake drum	4	2	0	0	4	
S939G	Brake drum-fr-wire wheels	2	0	0	0	2	
X009	Silicone Brake - DOT 5 1litre	1	1	1	1	1	
X009A	Brake fluid - DOT 4 500ml	1	1	1	1	1	

A/R = As required

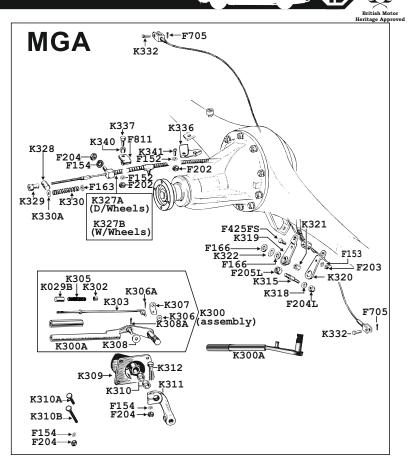
* Threads on brake pipes and unions

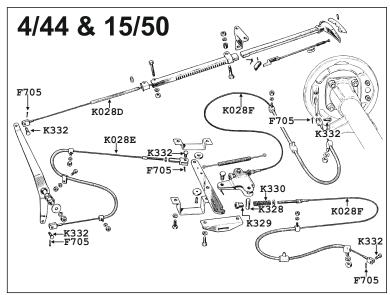
Wolseley and Magnette ZA/B models used BSF threads for all brake unions and pipe work and this was carried over into early MGA 1500 models until car 27990 (disc wheels) and 28541 (wire wheels) when UNF threads were standardised

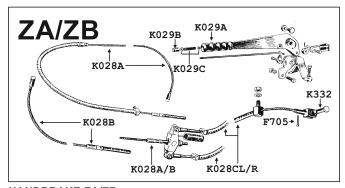
Handbrakes

HANDBRAKE-MGA

HANDE	RAKE-MGA	
F152	Spring washer-3/16"	AR
F153	Spring washer-1/4"	AR
F154	Spring washer-5/16"	AR
F163	Plain washer-1/4"	AR
F166	Plain washer-7/16"	AR
F202	Nut-3/16" UNF	AR
F202	Nut-1/4" UNF	AR
F203	Nut-5/16" UNF	AR
F204	Nut-5/16" UNF-self locking	AR
F204L F205L		
	Nut-3/8" UNF-self locking	AR
	Set screw-1/4" UNF X 5/8"	AR
F705	Split pin-cable to wheel cylinder	2
F811	Clip-cable to battery tray	1
K029B	Knob for handbrake lever	1
K300	Handbrake lever assembly	1
K300A	Handbrake lever only	1
K302	Bush-handbrake lever	1
K303	Pawl rod for handbrake lever	1
K305	Spring for pawl rod	1
K306	Washer for pawl rod	1
K306A	Split pin for pawl rod	1
K307	Pawl for handbrake	1
K308	Washer for handbrake lever	1
K308A	Split pin for handbrake lever	1
K309	Fulcrum and rachet assembly	1
K310	Bush for handbrake fulcrum	1
K310A	Short screw handbrake to body	5
K310B	Short screw handbrake to body	3
K311	Lever fulcrum to cable	1
K312	Bolt for fulcrum lever	1
K315	Pivot pin for cable compensator	1
K318	Plain washer for pivot pin	1
K319	Inner lever for compensator	1
K320	Outer lever for compensator	1
K321	Bush for compensator lever	1
K322	Anti rattle washer for compensator	1
K327A	Handbrake cable-disc wheels	1
K327B	Handbrake cable-wire wheels+T/Cam	1
K328	Trunnion for handbrake cable	1
K329	Adjuster nut for front of cable	1
K320	Spring for front of cable	1
K330A	Large washer for spring cable	1
K332	Clevis pin cable to wheel cylinder	2
K332A	Split pin for cable clevis	2 1
K336	Clip-cable 3-way to axle	
K337	Screw-cable clip	1
K340	Spacer-cable clip	1
K341	Screw 3-way piece	1







2 1

1 1 2

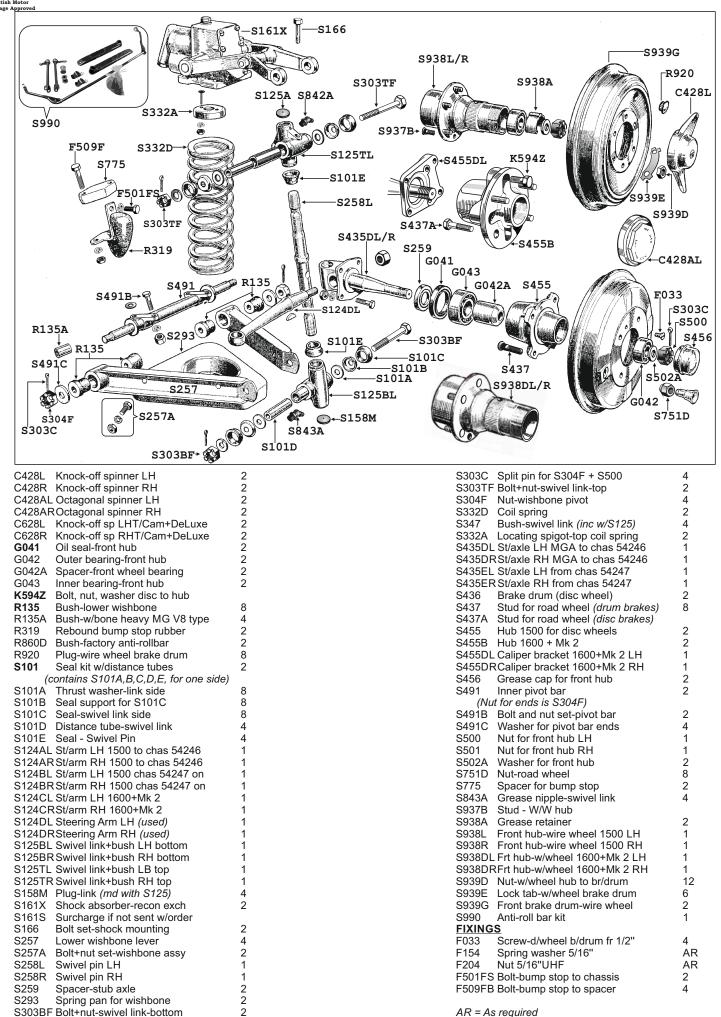
HANDBRAKE-ZA/ZB

F705	Split pin-cable clevis
K028A	Front cable ZA to car no.1150
K028B	Front cable ZA/B from car no.1151
K028CF	RHandbrake cable-rear (long) RH
K028CL	Handbrake cable-rear (short) LH
K029A	Grip handle for handbrake
K029B	Chrome knob for handbrake lever
K029C	Spring and washer set-handbrake
K332	Clevis pin-handbrake cable
	•

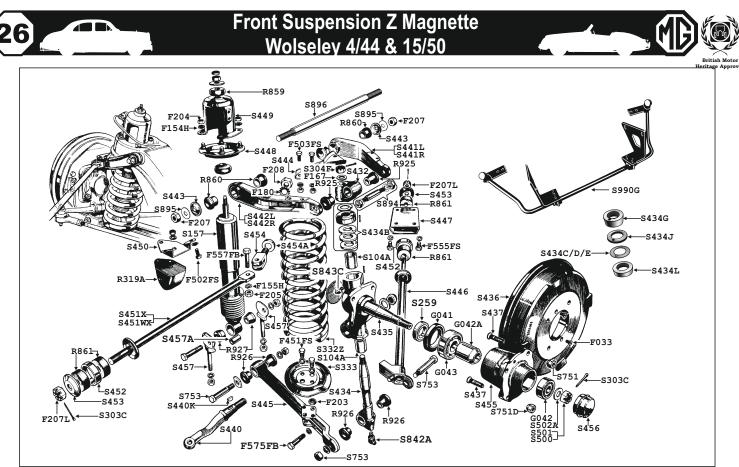
HANDBRAKE-4/44 & 15/50

F705	Split pin-cable clevis	5
K028D	Cable-handle to relay lever	1
K028E	Cable-relay lever to rear lever	1
K028F	Cable-rear to wheel cylinder	2
K328	Trunnion-cable adjuster	2
K329	Adjuster nut-rear cables	2
K330	Spring-cable adjuster	2
K332	Clevis pin-handbrake cable	5

Front Suspension MGA



AR = As required



F033	Screw-countersunk-brake drum to hub	4	S434B	Cap, shims, thrust kit for K/pin (per side)	2
F153	Washer-spring	12	S434C	Shim-king pin 0.005" W4/5 ZA/B	A/R
F154H	Washer-spring- heavy duty	A/R	S434D	Shim-king pin 0.010" W4/5 ZA/B	A/R
F155	Washer-spring	2	S434E	Shim-king pin 0.020" W4/5 ZA/B	A/R
F155H	Washer-spring-heavy duty	8	S434G	Cap-king pin top W4/5 ZA/B	2
F156H	Washer-spring-heavy duty	2	S434J	Thrust washer-king pin steel W4/5 ZA/B	2
F167	Washer-kingpin top	2	S434L	Thrust washer-king pin bronze W4/5 ZA/B	2
F168	Washer-plain	1		Stub axle/k/p assembly LH W4/5 EX	2
F179	Washer-shake proof	2		RStub axle/k/p assembly RH W4/5 EX	2
F180	Starwasher	2	S435XL	Stub axle/k/p assembly LH ZA/B EX	2
F203	Nut 1/4" UNF	-	S435XR	Stub axle/k/p assembly RH ZA/B EX	2
F204	Nut-screw	8	S436	Brake drum ZA/B	2
F204	Nut-bump rubber to bracket	2	S437	Wheel stud	8
F205	Nut-bolt	2	S440K	Key-steering arm	1
F207	Nut-pivot pin to cross member	4	S440L	Steering arm-LH	1
F207L	Nut-kingpin top	2	S440R	Steering arm- RH	1
F207L	Nut-tie bar	4	S441L	Lever-suspension-upper-rear LH	1
F208	Nut-fork end	2	S441R	Lever-suspension-upper-rear RH	1
F209L	Nut-steering arm	1	S442L	Lever-suspension-upper-front LH	1
F451FS	Screw-seat to lower arm-1/4" UNF	4	S442R	Lever-suspension-upper-front RH	1
F502FS	Screw-bracket to frame	6	S443	Washer-top inner bush	4
F503FS	Screw-plate to link	8	S444	Plate-wishbone link bridge	2
F555FS	Screw-bracket to frame	8	S445	Arm-lower-suspension	2
F562FB	Bolt-tie rod to fork end	2	S446X	Tie bar-lower link to body bracket EX	2
F575FB	Bolt-tie-bar to lower arm-rear	2	S447	Bracket-tie bar to body ZA/B	2
G041	Oil seal front hub	2	S447W	Bracket-tie bar to body W4/5	2
G041	Bearing outer-front hub	2	S448	Base assembly-shock turret	2 2 2 2 2 2 2 2 2 2 2 2 2 2 4
G042A	Distance piece-bearings	2	S449	Turret-shock absorber cover	2
G042A	Bearing inner-front hub	2	S450	Bracket-bump rubber	2
R319A	Bump stop rubber	2	S451WX		2
R859	Bush-shock absorber-upper-rubber	4	S451WX	Tie rod-upper link to frame ZA/B EX	2
R859P	Bush-shock absorber-upper-poly	4	S451X	Cover band-tie rod bush	2
R860	Bush-inner top wishbone-rubber	8	S453	Washer-tie rod bush	
R860P	Bush-inner top wishbone-poly	8	S453 S454	Fork-tie rod to end	4 2 2 2
R861	Bush-tie rod-rubber	o 4	S454A	Distance piece-tie rod	2
R861P	Bush-tie rod-rubber	4	S455	Hub-front ZA/B	2
R925	Bush-top link-king pin-rubber	4	S455	Retainer-grease	2
R925P		4	S450 S457	Eyebolt assembly-lower arm	2
R925F	Bush-top link-king pin-poly Bush-bottom lever, inner/outer-rubber	4 8	S457A		Z
R926P	Bush-bottom lever, inner/outer-poly	8	S500	Distance bush (when 3/8" bush fitted)	1
R920F	Shock bush-shck absorber-lwr-rubber	2	S500	Nut-stub axle LH (LH thread)	1
R927 R927P		2	S502A	Nut-stub axle RH <i>(RH thread)</i> Washer-nut	2
S104A	Shock bush-shock absrbr-lower-poly	2 4	S751D	Nut-wheel stud	2 8
S104A S157	Bush-kingpin	4	S751D S753		o 4
S259	Shock absrbr with bushes (not finned)	2	S842A	Bolt/nut lower suspension arm	4
	Distance piece-stub axle	4		Nipple-lubricating-swivel pin	2
S303C S304F	Split pin for F207 + S500/1	4 4	S843C	Nipple-lubricating-knuckle	2 2 2
S304F S332Z	Nut - wishbone & swivel link	4 2	S894	Pin & nuts-kingpin top	2 4
S332Z S333	Spring-front suspension	2	S895 S896	Washer-top inner pivot	4 1
S333 S432	Seat assembly-spring	2		Pivot-inner suspension link Anti-roll bar kit	I
S432 S434	Trunnion-top of kingpin	2	S990G		
3434	Kingpin	2			

R461

R462

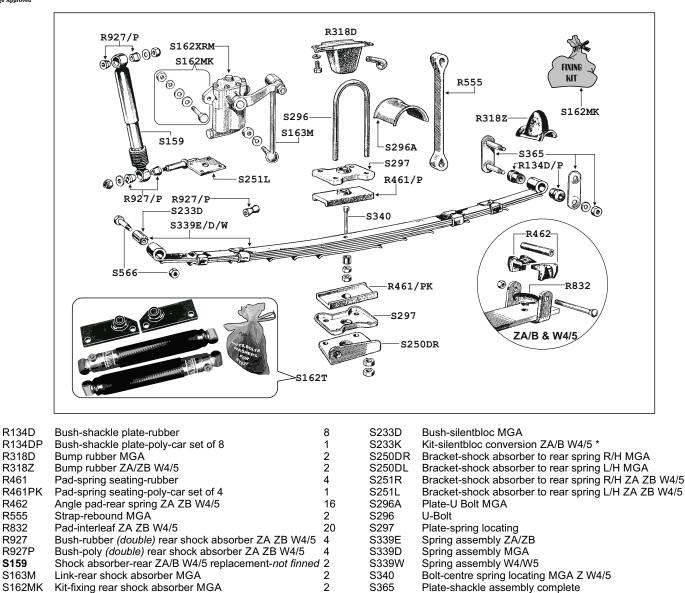
R555

R832

R927

S159

Rear Spring MGA, ZA, ZB W4/44 & 15/50



2

1

1

1

2 4

4

2

2

S162MK S162T Telescopic shock conv kit rear MGA 1 S162XLM Shock absorber-rear MGA LH exchange 1 S162XRM Shock absorber-rear MGA RH exchange 1

* Includes bushes bolts and nuts for replacement silentblocs as originals are not available.

S566

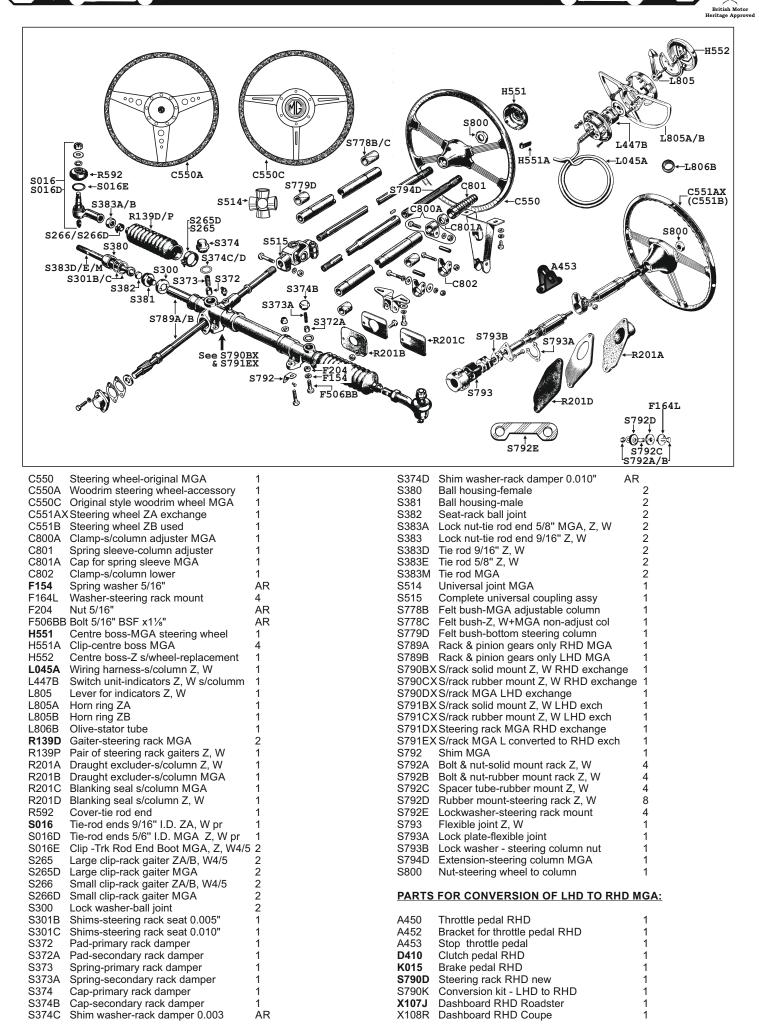
S566E

Bolt, nut & washer-spring-front end MGA

Bolt, nut & washer-spring-front end ZA/B W4/5



Steering





C428AL

C428AR

Wheels & Hubs



WIRE WHEEL CONVERSIONS

These kits contain original type splined front hubs (and wire wheel style brake drums for MGA 1500 & ZA/ZB), plus adaptors for the rear which bolt onto the brake drums. Chrome spinners and all fitting hardware is included.

- S986Z Wire wheel conversion kit (with rear adaptors MGA 1500, ZA/ZB)
- S987Z Wire wheel conversion kit (with rear adaptors MGA 1600 & Mk 2)





C428AL Wheel Nut - Octagon LH C428AR Wheel Nut - Octagon RH			S937EL Adapter - w/w bolt-on LH S937ER Adapter - w/w bolt-on RH
	. Knock-Off Spinner LH	2	S938DL Hub Front LH
C428DF	RKnock-Off Spinner RH	2	S938DRHub Front RH
D167F Conversion Half Shaft 25 Spline			S938L Hub Front LH
F206	Nut-7/16" UNF	8	S938R Hub Front RH
S749	Stud Rear	8	S939A Nut Brake Drum Front
S937A Core Plug Rear Hub		2	S939C Locktab Set Rear
S937DL Hub Rear LH			S939E Locktab Brake Drum Front
S937DRHub Rear RH			S939G Brake Drum Front

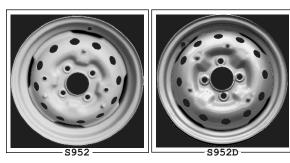








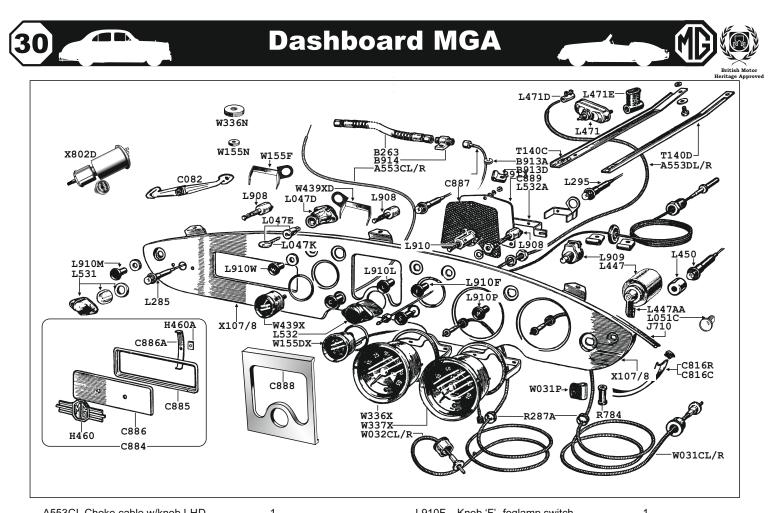
S940 —



1 1 1

ROAD WHEELS & SUNDRIES 48 spoke wheels were standard, but 60 spoke are available as a recommended option as they are stronger.

avaliable	as a recommended option as they are stronger.
C088D S940 S940A S941 S941A	Chrome Rim Embellisher MGA, ZA/B, W4/5 48 Spoke 15" Silver Painted 48 Spoke 15" Chrome Plated 60 Spoke 15" Chrome Plated 60 Spoke 15" Chrome Plated Wire wheel stainless - 72 spokes Long Spoke & Nipple Steel 48 spokes Short Spoke & Nipple Chrome 48 spokes Short Spoke & Nipple Chrome 48 spokes Road Wheel 15" Disc Used MGA 1500 & ZA/B Fastener stud-hub cap Road Wheel 15" Disc Used MGA 1600 Road Wheel 15" Disc Used MGA 1600 Road Wheel 15" Disc Used MGA 1600 Road Wheel 15" Disc Used W4/44 & 15/50 Short Spoke & Nipple Steel Long Spoke & Nipple Steel Long Spoke & Nipple Chrome Long Spoke & Nipple Chrome Spoke Cleaning Brush Copper Mallet for Spinners Spanner for Octagonal Wheel Nuts
X208B	Spanner - 2 Ear wooden type for spinners

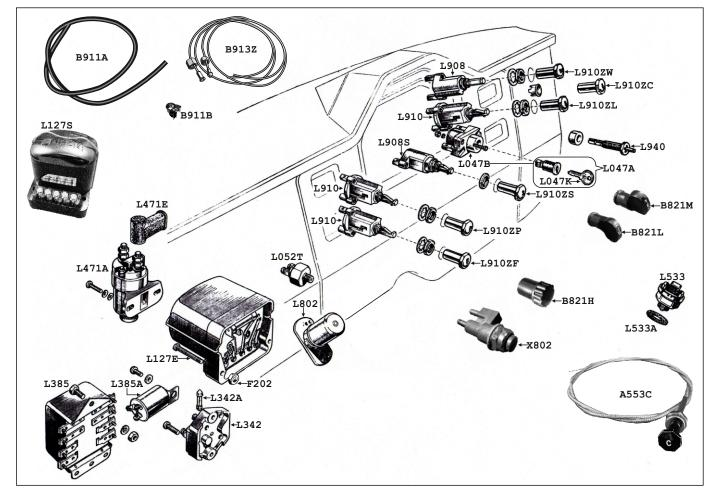


A553CL Choke cable w/knob LHD 1				
A553CRChoke cable w/knob RHD 1				
A553DL Starter cable w/knob LHD 1				
A553DRStarter cable w/knob RHD 1				
B263 Flexible oil pipe-oil gauge 1				
B913 Copper pipe+unions-oil gauge 1				
B913A Grommet-copper pipe 1				
B913D Clip-copper oil pipe 1				
B914 Brass union-oil pipe 1				
C082 MG crested grab handle-accessory 1				
C884 Radio blank assy with MG motif 1				
C885 Chrome bezel-radio & blank plate 1				
C886 Blanking plate-radio 1				
C886A Clamp bar-blanking plate 2				
C887 Speaker screen mesh grille 1				
C888 Chrome surround-speaker 1				
(all Coupes, T/Cam, Mk2 & DeLuxe Roadster)				
C889 Blanking plate-speaker grille 1				
H460 MG motif-radio blank 1				
H460A Spire nut-MG motif & plate 2				
J710 Piping-dash top (state colour) 1				
L047D Ignition switch body less lock 1				
L047E Locking barrel & key-ign switch 1				
L047K Replacement key-state number 1				
L051C Green lens-indicator warning lamp 1				
L277 Bulb-dashboard lamps 8				
L285 Bulb holder-dash lamps 8				
L447 Indicator switch less knob 1				
L447AA Knob only for indicator switch 1				
L450 Indicator warning lamp complete 1				
L471 Starter switch-battery to s/motor 1				
L471D Coupling-switch to cable 1				
L471E Rubber boot-starter switch 2				
L531 Map light assembly 1				
L532 Horn push 1				
L532A Bracket for horn push 1				
L908 Switch-map/foglamps/wiper no knob 3				
L909 Rheostat switch-panel lights 1				
L910 Switch-head/side lamps 1				
L910B Set of knobs for dash switches 1				
(also includes knobs for starter, choke & heater)				

L910F Knob 'F'- foglamp switch 1	
L910L Knob 'L'- lighting switch 1	
L910M Knob-plain for map light 1	
L910P Knob 'P'- panel light switch 1	
L910W Knob 'W'- wiper switch 1	
R287A Grommet-speedo & tech cables 2	
R287D Grommet-temp gauge capillary tube 1	
R288B Grommet set-harness & bulkhead 1	
(Includes blank grommets for heater shelf)	
R288C G/set-rad bulkhead, horns, lamps 1	
R784 Rubber ferrule-speedo cable 1	
T140C Stay-dashboard support LHD1	
T140D Stay-dashboard support RHD 1	
W031CL Speedometer cable LHD 1	
W031CR Speedometer cable RHD 1	
W031P Clip-speedo cable for ferrule 1	
W032CL Tachometer cable LHD 1	
W032CR Tachometer cable RHD 1	
W155DX Oil/water gauge exchange 1	
W155F Clamp-dual gauge 1	
W155K Clip set for temp gauge tube 1	
W155N Knurled nut-small gauges 4	
W336G Glass-speedo/tacho 4" 2	
W336N Knurled nut-speedo/tacho 4	
W336R Rubber ring-speedo/tacho 4" 2 W336X Tachometer exchange 1	
W336XB Chrome bezel speedo/tacho 2	
Ween Copecaellieter excitatinge	**
** As many cars have been fitted with incorrect u	
we normally need to recondition customers ga	auges
W439X Fuel gauge exchange 1	
W439XB Chrome bezel-fuel/dual gauge 2	
W439XD Clamp-fuel gauge 1	
X107J Dashboard Roadster RHD 1	
X107K Dashboard Rstr RHD-fibreglass 1	
X107L Dashboard Rstr LHD 1	
X108L Dashboard Coupe LHD 1	
X108R Dashboard Coupe RHD 1	
X108C Walnut dashboard RHD 1	
X108D Walnut dashboard LHD 1	
X802D Washer pump assembly (orig style) 1	



Dashboard & Other Switches ZA/ZB



INSTRUMENTS & DASHBOARD ZA-ZB, W4-W5

Note: Items exclusively fitted to Wolseley models are not stocked, please advise your needs, we may be able to help.

A553C	Choke cable complete (knob not removable)
B821H	Knob plain-heater blower
B821L	Knob 'Air'-heater ZA
B821M	Knob 'Temp'-heater ZA
B911A	Rubber pipe-oil gauge
B911B	Clip-rubber pipe
B913Z	Copper pipe set-oil gauge
F202	Nut-regulator to body
L047A	Locking barrel & keys-ignition
L047B	Switch with locking barrel & keys
L047K	Key replacement-state number
L052T	Switch-stoplight
L127E	Screw-regulator to body
L127S	Regulator
L342	Fuse box
L342A	Fuse 35amp
L385	Relay 8 post-indicators
L385A	Flasher unit-indicators
L471A	Solenoid-starter
L471E	Rubber cover-solenoid terminals (2 required)
L533	Switch-reversing lamp
L533A	Gasket-switch-reversing lamp

	Dipswitch Switch-wipers (less knob) Switch-starter push (less knob) Switch-2 position panel/side/head/foglamps Knob set 5 L-C-S-P-A* d as 'F' is not available new. These sets are all black bble in brown
W031CR W153ZX W154ZX W337AX W337BX W399ZX W439ZX X802	Speedometer cable Water temperature gauge-Z-exchange Oil pressure gauge-Z-exchange Speedo-Z-to car no.18100-exchange Speedo-from car no. 18101-exchange Ammeter-Z-exchange Fuel gauge-Z-exchange Push button-washers-ZA/B
The follow L910ZC L910ZF	

L910ZF	Knob-F-brown-used
L910ZL	Knob-L-brown-used
L910ZP	Knob-P-brown-used
L910ZS	Knob-S-brown-used
L910ZW	Knob-W-brown-used



W153ZX



Headlamps

LIGHT UNITS AND SUNDRIES (Suitable for both types of shell)

BPF (British Pre-Focus) Light units-original equipment for all 7" headlamps as fitted to TD/F, YB, Wolseley and MGA until late. 1600 models are available in standard form, and in "Tripod" design as used originally only on ZA/B Magnettes, but much favoured for their Classic style as an option on other models.

222222222

L700	BPF light unit RH drive
L701	BPF light unit LH drive
L704	Tripod light unit RH drive
L705	Tripod light unit LH drive
L058A	Bulb holder/harness-BPF & tripod
L271	Bulb for BPF unit RH drive
L271A	Bulb for BPF unit LH drive
L271B	Bulb for BPF unit LH drive-yellow

SB (Sealed Beam) Light units, fitted only as standard to late MGA 1600 models, can also be used for TD/F, YB, ZA/B and Wolseley as they are an excellent light which does not dull with age, since the lighting filaments are sealed into the unit and not exposed to atmosphere. They are generally cheaper than BPF units, but more expensive if they fail as the whole unit must be replaced.

> 2 2

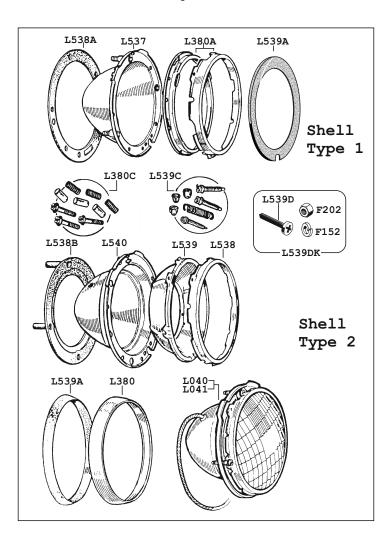
22222222

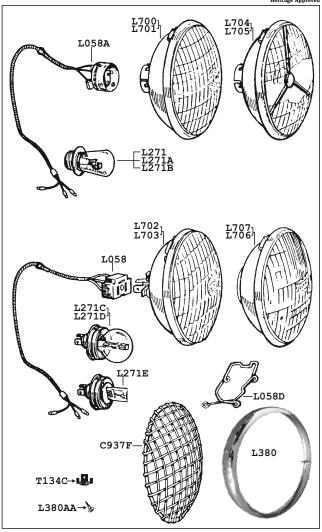
L702	Sealed beam unit RH drive
L703	Sealed beam unit LH drive
1.058	Connector for harness-sealed heam

2 Connector for harness-sealed be

<u>CONTINENTAL</u> Light units-originally fitted only to certain export MGA 1600 cars, can be fitted as an alternative to above units. They can be also be fitted with Halogen bulbs which give a very powerful beam.

L706	Continental unit RH drive
L707	Continental unit LH drive
L058	Connector-continental unit
L058D	
L271C	Bulb-continental unit
L271D	Bulb-continental unit-yellow
L271E	Bulb-continental unit-Halogen





STONEGUARDS Protect your lamps from flying objects! No drilling needed C937F 2

Headlamp stoneguards (pair)

SHELL TYPE 1 This was the original 3-point adjuster type fitted to all but the later MGA 1600 models.

222222222

2

1

L380	Outer chrome rim
L380A	Inner rim assembly
	Screw-headlamp rim
	Adjuster set-(1 set per lamp)
L537	Shell-3 point adjuster type
L539A	Dust excluder-inner rim
T134C	Clip-headlamp rim

<u>SHELL TYPE 2</u> This design, introduced on the later MGA 1600, used a 2-point adjuster system, making beam setting easier. As there is no difference in appearance when fitted, this style can he used as an alternative to type 1.

F152 F202 L538 L538 L538B L539 L539C L539D	Spring washer 3/16" Nut-zinc plated 3/16" Outer chrome rim Inner rim assembly Seal-shell assembly to wing Adjuster bowl Adjuster bet-(1 set per lamp) Screw-headlamp to wing		A/R A/R 2 2 2 2 2 2 8
L539D	Screw-headlamp to wing		
	Fixing kit-headlamp		2
L540	Shell-2 point adjuster type		2
COMPLETE LAMP ASSEMBLIES As an economi			

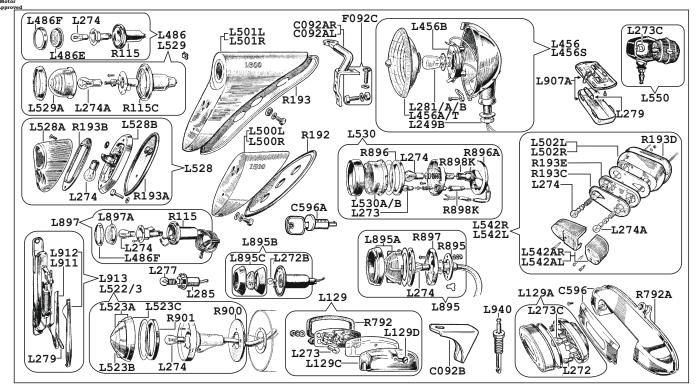
nical option, we offer this lamp complete with Sealed Beam and fittings except the outer rim. This features a plastic shell, but looks original when fitted.

L040 Headlamp assembly RH drive L041 Headlamp assembly LH drive

Halogen headlamp conversions Upgrade your classic to modern lighting standards

- L708 Halogen H/L kit complete pair RHD
- L709 Halogen H/L kit complete pair LHD 1

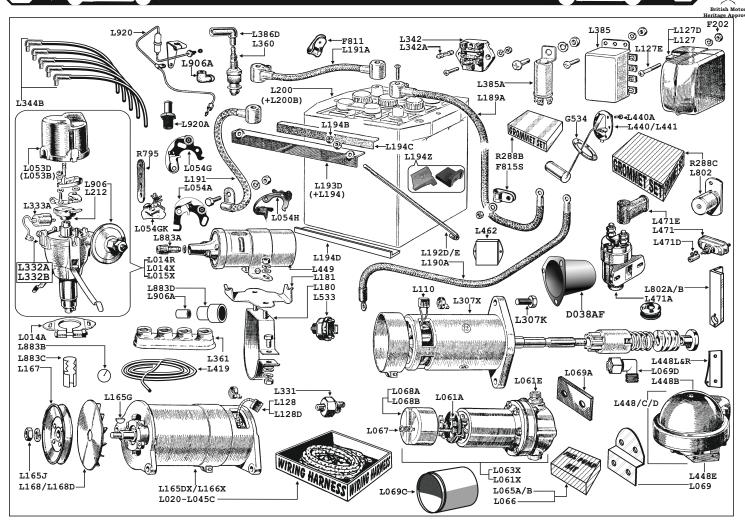
Lighting



BULBS FOR SIDE/TAIL & SUNDRY LAMPS			
L272	Bulb-sidelamp & no.plate Z, W	2	
(used	when trafficators fitted)	-	
L273	Bulb-sidelamp MGA 1600 & Mk2	2	
L273	Bulb-number plate lamp MGA	1/2	
L273C	Bulb-reverse lamp MGA, Z & W	1	
L274	Bulb-twin filament tail+side	ÅR	
(All tai	l lamps.MGA 1500 front &		
	odels with flashing indicators)		
L274A	Bulb-flasher F+R MGA 1600, Mk2	2	
L277	Bulb-dashboard lights	4/8	
L279	Bulb-trafficator Z, W int lamp Z	AR	
L281	Bulb-fog/spot lamp MGA, Z	AR	
L281A	Bulb-fog/spot lamp-amber	AR	
L281B	Bulb-fog/spot lamp (twin contact)	AR	
L285	Holder-dash light bulbs	AR	
	OTLAMPS & SUNDRIES	/	
C092AR	Foglamp bracket RH MGA	1	
C092AL	Foglamp bracket LH MGA	1	
C092B	Bracket-foglamp-o/rider ZA/B	2	
F092C	Fitting kit-foglamp	1/2	
L249B	Nut-fog/spot lamp fixing	AR	
L456	Foglamp MGA, Z (fluted glass)	AR	
L456A		AR	
L456A	Light unit-foglamp MGA, Z	AR	
	Bulb holder-fog/spotlamp M, Z, W	AR	
L456S	Spotlamp MGA, Z (clear glass)		
L456T	Light unit-spotlamp MGA, Z	AR	
	MPS, REAR FLASHERS & FITTINGS	~	
L486	Stop/tail lamp W4/44 & 15/50	2	
L486E	Lens-tail lamp W4/44 & 15/50	2	
L486F	Rim-tail lamp W4/44 & 15/50	2	
L500L	Plinth-tail lamp LH MGA 1500	1	
L500R	Plinth-tail lamp RH MGA 1500	1	
L501L	Plinth-tail lamp LH MGA 1600	1	
L501R	Plinth-tail lamp RH MGA 1600	1	
L502L	Plinth-t/lamp LH MGA 1600 Mk2	1	
L502R	Plinth-t/lamp RH MGA 1600 Mk2	1	
L522	Stop/tail lamp complete 83mm ZA	1	
L523	Stop/tail lamp complete ZA/B	2 2 2 2 2 2 2 2 2 2	
L523A	Rim+lens for tail lamp ZA/B	2	
L523B	Red lens-stop/tail lamp ZA/B	2	
L523C	Rim only-stop/tail lamp ZA/B	2	
L528	Stop-tail lamp MGA 1500/1600	2	
L528A	Lens-tail lamp MGA 1500/1600	2	
L528B	Base/bulb holder only	2	
L529A	Amber lens only for L529	2	
L542R	Rear lamp cluster RH MGA Mk2	1	
L542L	Rear lamp cluster LH MGA Mk2	1	
L542AR	Red/amber lens-rear RH MGA Mk2	1	
L542AL	Red/amber lens-rear LH MGA Mk2	1	
		•	

SIDE &	FRONT FLASHER LAMPS MGA	
L530	Side/flasher lamp MGA 1600+Mk2	2
L530A	Lens+rim-sidelamp MGA 1600±Mk2	2
L530B	ber & clear) Lens+rim-s/lamp-(export type)	2
	clear lens)	
L895	Side/flasher lamp MGA 1500	2 2
L895A	Rim+lens-MGA 1500 sidelamp	
	MPS & SIDE/FLASHER LAMPS Z &	
L895B	Sidelamp ZA/B, W4/44, W15/50	2
	cept when flashers fitted)	~
L895C	Rim/lens for L895B	2
L897	Sidelamp-flashing type ZA/B+W*	2
L897A	Lens-flashing sidelamp ZA/B+W*	2
L486F	Rim-flashing sidelamp ZA/B+W*	2
	andard on Varitone and certain export	
	els, uses twin filament bulb.	
	LANEOUS	4
C596	Cover-number plate lamp ZA/B	1
C596A	Lock barrel & keys-boot Z, W	1
L129	Lamp-number plate MGA	1
L129A	Lamp-number plate ZA/B	1
L129C	Cover-lamp	2
L550	Reversing lamp-orig option MGA	1
L907A	Interior roof lamp Z	1
L911	Arm/lens-trafficator arm Z, W	2
L912	Chrome cover trafficator Z, W	2
L913	Trafficator complete Z, W	2 2 2 2
L940	Switch-door courtesy light Z, W	2
	IATED RUBBER PARTS	~
R115	Body-sidelamp Z, W (flashers)	2
	n filament bulb type, also fits Wolseley tail lan	nps)
R115C	Body-rear ind lamp MGA 1600 &	2
D 400	Sidelamp Z, W (single filament type)	2
R192	Pad-rear plinth/body MGA 1500	2
R193	Pad-rear plinth/body MGA 1600	2
R193A	Pad-R lamp/plinth MGA 15/1600	2 2 2 2 2 2 2
R193B	Pad-lens/rear lamp MGA 15/1600	2
R193C	Pad-lens/rear lamp MGA Mk2	2
R193D	Pad-R plinth/body-pair-MGA Mk2	2
R193E	Pad-lamp/plinth MGA 1600 Mk2	2
R792	Mount pad-no.plate lamp MGA	1
R792A	Pad-no.plate lamp cover Z, W	1
R895	Pad-sidelamp mount MGA 1500	2
R896	Seal-sidelamp MGA 1600 & Mk2	2
R896A	Mount pad-sidelamp 1600, Mk2	2 2 2 2
R897	Boot-sidelamp MGA 1500	2
R898K	Boot Kit-4 piece	1
R900	Pad-tail lamp to body ZA/B	2 2
R901	Seal-tail lamp lens ZA/B	2

Electrical - General



DISTRIBUTOR & IGNITION

DISTRIBUTOR & IGNITION			
L014A	Clamp plate+bolt-distributor	1	
L014R		1	
1014X	Distributor-early DM2 exchange	1	
L014X L015X	Distributor-late 25D.exchange	1	
LUISA	Distributor-fate 25D.exchange		
L053B	Distributor cap Wolseley 4/44	1	
L053D	Distributor cap MGA/Z/W5	1	
L054A	C.B. points 2-screw fixing*	1	
L054G	C.B. points 1-screw fixing*	1	
	Early MGA 1500, ZA & W4/5 used	•	
	s with 2 screws fixing contact base.		
	cars are now fitted with later type		
L054GK		1	
L054H	C.B. points MGA,Z & W5	1	
L069C	Cover-fuel pump (rubber)	1	
L212	Rotor arm	1	
	Terminal-low tension-screw con	1	
L332A L332B			
L332B	Terminal-low tension-Lucar con	1	
L333A	Condenser	1	
L344B	H.T.lead set w/plug caps	1	
L360	Spark plug	4	
L361	Holder-spare plugs-accessory-	1	
L386D	Cap-lead to plug	4	
L300D	H.T.lead cable-per ft (35cm)	ĀR	
L449	Coil-high output	1	
L883A	Plastic nut - coil lead	1	
L883B		5	
L883B	Washer-high tension cable	5	
L883B L883C	Washer-high tension cable Connector push-in late coil	5 1	
L883B L883C L883D	Washer-high tension cable Connector push-in late coil Rubber boot-distributor top W4	5 1 1	
L883B L883C L883D L883E	Washer-high tension cable Connector push-in late coil Rubber boot-distributor top W4 Screw-in coil connector	5 1 1 1	
L883B L883C L883D L883E L906	Washer-high tension cable Connector push-in late coil Rubber boot-distributor top W4 Screw-in coil connector Vacuum unit (push on connector)	5 1 1 1	
L883B L883C L883D L883E L906 L906A	Washer-high tension cable Connector push-in late coil Rubber boot-distributor top W4 Screw-in coil connector Vacuum unit (push on connector) Adaptor, push-on vacuum unit	5 1 1 1 1	
L883B L883C L883D L883E L906 L906A L920	Washer-high tension cable Connector push-in late coil Rubber boot-distributor top W4 Screw-in coil connector Vacuum unit (push on connector)	5 1 1 1 1 1	
L883B L883C L883D L883E L906 L906A	Washer-high tension cable Connector push-in late coil Rubber boot-distributor top W4 Screw-in coil connector Vacuum unit (push on connector) Adaptor, push-on vacuum unit Vacuum advance pipe assy	5 1 1 1 1	
L883B L883C L883D L883E L906 L906A L920 L920A	Washer-high tension cable Connector push-in late coil Rubber boot-distributor top W4 Screw-in coil connector Vacuum unit (push on connector) Adaptor, push-on vacuum unit Vacuum advance pipe assy Union vacuum pipe to carb	5 1 1 1 1 1	
L883B L883C L883D L883E L906 L906A L920	Washer-high tension cable Connector push-in late coil Rubber boot-distributor top W4 Screw-in coil connector Vacuum unit (push on connector) Adaptor, push-on vacuum unit Vacuum advance pipe assy	5 1 1 1 1 1 1	
L883B L883C L883D L883E L906 L906A L920 L920A R795	Washer-high tension cable Connector push-in late coil Rubber boot-distributor top W4 Screw-in coil connector Vacuum unit (push on connector) Adaptor, push-on vacuum unit Vacuum advance pipe assy Union vacuum pipe to carb Retainer-H.T.leads	5 1 1 1 1 1 1	
L883B L883C L883D L883E L906 L906A L920 L920A R795 ELECTR	Washer-high tension cable Connector push-in late coil Rubber boot-distributor top W4 Screw-in coil connector Vacuum unit (push on connector) Adaptor, push-on vacuum unit Vacuum advance pipe assy Union vacuum pipe to carb Retainer-H.T.leads	5 1 1 1 1 1 1 1	
L883B L883C L883D L883E L906 L906A L920 L920A R795 <u>ELECTR</u> L011V	Washer-high tension cable Connector push-in late coil Rubber boot-distributor top W4 Screw-in coil connector Vacuum unit (push on connector) Adaptor, push-on vacuum unit Vacuum advance pipe assy Union vacuum pipe to carb Retainer-H.T.leads ONIC IGNITION CONVERSION KITS Electronic ignition con kit (neg earth)	5 1 1 1 1 1 1 1 1 1	
L883B L883C L883D L883E L906 L906A L920 L920A R795 ELECTR L011V L011W	Washer-high tension cable Connector push-in late coil Rubber boot-distributor top W4 Screw-in coil connector Vacuum unit (push on connector) Adaptor, push-on vacuum unit Vacuum advance pipe assy Union vacuum pipe to carb Retainer-H.T.leads ONIC IGNITION CONVERSION KITS Electronic ignition con kit (<i>neg earth</i>) Electronic ignition con kit (<i>pos earth</i>)	5 1 1 1 1 1 1 1	
L883B L883C L883D L883E L906 L906A L920 L920A R795 <u>ELECTR</u> L011V	Washer-high tension cable Connector push-in late coil Rubber boot-distributor top W4 Screw-in coil connector Vacuum unit (push on connector) Adaptor, push-on vacuum unit Vacuum advance pipe assy Union vacuum pipe to carb Retainer-H.T.leads ONIC IGNITION CONVERSION KITS Electronic ignition con kit (neg earth)	5 1 1 1 1 1 1 1 1 1	
L883B L883C L883D L883E L906 L906A L920 L920A R795 ELECTR L011V L011W	Washer-high tension cable Connector push-in late coil Rubber boot-distributor top W4 Screw-in coil connector Vacuum unit (push on connector) Adaptor, push-on vacuum unit Vacuum advance pipe assy Union vacuum pipe to carb Retainer-H.T.leads ONIC IGNITION CONVERSION KITS Electronic ignition con kit (<i>neg earth</i>) Electronic ignition con kit (<i>pos earth</i>)	5 1 1 1 1 1 1 1 1 1	
L883B L883C L883D L883E L906 L906A L920 L920A R795 ELECTR L011V L011W L102	Washer-high tension cable Connector push-in late coil Rubber boot-distributor top W4 Screw-in coil connector Vacuum unit (push on connector) Adaptor, push-on vacuum unit Vacuum advance pipe assy Union vacuum pipe to carb Retainer-H.T.leads ONIC IGNITION CONVERSION KITS Electronic ignition con kit (<i>neg earth</i>) Electronic ignition con kit (<i>pos earth</i>) Electronic ignition kit 25D (<i>neg earth</i>)	5 1 1 1 1 1 1 1 1	
L883B L883C L883D L883D L906 L906A L920 L920A R795 ELECTR L011V L011W L102 STARTE	Washer-high tension cable Connector push-in late coil Rubber boot-distributor top W4 Screw-in coil connector Vacuum unit (push on connector) Adaptor, push-on vacuum unit Vacuum advance pipe assy Union vacuum pipe to carb Retainer-H.T.leads ONIC IGNITION CONVERSION KITS Electronic ignition con kit (<i>neg earth</i>) Electronic ignition con kit (<i>pos earth</i>) Electronic ignition kit 25D (<i>neg earth</i>) R. BATTERIES, CABLES AND SUND	5 1 1 1 1 1 1 1 1 1 1 1 1 1 1 1	
L883B L883C L883D L883E L906 L906A L920 L920A R795 ELECTR L011V L011W L102	Washer-high tension cable Connector push-in late coil Rubber boot-distributor top W4 Screw-in coil connector Vacuum unit (push on connector) Adaptor, push-on vacuum unit Vacuum advance pipe assy Union vacuum pipe to carb Retainer-H.T.leads ONIC IGNITION CONVERSION KITS Electronic ignition con kit (<i>neg earth</i>) Electronic ignition con kit (<i>neg earth</i>) Electronic ignition kit 25D (<i>neg earth</i>) R, BATTERIES, CABLES AND SUND	5 1 1 1 1 1 1 1 1	
L883B L883C L883D L906 L906A L920 L920A R795 ELECTR L011V L011W L102 STARTE D038AF	Washer-high tension cable Connector push-in late coil Rubber boot-distributor top W4 Screw-in coil connector Vacuum unit (push on connector) Adaptor, push-on vacuum unit Vacuum advance pipe assy Union vacuum pipe to carb Retainer-H.T.leads CONIC IGNITION CONVERSION KITS Electronic ignition con kit (<i>neg earth</i>) Electronic ignition con kit (<i>neg earth</i>) Electronic ignition kit 25D (<i>neg earth</i>) R, BATTERIES, CABLES AND SUNDI Cover cap - starter motor	5 1 1 1 1 1 1 1 1 1 1 1 1 1 1 1 1	
L883B L883C L883C L906 L906A L920 L920A R795 <u>ELECTR</u> L011V L011W L102 <u>STARTE</u> D038AF L110	Washer-high tension cable Connector push-in late coil Rubber boot-distributor top W4 Screw-in coil connector Vacuum unit (push on connector) Adaptor, push-on vacuum unit Vacuum advance pipe assy Union vacuum pipe to carb Retainer-H.T.leads ONIC IGNITION CONVERSION KITS Electronic ignition con kit (<i>neg earth</i>) Electronic ignition con kit (<i>pos earth</i>) Electronic ignition kit 25D (<i>neg earth</i>) Electronic ignition kit 25D (<i>neg earth</i>) Cover cap - starter motor Brush set-starter motor	5 1 1 1 1 1 1 1 1 1 1 1 1 1 1 1 1	
L883B L883C L883C L906 L906A L920 L920A R795 ELECTR L011V L011W L102 STARTE D038AF L110 L189A	Washer-high tension cable Connector push-in late coil Rubber boot-distributor top W4 Screw-in coil connector Vacuum unit (push on connector) Adaptor, push-on vacuum unit Vacuum advance pipe assy Union vacuum pipe to carb Retainer-H.T.leads ONIC IGNITION CONVERSION KITS Electronic ignition con kit (<i>neg earth</i>) Electronic ignition con kit (<i>neg earth</i>) Electronic ignition con kit (<i>pos earth</i>) Electronic ignition kit 25D (<i>neg earth</i>) Electronic ignition kit 25D (<i>neg earth</i>) Cover cap - starter motor Brush set-starter motor Lead to starter switch 8' MGA	5 1 1 1 1 1 1 1 1 1 1 1 1 1	
L883B L883C L883D L883D L906 L906A L920 L920A R795 ELECTR L011V L011W L102 STARTE D038AF L110 L189A L190	Washer-high tension cable Connector push-in late coil Rubber boot-distributor top W4 Screw-in coil connector Vacuum unit (push on connector) Adaptor, push-on vacuum unit Vacuum advance pipe assy Union vacuum pipe to carb Retainer-H.T.leads ONIC IGNITION CONVERSION KITS Electronic ignition con kit (<i>neg earth</i>) Electronic ignition con kit (<i>neg earth</i>) Electronic ignition con kit (<i>pos earth</i>) Electronic ignition kit 25D (<i>neg earth</i>) Electronic ignition kit 25D (<i>neg earth</i>) Electronic againter motor Cover cap - starter motor Lead to starter switch 8' MGA Lead-battery to switch Z/W	5 1 1 1 1 1 1 1 1 1 1 1 1 1 1 1 1	
L883B L883C L883C L906 L906A L920 L920A R795 ELECTR L011V L011W L102 STARTE D038AF L110 L189A	Washer-high tension cable Connector push-in late coil Rubber boot-distributor top W4 Screw-in coil connector Vacuum unit (push on connector) Adaptor, push-on vacuum unit Vacuum advance pipe assy Union vacuum pipe to carb Retainer-H.T.leads ONIC IGNITION CONVERSION KITS Electronic ignition con kit (<i>neg earth</i>) Electronic ignition con kit (<i>neg earth</i>) Electronic ignition con kit (<i>pos earth</i>) Electronic ignition kit 25D (<i>neg earth</i>) Electronic ignition kit 25D (<i>neg earth</i>) Cover cap - starter motor Brush set-starter motor Lead to starter switch 8' MGA	5 1 1 1 1 1 1 1 1 1 1 1 1 1	

L191 L191A L192D L192E L193D L194 L194B L194C L194D L194Z L200 L200B L307K L307K L307K L307K L4711 L471A L471D L471E WIRING	Battery earthing strap Lead between batteries MGA Hook bolt-battery MGA-long Hook bolt-battery MGA-short Clamp bar for batteries MGA Clamp bar-battery Z/W Half nut-battery hook bolts Rubber pad for clamp bar MGA Rubber angle pad-under battery Pad-battery clamp (pair) Z/W 6-Volt battery-dry charged MGA 12-Volt battery-dry charged ZW Fixing kit-starter motor Starter motor-exchange Starter switch MGA Starter solenoid switch ZW Coupling-starter cable MGA Rubber boot for starter switch	1 2 2 2 1 8/4 2 2 1 2 1 1 1 1 1 1 2 2 0 1 2 1 2 1 2 1
L020 L021	MGA 1500 MGA 1600, Mk 2 & De-Luxe	1
L022 L022A	MGA Twin Cam relay indicators MGA Twin Cam separate indicators	1
L024	ZA/B RHD to chassis 18576	1
L025 L026	ZA/B RHD w/flashing indicators ZB RHD from chassis 18577	1 1
L026 L027	ZB Varitone RHD	1
L028	ZB & Varitone LHD-flashing ind	1
L030	Wolseley 4/44 RHD	1 1
L031 L032	Wolseley 4/44 LHD-flashing ind W 15/50 RHD	1
L033	W 15/50 LHD-flashing indic	1
L045A	ZA/B/W harness-steering column	1
L045B L045C	ZA/B/W rear harness-in roof MGA dashboard harness	1 1
F811 F815S	Clip-rear lamp harness Clip-battery cable+w/harness	2 6
R288B	Grommet set-harness & bulkhead	1
R288C	(Plus blank grommets for heater shelf) Grommet set-horns, lamps	1

Electrics - General

FUEL PUMP AND SUNDRIES

- L061A Points set for fuel pump 1 Union-pump inlet & outlet L061E 2 L061X Fuel pump-Wolseley 4/44 exch 1 L063X Fuel pump-MGA/Z, W5 exchange 1 Repair kit-for orig. f/pump W4 Repair kit-later f/pump W4* Repair kit-f/pump MGA/Z/W** L065A 1 L065B 1 L066 1 Plastic terminal knob-f/pump L067 L068A End cap-fuel pump W4/44 L068B End cap-fuel pump MGA/Z/W5 Mount plate-fuel pump MGA L069 1 Rubber pad-pump mount I 069A 2 L069B F/Pump mount kit-plate,rubbers,fixings. L069C Rubber cover for fuel pump 1 Elbow union-fuel pump L069D 2
- For original style pumps made after 1985, with small 4BA earth screw on body joint.
- ** Suitable for later replacements w/diode.

FUEL GAUGE SENDER

G534	Gasket-sender to tank	1
L440	Sender unit for fuel gauge MGA	1
L440A	Screw set-sender fixing	1
L441	Sender unit for fuel gauge Z/W	1

DYNAMO, CONTROL BOX AND SUNDRIES

F202	Nut-regulator to body	2
L127	Control box MGA15/1600 Z/W	1
L127D	C/box MGA Mk2-Spade connect	ors1
L127E	Screw-regulator to body	2
L128	Brush set C39 dynamo	1
L128D	Brush set C40 dynamo	1
L165G	Woodruff key for dynamo pulley	1
L165J	Nut-pulley to dynamo	1
L165DX	Dynamo C39 exchange	1
L166X	Dynamo C40 late 1600 exch*	1
L167	Pulley for dynamo	1
L168	Fan for C39 dynamo	1

1// / C086D/E C087A/D/E/F \mathcal{Q} 0 C415 C415A/D R436 L059M/PL354 L354A L076X L077X T.077A R287 L059C -L077B

WIPERS

	<u> </u>	
C086D	Wiper blade MGA	2
C086E	Wiper blade Z/W	2
C087D	Arm for wipers-RHD MGA	2
C087A	Arm for Wipers-LHD MGA	2
C087E	Arm for wipers-RHD Z/W	2
C087F	Arm for Wipers-LHD Z/W	2
C415	Nut-wiper spindle cover	2
C415A	Wiper spindle cover Z/W	2
C415D	Wiper spindle cover MGA	2
L059C	Mount kit-wiper motor Z/W/MGA	3
L059M	Wheelbox & shaft MGA	2
L059P	Wheelbox & shaft Z/W	2
L076X	Wiper motor Z/W exchange	1
L077	Wiper motor-replacement MGA	1
L077A	Bracket-wiper motor-upper MGA	1
L077B	Bracket-wiper motor-lower MGA	1
L077X	Wiper motor MGA exchange	1
L354	Cable for wipers MGA	1
L354A	Cable for wipers Z/W	1
R287	Grommet-wiper cable	1
R436	Rubber pad-wiper ferrule	2

L168D	Fan for C40 dynamo	1
L180	Bracket-dynamo to coil	1
L181	Bracket-coil support	1
L342	Fuse box	1
L342A	Pack of 10 fuses	1
*~ /		

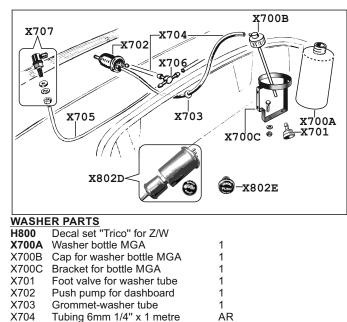
*Can be used on earlier cars

MISCE	LLANEOUS ELECTRICAL	
L331	Switch for stop lights	1
L385	Indic. relay MGA 1500,ZB Var	1
(als	so used on export Z/W models+conv	rersions)
L385A	Flasher unit for indicators	1
L448	Windtone horns-pair	1
L448B	Dome for windtone horn	1/2
L448C	Windtone horn-low note RH	1
L448D	Windtone horn-high note LH**	1
L448E	Flexible mount-windtone horns	2
(Su	oplied with complete horns)	
L448L	Bracket for L/hand horn**	1
L448R	Bracket for R/hand horn	1
L462	Relay for windtone horns	1
L533	Reverse light switch-G/box Z/W	1
L802	Dipswitch for headlamps	1
L802A	Bracket-dipswitch RHD MGA1500	1
L802B	Bktd/switch RHD MGA1600+Mk2	21

**On MGAs this high note horn was optional

FASTENERS AND SUNDRIES

- F093 Screw & fixing set for attaching electrical parts to car, brackets etc. All original style screws, washers etc. L020K Metal loop clip set for all wiring, cables, also for fuel & brake pipes
- L802B Bracket-d/switch BHD MGA1600+Mk2
- R288B Grommet set-harness & bulkhead 1
- (Plus blank grommets for heater shelf) R288C Grommet set-horns, lamps

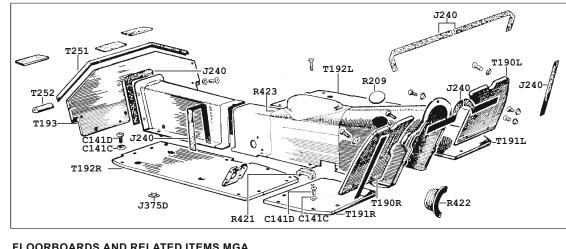


1

X702	Push pump for dashboard	1
X703	Grommet-washer tube	1
X704	Tubing 6mm 1/4" x 1 metre	AR
X705	Tubing 5mm 3/16" x 1 metre	AR
X706	Connector 3-way for tubing	1
X707	Jet assembly w/washers MGA	2
X708	Jet assembly w/washers Z/W4+5	1
X750A	Washer bottle assy-small Z/W	1
X750B	Washer bottle assy-large	1
X800C	Bracket for glass bottle-small	1
X800D	Cover-washer bottle Z/W-large	1
X800E	Glass bottle Z/W-small	1
X800G	Bracket for glass bottle-large	1
X802D	Washer pump assembly MGA	
orig	inal style (including knob)	1
X802E	Knob only-screenwash	
(for X802D) MGA		

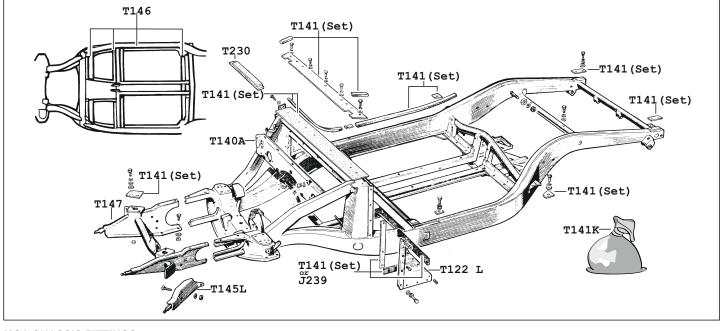
Body Mounting, Floorboards Etc MGA






FLOORBOARDS AND RELATED ITEMS MGA

C141C	Washer-floorboards	66	T190K Floorboard set complete (7 pieces)	1
C141D	Screw-floorboards	68	T190L Toeboard/front ramp LH	1
C141K	Fixing kit complete-floor boards	1	T190R Toeboard/front ramp RH	1
			T191L Front floorboard LH	1
J240	Felt seal kit-floor and tunnel	1	T191R Front floorboard RH	1
J375D	Captive nut-floorboards	66	T192L Rear floorboard LH	1
			T192R Rear Floorboard RH	1
R209	Grommet-dipstick hole	1	T193 Rear ramp board	1
R421	Seal-gearbox cover to crossmember	2	T251 Seal-ramp centre	1
R422	Cover-starter mtr (fr chas 61504)	1	T252 Seal-ramp outer	2
R423	Gasket-gearbox cover	1		



MGA CHASSIS FITTINGS

J239	Felt strip for T122A/B	1	T141K	Kit-Fixing body to chassis	1
T109 T122L T122R	Repair section - chassis 1 metre Triangle plate-chassis cover LH Triangle plate-chassis cover RH	- A/R 1 1	T145L T145R T146 T147	Bracket-bumper support LH Bracket-bumper support RH Floorboard support rail set Front chassis extension	1 1 1 1
T140A T141	Panel-toeboard support Packing set-body mounting	1 1	T230	Felt pad-bonnet to radiator	



B510G



H552



K950D





C596



J062M



L015AP



L448P



B103DZ



B153F




J707D





A298HX



YYC567



B027



B122S



L456



L704H



S990






L523




R073MK



T106K





T146



YYC229A



YYC537





T301A



YYC414



C537D



YYD107



A573



B130ST



B196B





A837



B135ST



B805



B847A



C006



C088D



C469B





C088



C228SS



C469F





C552



S161X



K044D






H551




J758D



K189A



K189BX



S990G



T100



T106L






T025S



T101A

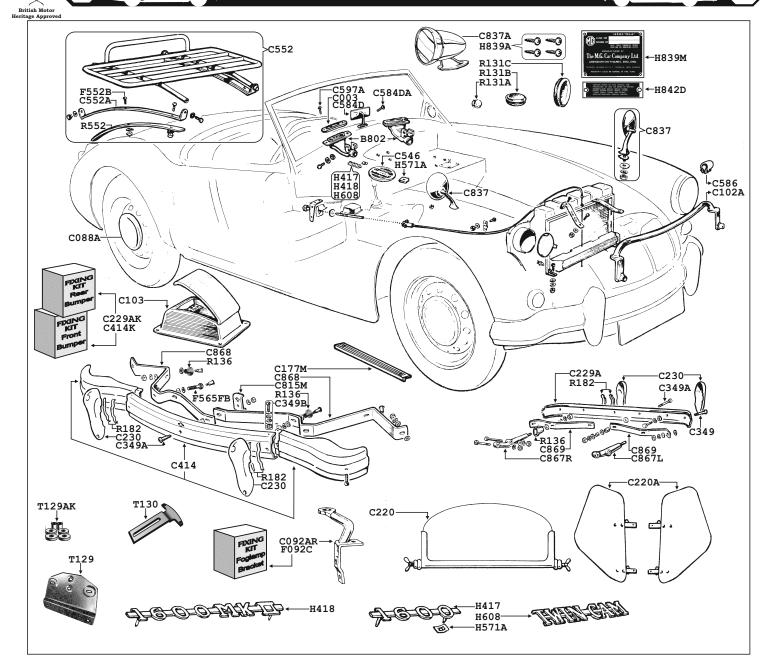


T115L



T190K

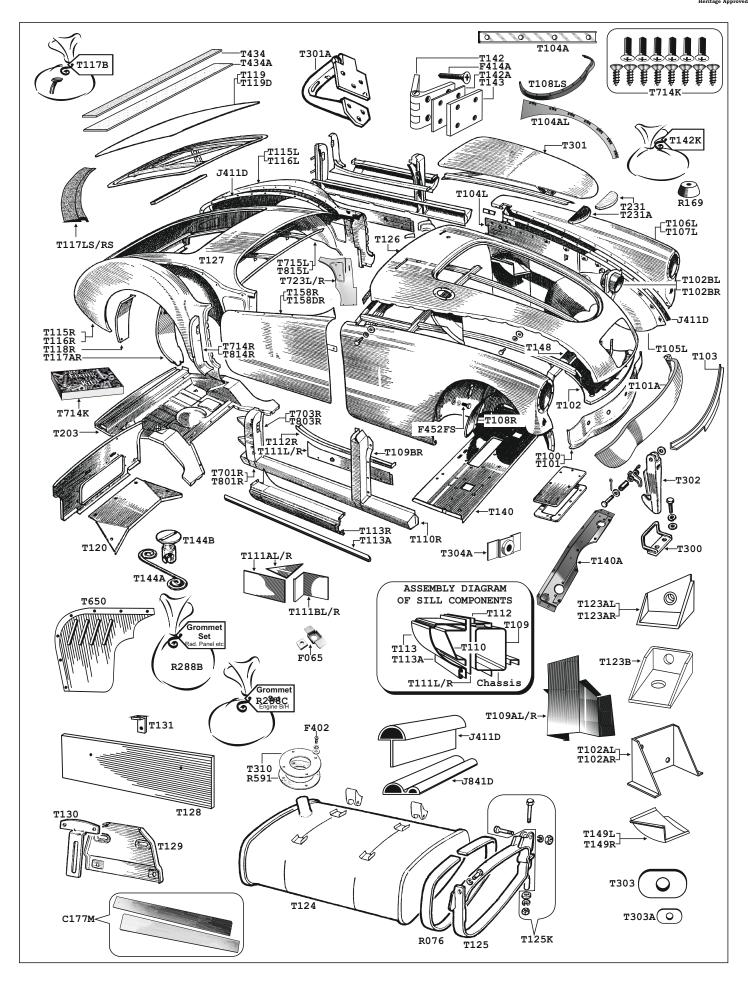
Chrome & Body Sundries MGA



B802	Nozzle-demist vent
C003	Demist vent
C088A	Hub cap
C092AR	Bracket-fog/spot lamp RH
C092AL	Bracket-fog/spot lamp LH
C102A	Badge bar/grill guard
C103	Original ashtray for transmission tunnel
CI77M	Door step "Threshold" plate (optional extra)
C220	Racing type aeroscreen with fittings
C220A	Plexiglass wind deflectors with fittings
C229A	Rear bumper
C229AK	Fitting kit-rear bumper
C230	Overrider-front or rear
C349	Bumper bolt-short
C349A	Bumper bolt-long
C349B	Bumper bolt-small (behind overrider)
C414	Front bumper complete (3 sections)
C414K	Fitting kit-front bumper
C546	Grille bonnet vent
C552	Luggage rack-boot mounted
C552A	Pair straps only for luggage rack
000.2	Mirror-interior rear view
	Chrome screw - interior mirror
C586	Badge clip for Cl02A
000111	Screw-demist vent
	Bracket-starting handle
	Wing mirrors-pair
C837A	Rear view mirror(wing or door) "Bullet" racing type

- C867L Chassis bracket-rear bumper LH
- C867R Chassis bracket-rear bumper RH
- C868 Bracket-bumper front
- C869 Bracket-bumper rear
- F080 Fastener kit interior MGA Roadster
- (All chromed Phillips head trim screws for interior panels & sundry brackets, sidescreen plates, demist vents, map lamp, sidescreen bag, door seal end caps
- mirror etc.) F092C Fixing kit-foglamp bracket (1 per side)
- F155H
- Spring washer-overrider fixing
- F165 Washer-small-overrider fixing
- F165L Washer-large-overrider fixing
- F552B Screw set-luggage rack to boot lid (incl. in C552)
- F565FB Bolt-overrider fixing
- H417 Motif "1600"
- Motif "1600 Mk II" H418
- H571A Fixing clip for C546/H417/H418/H608
- H608 Motif "Twin Cam"
- H839M Guarantee plate
- H839A Screws for guarantee plate
- H842D Patents plate
- R136 Grommet-front or rear bumper stud (6 per car)
- R182 Rubber-overrider seating
- T129 Bracket - rear number plate Fixing kit - number plate panel T129AK
- T130
- Lamp bracket number plate

Body MGA



Body MGA



Threshold plates (pair) - (accessory) C177M F414A Screw - door hinge Set screw - front splash plate 12pc F452FS J411D Wing piping - silver (car set) J841D Radiator piping - silver R076 Rubber strip - tank straps Grommet 1/4" - blanking Grommet 1/2" - blanking R131A R131B Grommet 5/8" - blanking R131C Buffer set-bonnet (10) R169D Grommet set MGA heater shelf/engine bulkhead R288B R288C Grommet set MGA sundry (rad bulkhd, horn, lamps, etc.) Rubber seal - fuel neck to floor R591 T100 Front valance Front valance - fibreglass T101 Fr valance - fibreglass 'Sebring' style (fits w/out bumper) T101A T102 Radiator duct panel T102BL Bracket - duct panel LH T102BR Bracket - duct panel RH Bow - valance skirt T103 Channnel - reinforcing inner wing T104A T104AL Extension - inner front wing LH T104AR Extension - inner front wing RH T104L Inner front wing LH T104R Inner front wing RH T105L Front wheel arch LH T105R Front wheel arch RH T106L Front wing LH T106R Front wing - RH Front wing - LH fibreglass T107L Front wing - RH fibreglass T107R T108L Splash plate f/wing T108LS Seal & rivets - front splash plate LH T108R Splash plate f/wing T108RS Seal & rivets - front splash plate RH 1m chassis repair section T109 T109AL Repair section - bottom of A post LH T109AR Repair section - bottom of A post RH T109BL Front door pillar LH T109BR Front door pillar RH T110L Inner sill LH T110R Inner sill RH T111AL Sill extension - inner LH T111AR Sill extension - inner RH T111BL Angle piece - wheel well LH T111BR Angle piece - wheel well RH Closing panel - inner sill LH T111L Closing panel - inner sill RH T111R T112L Sill finisher plate LH T112R Sill finisher plate RH T113A Finisher strip - sill bottom-pair Outer sill LH T113L T113R Outer sill RH T115L Rear wing LH T115R Rear wing RH T116L Rear wing LH fibreglass Rear wing RH fibreglass T116R T117B Split rivet set - splash plates T117K Seal kit-splash plates (car set) T117AL Splash plate - rear wing front LH T117LS Seal and rivets - rear splash plate LH Splash plate - rear wing front RH T117AR T117RS Seal and rivets - rear splash plate RH Splash plate - r/wing rear LH T118L T118R Splash plate - r/wing rear RH T119 Skin for boot lid T119D Boot lid complete - used T120 Battery cover panel Body mount - behind seat LH T123AI T123AR Body mount - behind seat RH T123B Body mount - front footwell L/R T124 Fuel tank T125 Mount straps - fuel tank (pair) T126 Front shroud Rear shroud T127 T128 Backing panel - number plate F/R T129 Mount panel - rear number plate T130 Lamp bracket - r/number plate T131 Brackets - front number plate - pair T140 Panel - engine bulkhead T140A Panel - toe board support

T142 Door hinge T142A Packing shim - door hinge Fixing kit - door hinge T142K T143 Tapping plate - door hinge T144A Spring - Dzus fastener T144B Dzus fastener T148 Landing panel - bonnet locking T149L Air scoop LH Air scoop RH T149R Rear bulkhead panel - spare wheel cut-out T156 T158DL Roadster door - used LH T158DR Roadster door - used RH Door skin - roadster LH T158L T158R Door skin - roadster RH Boot floor complete T203 Radiator bulkhead (not illustrated) T220 T221L Door - coupe MGA LH T221R Door - coupe MGA RH T231 Wood batten - bonnet front T231A Felt pad - bonnet batten Slam panel - grommet T299 T300 Bracket - bonnet safety catch T301 Bonnet complete T301A Hinges - bonnet or boot (pair) Hook - bonnet safety catch T302 T303 Oval wing washer T303A Oval washer - small T304A Nut plate - wing fixing T310 Plate - fuel neck seal to boot floor T434 Wood batten - boot lid T434A Felt pad - boot lid batten T650 Inspection panels - Twin Cam (pair) T701L Sill/pillar assy roadster LH T701R Sill/pillar assy roadster RH Rear door pillar roadster LH T703L T703R Rear door pillar roadster RH Shut face panel roadster LH T714L T714R Shut face panel roadster RH T715L Inner rear wing roadster LH T715R Inner rear wing roadster RH T728L Repair section - inner rear wing - front LH Repair section - inner rear wing - front RH T728R Sill/pillar assy coupe LH T801L T801R Sill/pillar assy coupe RH T803L Rear door pillar coupe LH Rear door pillar coupe RH T803R T814L Shut face panel coupe LH T814R Shut face panel coupe RH T815L Inner rear wing coupe LH T815R Inner rear wing coupe RH

KITS AND SPECIAL FIXINGS

Cone point hexagon screw 3/16" diam x 5/8" F006 (Fits MGA fr valance, bonnet/boot hinges, many other MGA/Z applications)

Small Fastener Major Kit for MGA Body F006D

(Contains all original type screws, washers & sundries to attach bottoms of wings, fr valance, bonnet catch, boot striker & various other items)

F037 Loop clip set-body & chassis MGA

(Set of clips for wiring, cables, brake, clutch, fuel pipes etc. Suitable for ZA/B & Wolseley)

Cage + nut 1/4" UNF F065

F402

Screw - plate to boot floor (x4) J062K

Fastener kit interior MGA Roadster

(All chromed Phillips head trim screws for interior panels and sundry brackets, sidescreen plates, demist vents, map lamp, sidescreen bag, door seal end caps, mirror etc.)

T100K MGA front valance fixing kit

(For attachment of front valance to body) T106K MGA front wing fixing kit

(Set for fixing one MGA front wing) MGA rear wing fixing kit T115K

(Set for fixing one MGA rear wing)

T125K MGA fuel tank kit

(Contains all fixings for hanging fuel tank to body, including special spacers, bolts, nuts lockwashers and sundries)

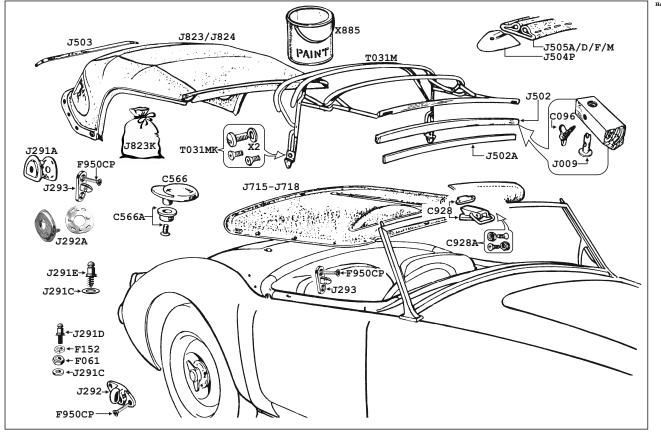
Tapping plate, shims & fixings for one door hinge T142K

T714K Screw set-shut face panel (car set)

X012 Sealant treatment for fuel tank (internal)

(Protects inside of tank - will seal small leakages)





TONNEAU COVERS

These are available in two types. Small tonneau covers were used on 1500 models and were fitted immediately behind the rear of the cockpit by a row of "Lift-the-dot" studs. 1600 and Mk II models had a larger tonneau which was attached to the two chrome fasteners and side fixings for the hood, an arrangement preferred by some owners on earlier cars. All tonneau covers are supplied with sockets which are simply attached by the owner to suit existing peg layout, as this can vary.

J717/J718 SMALL TONNEAU COVERS - VINYL

J715/J716 LARGE TONNEAU COVERS - VINYL

J715A	Black	RH Drive	J717A	Black	RH Drive
J715D	Beige	RH Drive	J717D	Beige	RH Drive
J715F	Tan	RH Drive	J717F	Tan	RH Drive
J715M	Red	RH Drive	J717M	Red	RH Drive
J715P	Grey	RH Drive	J717P	Grey	RH Drive
J716A	Black	LH Drive	J718A	Black	LH Drive
J716D	Beige	LH Drive	J718D	Beige	LH Drive
J716F	Tan	LH Drive	J718F	Tan	LH Drive
J716M	Red	LH Drive	J718M	Red	LH Drive
J716P	Grey	LH Drive	J718P	Grey	LH Drive

HOODS

Our quality MGA hoods are copied from the original design. Fasteners are included, but not fitted, as positions may vary. We offer a range of colours in fine quality vinyl, plus high grade canvas, which, although never fitted by the factory, is often favoured for its classic appearance.

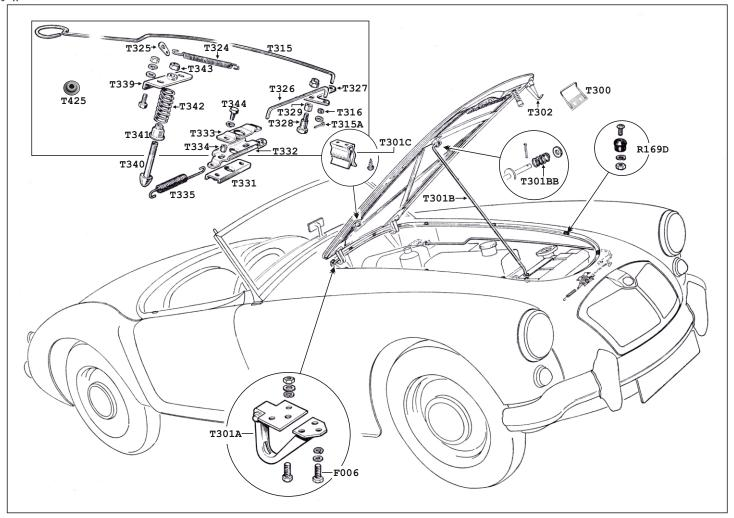
J823D J823F J823K	Black - Vinyl Beige - Vinyl Tan - Vinyl Kit-fixing hood cover to frame Red - Vinyl		Grey - Vinyl Black - canvas Beige - canvas nvas hoods/side screens are not intended as an exact ith our beige interiors. They are of a slightly deeper shade
HOODS	AND TONNEAU SUNDRIES	J293	Peg-double fixing (alternative-strong!)
C096	Wing bolt-hood rail to windscreen	J502	Wood rail-front of hood
	Clip-hood to body	J502A	Foam seal-fits on wood rail (optional)
C566A	Fixings for C566 (2 needed)	J503	Metal bar-rear of hood (inside fabric)
C928	Clip/bracket-windscreen to hood**	J504P	Finisher-hidem strip-pair
C928A	Screw/nut set for C928	J505A	Hidem strip-front of hood (black)*
F061	Nut for J291D (2BA)	J505D	Hidem strip-front of hood (beige)*
F152	Spring washer for J291D	J505F	Hidem strip-front of hood (tan)*
F950CP	Screw ¾"-polished s/steel RCSK pozi head s/t	J505M	Hidem strip-front of hood (grey)*
J009	Socket for front of hood rail (2 needed)	T031M	Hood frame assembly
J291A	Socket for 'Lift the dot' peg (6 needed)	T031MK	Fixing kit-hood frame
J291C	Nylon Washer for "L.T.D." peg	X885	Paint-hood frame(tan)500 ML tin brush or spray
J291D	Lift the dot peg-machine screw-tonneau and hood	(use s	synthetic thinners)
· ·	nt,6 rear)	XHP1	Aerosol paint-hood & sidescreen frame (tan)
	Lift the dot peg-self tapping-small tonneau		
· ·	n fitted on rear cockpit rail)		ard on 1600 & Mk II, useful on 1500!
J292	Turn button for tonneau/hood (2 needed)	* Include	ed when complete hood is purchased

J292A Socket for J292 (2 per car)

SIDESCREENS - see Page 46

Bonnet Fittings

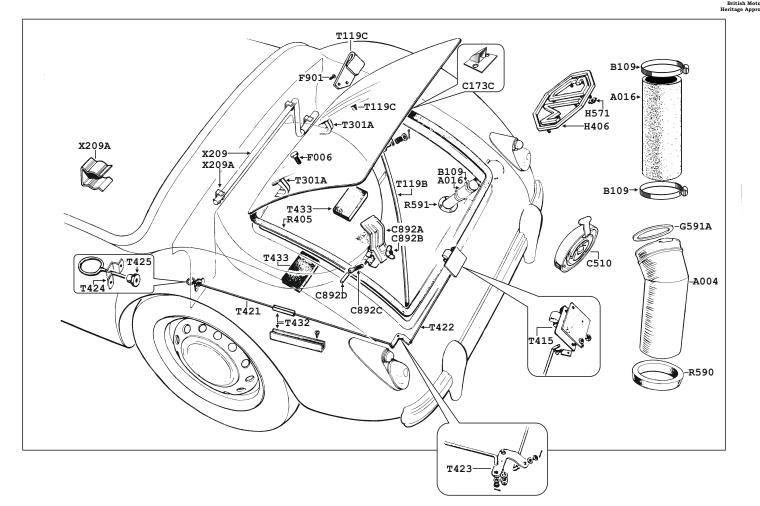
4



R169D	Buffer set (10)- bonnet	T328	Pivot-lever-bonnet release MGA
T300	Bracket-safety catch	T329	Spacer-pivot bonnet release MGA
T302	Safety catch bonnet	T331	Support-bonnet catch M/Z/W
T301A	Hinges-bonnet or boot (pair) MGA	T332	Slide-bonnet catch M/Z/W
T301B	Stay-bonnet MGA	T333	Plate-bonnet catch guide M/Z/W
T301BB	Spring - bonnet stay	T334	Spacer-bonnet catch M/Z/W
T301C	Clip-bonnet stay MGA	T335	Spring-bonnet catch MGA
T315	Rod-bonnet release-long MGA	T339	Bracket-bonnet striker pin MGA
T315A	Split pin-bonnet release	T340	Striker pin MGA
T316	Double spring washer-release rod	T341	Cup-bonnet striker pin MGA
T324	Spring-bonnet release rod MGA	T342	Spring-bonnet striker MGA
T325	Plate-bonnet release spring MGA	T343	Nut-bonnet striker pin MGA
T326	Rod-bonnet release rod-short MGA	T344	Screw-striker bracket bonnet MGA
T327	Crank/lever-bonnet release MGA	T425	Grommet-b/head release rod MGA




Rear Body & Fittings



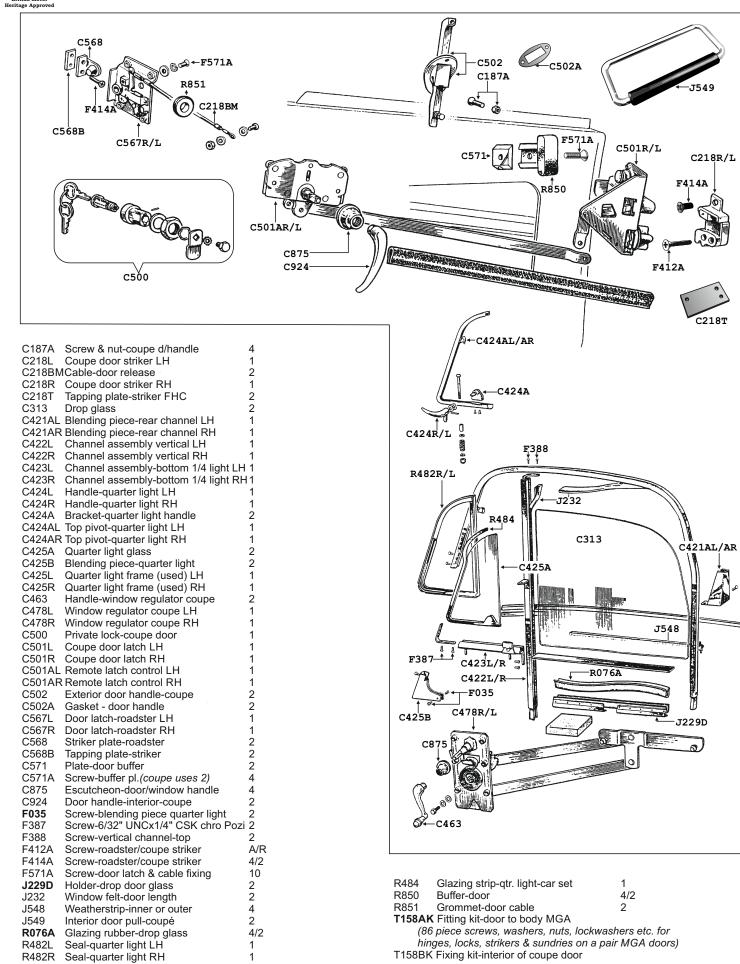
A004	Neck extension-fuel tank
A016	Hose-filler to tank
B109	Clip for above - (2 per car)
C173C	Striker plate-boot lid MGA
C510	Fuel filler cap
C892A	Clamp for spare wheel
C892B	Wing nut-spare wheel
C892C	Bolt-spare wheel clamp
C892D	Pin pivot-spare wheel clamp
F006	Screw-hexagonal cone point
F093	MGA fastener kit-electrical & sundry
(all s	screws, nuts, washers & sundries for
ele	ctrical parts, small brackets, cable
	mps, wiring harness clips, boot latch
ass	embly & dipswitch. Approx 400 items)
F901	Screw-boot stay clip - (2 per car)
G591A	Seal fuel cap
H406	MG Motif-boot lid (3 parts)
H571	Fixing clip for boot badge - (13 per car)
R405	Boot seal
R590	Grommet-fuel neck to body

R591 Seal-fuel neck to boot floor Stay-boot MGA T119B Clip-stay to lid MGA T119C T301A Hinges-boot lid (pr) T310 Plate-fuel tank seal T415 Boot latch assembly MGA Rod boot release-long MGA T421 T422 Rod boot release-short T423 Lever-boot release rod MGA T424 Guide-boot release rod MGA T425 Grommet-boot release rod MGA T432 Channel-boot release rod MGA T433 Felt pad-spare wheel MGA Wheel hammer (wire wheels) X208 X209 Starting handle X209A Clip-starting handle X309 Jack with handle assembly X309A Bag for jack assembly Tool roll (less tools) X310 X311 Pair of straps for tool roll



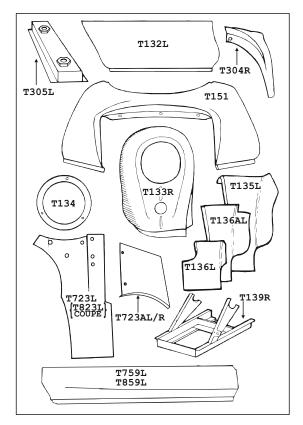
Doors MGA



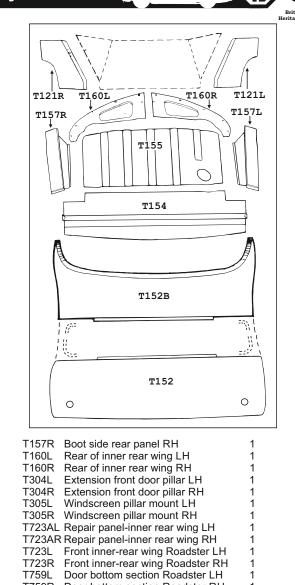




Repair Sections - Body MGA



T132RBottom section-front wing RHT133LHeadlamp/front section LHT133RHeadlamp/front section RHT134Support ring for headlampT135LFront of rear wing LHT135RFront of rear wing RHT136RLower rear wing 9" (230mm] LT136ALLower rear wing 9" (230mm) FT136ALLower rear wing 16" (407mm)T139LBattery cradle LHT139RBattery cradle RHT151Front shroud repair sectionT152RearT154BodyT155Boot	RH LH
TI55 Boot	_



T759R Door bottom section Roadster RH

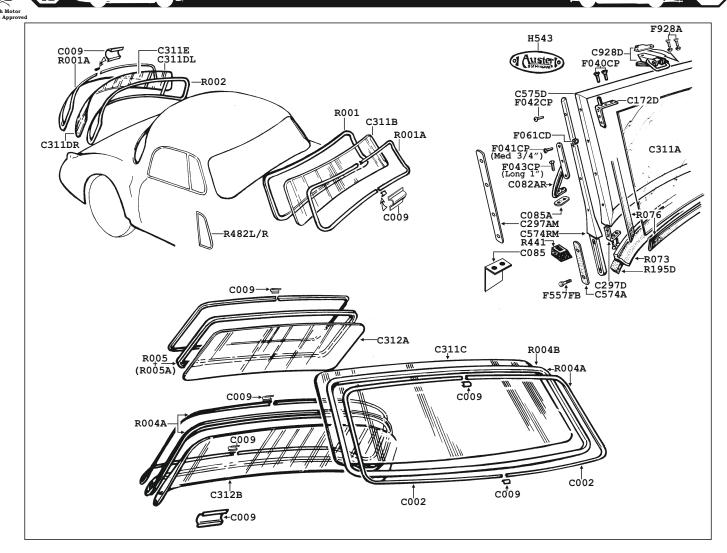
T823R Front inner-rear wing Coupe RH

T859L Door bottom section Coupe LH

Front inner-rear wing Coupe LH

T823L

Windscreens, Seals & Fittings



MGA ROADSTER

	ADSTER	
	Grab handle/support LH	1
	Grab handle/support RH	1
C085	Captive nut plate-grab handle	2
C085A	Packing-grab handle	AR
	Top corner bracket w/peg (pr 1)	1
	Screw/nut/washer set-w/screen	1
	kings for complete windscreen)	2
C297D	Bottom corner bracket	2
C297 AIVI	Tapping plate-windscreen frame	2 2 1
C311A C574A	Windscreen glass (laminated)	ÅR
	Packing-windscreen pillar Windscreen pillar LH	АК 1
	Windscreen pillar RH	1
C575D	Windscreen frame (4 pieces)	1
C928D	Clip-w/screen centre (1600+Mk 2)	1
F040CP	Chrome screw-2BA x 5/16"	6
F041CP	Chrome screw-2BA x 3/4"	ĂR
F042CP	Chrome screw-2BA x 5/8"	AR
F043CP	Chrome screw-2BA x 1"	2
F061CD	Chrome dome nut-grab handle	6
F557FB	Bolt-W/S mount	4
F928A	Screw+nutset-w/screen clip	1
H543	'Auster' nameplate for frame	1
R073	Draught excluder-screen base	1
R076	Glazing strip-glass to frame	1
R195D	Foam seal-w/s frame to body	2
R441	,	2
N44 I	Grommet-w/s pillar to body	2
MGA CO	UPE	

MGACOUPE				
C009	Chrome joint piece-w/s finisher			
C311B	Windscreen glass (laminated)			
	Rear quarter glass LH			
C311DR	Rear quarter glass RH			

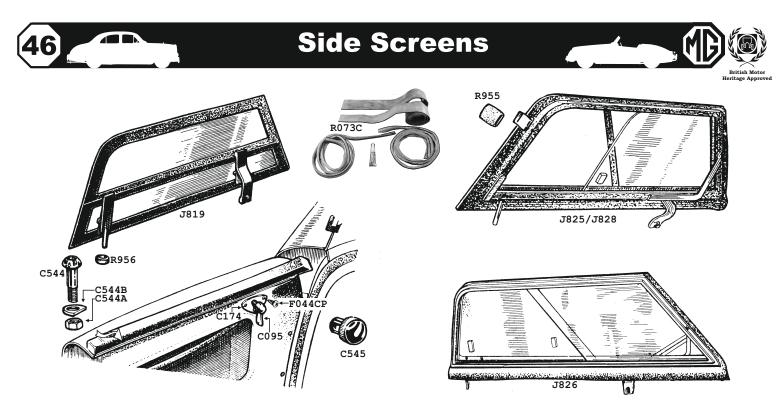
4 1 1

C311E R001 R001A R002 R482L R482R ** accept	Rear centre glass Seal-w/screen ** Plastic chrome insert-seal F/R Seal-rear glass ** Quarter vent window seal LH Quarter vent window seal RH s original chrome or R001A**	1 2 1 1
ZA-ZB, \	ARITONE & WOLSELEY	
C002	Finisher-chrome rear window	1
C009 C013	Chrome joint piece-W/screen trim	4
C311C	Windscreen glass-laminated	1
C312A	Rear window small ZA/B, W4/5	1
C312B	Rear window large ZB Varitone	1
R004A	Seal-windscreen with finisher	1
	les plastic chrome trim-will not acc al metal finisher.	ept
R004B Use t	Seal-w/screen for original trim his if your metal trim is sound.	1
R005 Acce	Seal-small rear window ZA/B ots original chrome trim only.	1
R005A Accel	Seal-rear window W4/5 ots original chrome trim only.	1
R004A Supp		1

FRONT QUARTER LIGHT SEALS FOR ZA/ZB, W4/44+15/50

4

(Produce	ed as separate sections, to be sealed when fitted)
R482AL	Curved seal-front quarter light Z/W LH
R482AR	Curved seal-front quarter light Z/W RH
R482B	Vertical seal-front quarter light Z/W RH/LH
R483A	Curved seal-rear quarter light Z/W RH/LH
R483B	Vertical seal-rear quarter light Z/W RH/LH



SIDESCREENS

We offer sidescreens for the MGA in three types. The early "flap" type were fitted as standard to all 1500 models, the sliding type being offered as an optional extra until 1959, when the flap type was discontinued, and the sliding type became standard. Aluminium sidescreens were intended to be used with the works hardtop, but many owners have used them with the folding hood although the fit is less than ideal. However, we now offer a modified type based on the original but designed for use with the hood.

J819 FLAP SIDESCREENS (vinyl covered)

J819 FL	AP SIDESCREENS (V	vinyl cov	ered)	SIDESC	REEN SUNDRIES
J819A	Black	J819M	Red	C095	Half wing nut-sidescreen (1500)
J819D	Beige	J819P	Grey	C174	Plate-sidescreen attachment
J819F	Tan		-	C544	Socket-sidescreen to door
				C544A	Nut for C544
<u>J825 SI</u>	LIDING SIDESCREENS	S (vinyl o	covered)	C544B	Washer for C544
J825A	Black	J825M	Red	C545	Knurled nut-sidescreen (1600)
J825D	Beige	J825P	Grey	F044CP	Screw for C174 (6 needed)
J825F	Tan		-	R073A	Seals-alloy sidescreens-early with bolt on retainer
				R073B	Seals-alloy sidescreens-late slide in seal
J826 ALUMINIUM SIDESCREENS - see above		R073C	Seal set - repro alloy side screens		
				R955	Rubber sleeve-sidescreen bracket (pair)
<u>J828 SI</u>	LIDING SIDESCREENS	S (canva	s covered)	R956	Rubber spacer-sidescreen peg
J828A	Black				
J828D	Beige				

J720 SIDESCREEN STOWAGE BAGS					
J720A	Black	J720F	Tan	J720P	Grey
J720D	Beige	J720M	Red	J720S	Green

	FASTENERS FOR STOWAGE BAGS
J293	Peg-double fixing (6 needed)
J291A	Socket for peg (6 needed)
J293A	Screw for J293 (12 Needed)





XHP1 Aerosol paint-tan-for hood & sidescreen frames



J044 Sun visor-tinted plexiglass MGA Roadster

SEATS, KITS AND RELATED PARTS MGA

Our quality range of MGA seats and cover kits have been copied from original factory patterns by our trimmer, using leather for wearing surfaces and vinyl for non-wearing surfaces as original.

SEAT FITTINGS AND SUNDRIES

ULAII	
J375L	Seat runner set complete (4-piece) LH
J375R	Seat runner set complete (4-piece) RH
J375D	Captive nut - floorboards -16 needed
J375DK	Fixing kit - runners & seats
J730	Base cushion for de-luxe seat LH or RH
J731	Back padding for de-luxe seat LH or RH
J731K	Strap set - de luxe seats
J732	Base foam-roadster or coupe LH or RH
J733	Back squab-roadster or coupe LH or RH
J733A	Frame-wood for backrest

J701 ROADSTER LEATHER SEAT COVERS (2 SEATS)

Second colour refers to piping

J701A Black/Black	J701AWBlack/White	J701P	Grey/Grey
J701AB Black/Blue	J701D Beige/Beige	J701S	Green/Green
J701AM Black/Red	J701M Red/Red	J701F	Tan/Tan

J703 COUPE LEATHER SEAT COVERS (2 SEATS)

Second colour refers to piping

J703A Black/Black	J703AWBlack/White	J703P	Grey/Grey
J703AB Black/Blue	J703D Beige/Beige	J703S	Green/Green
J703AM Black/Red	J703M Red/Red	J703F	Tan/Tan

J705 DE-LUXE LEATHER SEAT COVERS (2 SEATS)

Second colour refers to piping

J705A Black/Black	J705AWBlack/White	J705P	Grey/Grey
J705AB Black/Blue	J705D Beige/Beige	J705S	Green/Green
J705AM Black/Red	J705M Red/Red	J705F	Tan/Tan

J707/J708/J709 ARMREST-LEATHER & PADDING-STITCHED TO CARPET

J750

J754 J758

Second colour refers to piping, third to carpet

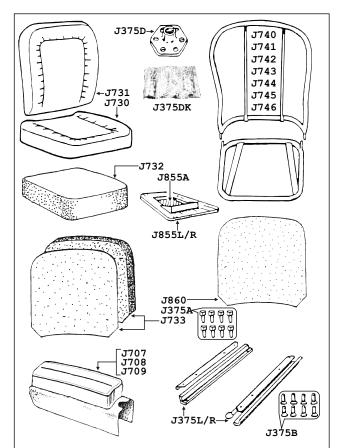
J703

- J707A Black/Black/Black J707AB Black/Blue/Black J707AM Black/Red/Black J707AWBlack/White/Black J707D Black/Beige/Black Tan/Tan/Black .1707F J707M Red/Red/Black J707P Grey/Grey/Black Green/Green/Black J707S J708A Black/Black/Grey J708AB Black/Blue/Grey
- J708AM Black/Red/Grey J708AW Black/White/Grey J708M Red/Red/Grey J708P Grey/Grey/Grey J708S Green/Green/Grey J709A Black/Black/Red J709AM Black/Red/Red J709AW Black/White/Red J709M Red/Red/Red J709P Grey/Grey/Red

01

705

J740 Frame assembly-bare for de-luxe seat LH J741 Frame assembly-bare for de-luxe seat RH J742 Frame assembly-bare for coupe seat RH Frame assembly-bare for coupe seat LH J743 J745 Frame assembly-bare for roadster seat LH J746 Frame assembly-bare for roadster seat RH J855A Metal colander - seat base - 2 needed J855L Seat base assembly incl mesh for roadster or coupe LH J855R Seat base assembly incl mesh for roadster or coupe RH J860 Back board-roadster or coupe LH or RH



J750 SEATS COMPLETE-LEATHER (PAIR) ROADSTER Second colour refers to piping



J754 SEATS COMPLETE-LEATHER (PAIR) COUPE

Second colour refers to piping

J754A Black/Black	J754AWBlack/White	J754P	Grey/Grey
J754AB Black/Blue	J754D Beige/Beige	J754S	Green/Green
J754AM Black/Red	J754M Red/Red	J754F	Tan/Tan

J758 DE-LUXE SEATS COMPLETE-LEATHER (PAIR)

Owing to demand for high quality seats offering greater comfort and support, we have reproduced this original factory option. Featuring revised frames with reshaped seats and backrest, they are suitable for Roadster or Coupe. With all wearing surfaces in leather as original, these seats will give your classic MGA that extra edge of quality.

J758A	Black/Black	J758AW	/Black/White	J758M	Red/Red
			0 0		Grey/Grey
J758AM	Black/Red	J758F	Tan/Tan	J758S	Green/Green

Preserve your leather seats with Hide Food - exposure to air and sun will cause leather to lose its suppleness - also helps to repel stains and moisture.

X883 Hide Food for Leather 11oz Jar

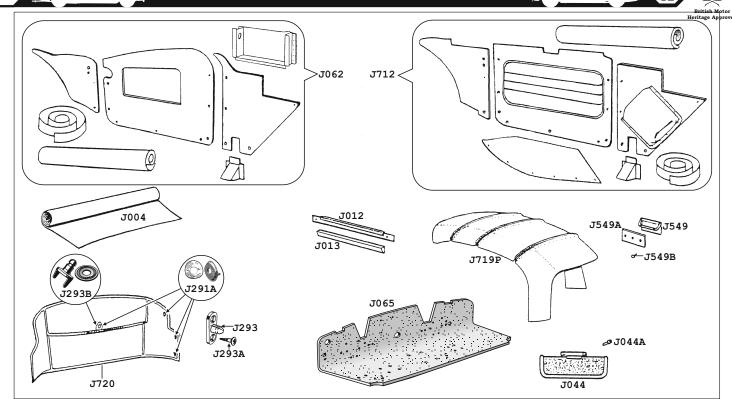


Grey/Grey

Tan/Tan

Green/Green

Interior Panel Kits & Sundries MGA



GUIDE TO INTERIOR COLOURS ON MGA

The following information is offered as a guide for MGA owners wishing to know which colour combinations were original for their model. However, we offer a more extensive range of colour combinations owing to popular demand, in all three seat types as many owners have a personal preference that may differ from original specification. (Second colour shown refers to piping).

<u>1500</u>	<u>1500</u>
Green/Green	Black/Blue*
Grey/Grey	Black/Red
Black/Green	Black/White
Black/Grey**	
Roadster only **	Coupe only *

1600 Black/Blue Black/Red Black/White Beige/Beige

1600 Mk 2 Black/Blue* Black/Red Black/White Beige/Beige

ROADSTER

This set comprises of panels for front footwell, main door panels with assembled door pockets and rear wheel arch panels, all covered in quality vinyl leather cloth. All piping and materials for covering cockpit trim rails and dashboard where applicable is provided, also matching leather for door top rails and rear cockpit corners as original. A full set of fixing screws and washers is also supplied.

COUPE

All covering panels are included, comprising of front footwell panels with attached map pockets, door panels with pleated centre, rear wheel arch panels with fillet, and rear shelf. Leather cloth is included for covering dashboard and trim rails plus all piping. A full set of fixing screws and washers is also supplied.

Please use the following numbers for colours as set out below. Second colour shown refers to piping.

JU02 NO	ADSTER INTERIC	RKIIS							
J062A	Black/Black	J062AM	Black/Red	J062D	Beige/Beige	J062P	Grey/Grey	J062F	Tan/Tan
J062AB	Black/Blue	J062AW	Black/White	J062M	Red/Red	J062S	Green/Green	J062K	Fixing kit - interior
									0
J712 CO		TS							
J712A	Black/Black	J712AM	Black/Red	J712D	Beige/Beige	J712P	Grey/Grey	J712F	Tan/Tan
J712AB	Black/Blue	J712AW	Black/White	J712M	Red/Red	J712S	Green/Green		
1720 615						FAOTEN			
J/20 SIL	DESCREEN STOW	AGE BAG	5			FASIEN	ERS FOR STOWA	GE BAG	is
J720 SIL J720A	Black	J720M	Red	J720S	Green	<u>FASTEN</u> J291A	Socket for peg	(7 neede	
	Black		Red	J720S J720F	Green Tan	J291A	Socket for peg	(7 neede	ed)
J720A		J720M				J291A J293	Socket for peg Peg-double fixing	(7 neede (6 neede	ed) ed)
J720A	Black	J720M	Red			J291A J293 J293A	Socket for peg Peg-double fixing Screw for J293	(7 neede (6 neede (12 need	ed) ed)
J720A	Black	J720M	Red			J291A J293	Socket for peg Peg-double fixing	(7 neede (6 neede (12 need	ed) ed)
J720A J720D	Black	J720M J720P	Red Grey			J291A J293 J293A	Socket for peg Peg-double fixing Screw for J293	(7 neede (6 neede (12 need	ed) ed)
J720A J720D	Black Beige	J720M J720P	Red Grey			J291A J293 J293A	Socket for peg Peg-double fixing Screw for J293	(7 neede (6 neede (12 need een bag	ed) ed)

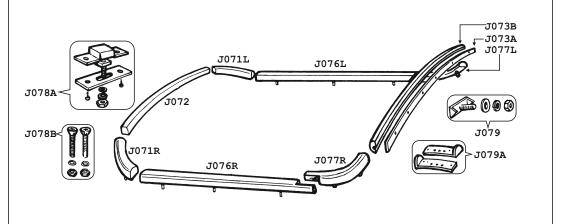
J065 PAD-UNDER DASH Only original on Coupe. Can also be fitted to Roadsters to reduce heat and noise.

J719P HEADLINING KIT FOR COUPE

SUNDRIES

SUNDI			
F080	Screw set-roadster panel kit	J062K	Kit-interior screws & washers (Roadster)
J 012	Metal stiffener-door panel	J549	Interior door pull-Coupe
J013	Wood spacer-door panel	J549A	Fixing plate-door pull-Coupe
J044	Sun Visor-Coupe	J549B	Screw-door pull-Coupe
J044A	Screw-sun visor		

Interior Sundries 8 Cockpit




COCKPIT CAPPINGS FOR ROADSTER-UNCOVERED

- J071L Rear corner behind door-alloy LH
- J071R Rear corner behind door-alloy RH
- J072 Rear capping rail-wood J073A
- Dashboard rail-wood section J073B
- Rubber strip-dashboard rail
- J076L Door rail-wood section LH
- J076R Door rail-wood section RH

J077L J077R J078A J078B 1079 J079A

Front corner (alloy) for door rail LH Front corner (alloy) for door rail RH Fastener-door/rear cockpit rails (9 needed) Screw/nut-rear corner/door rails (6 needed) "T" Bolt-dashboard rail (6 needed) End Pieces for dashboard rail (pair)



J711 COVERING AND PIPING KITS FOR COCKPIT CAPPINGS

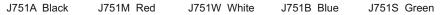
Contains vinyl and leather for covering of one car set of cockpit cappings. Door rails and rear corners are covered in leather, the remainder in vinyl. Not required when complete interior kits are ordered.

J711A Black/Black	J711AM Black/Red	J711D Beige/Beige	J711P Grey/Grey	J711F Tan/Tan
J711AB Black/Blue	J711AW Black/White	J711M Red/Red	J711S Green/Green	

J719P- HEADLINING KIT FOR COUPE Not Illustrated

J751 INTERIOR PIPING KITS ROADSTER (NOT INCLUDING SEAT PIPING)

These kits are only needed when replacing worn piping on existing trim as they are included in interior trim kits and covering and piping kits.



APERTURE SEAL - MGA Sold per metre - Roadster 4m per car, Coupé 8m per car Original door aperture seals were produced as coloured furflex with rubber seal already attached. These are now supplied separately as two items:

'Ramsey' seal - black rubber J557R and the furflex seal in a number of different colours:

J558A	Black	J558F	Tan
J558B	Blue	J558L	Maroon
J558D	Beige	J558P	Grey
J558E	Apple green	J558S	Suede green

Clips are available if required for holding Ramsey seal in place: (pack of 10) J557C

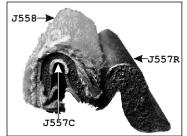
C010 Cap set of 4 - chrome - aperture seal

C010A Screw set - aperture seal ends







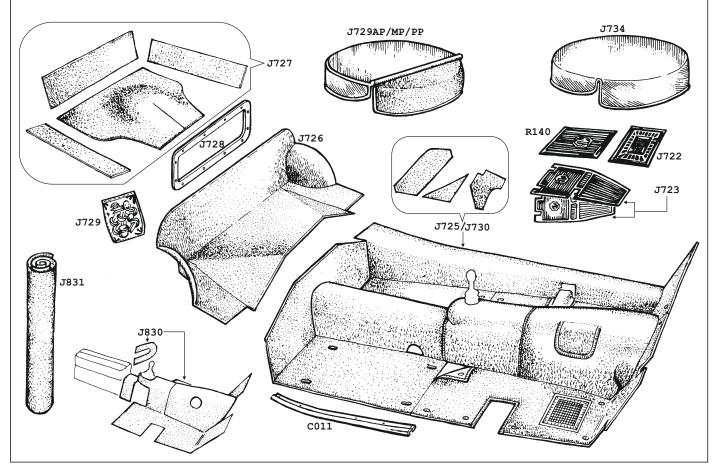


J751

Cross section of original door seal

J076CL Capping rail door top MGA FHC LH J076CR Capping rail door top MGA FHC RH Rear cockpit capping (pair) MGA FHC J076D J076E Capping rear shelf early MGA FHC J076F Capping rear shelf late MGA FHC

Carpets - MGA



CARPET SETS AND SPARE WHEEL COVERS

As the original "Karvel" carpet was discontinued many years ago. We offer a material which is very close in appearance to the original, and is extremely durable.

ALL CARPET SETS INCLUDE FASTENER SOCKETS, BUT NOT PEGS-SEE BELOW UNDER SEPARATE FASTENERS

NOTE ON ORIGINALITY: ALL ROADSTERS HAD BLACK CARPETS, ALL COUPE MODELS HAD GREY, RED IS A NON ORIGINAL OPTION.

<u>J725/J7</u>	30 MAIN	CARPET	S SETS	(floor/sills	/tunnel)	SUNDR	IES
J725A	Black	RHD	J730A	Black	LHD	C011	Finisher set-carpet edge-Coupe
J725M	Red	RHD	J730M	Red	LHD	J722	Rubber mat-as original (not in carpet sets)
J725P	Grey	RHD	J730P	Grey	LHD	J723	Pair of heavy duty rubber floor mats
J725T L	NDERFE	LT KIT-ca	rpet set l	MGA		J830	Felt kit for gearbox carpet
			•		antion on Doodstor)	J831	Carpet underfelt per metre (optional)
-		EI SEI	<u>s</u> (stanuaru	on Coupe,	option on Roadster)	R140	Rubber mat with "MG" Motif (optional)
J726A	Black					SEPAR	ATE FASTENERS FOR CARPETS
J726M	Red					J291	Lift-the-dot peg woodscrew (12 needed)
J726P	Grey					J291M	Lift-the-dot peg mach. screw (4 needed)
-	ARPET S	SETS (op	tional extra	<u>a)</u>		J291A	Socket- lift-the-dot pegs (16 needed)
J727A	Black					J291B	Nut for J291M
J727M	Red					J294	Carpet Prong & Plate (optional non-original fixing)
J727P	Grey					J295	Stud - Carpet to Floor (optional non-original fixing)
						F152	Washer for J291M

SPARE WHEEL COVERS

All Coupe versions of 1600 and Mk II models had the spare wheel stored entirely in the boot and not protruding into the rear cockpit. The spare wheel cover on these models was therefore made entirely of grey PVC felt J729MP Grey PVC felt/red carpet (optional)

J729PP

J734


J728	Frame-spare whee	l cover support
------	------------------	-----------------

- J729 Rivet set for attachment of above
- J729AP Grey PVC felt/black carpet-all Roadsters

OVERMATS

Overmats 2pc LHD Blk/Blk J723AA J723AG Overmats 2pc LHD Blk/Green J723AH Overmats 2pc LHD Blk/Blue J723AM Overmats 2pc LHD Blk/Red J723AP Overmats 2pc LHD Blk/Grey Overmats 2pc LHD Grey/Blk J723PA Overmats 2pc LHD Grey/Green J723PG J723PH Overmats 2pc LHD Grey/Blue J723PM Overmats 2pc LHD Grey/Red J723PP Overmats 2pc LHD Grey/Grey

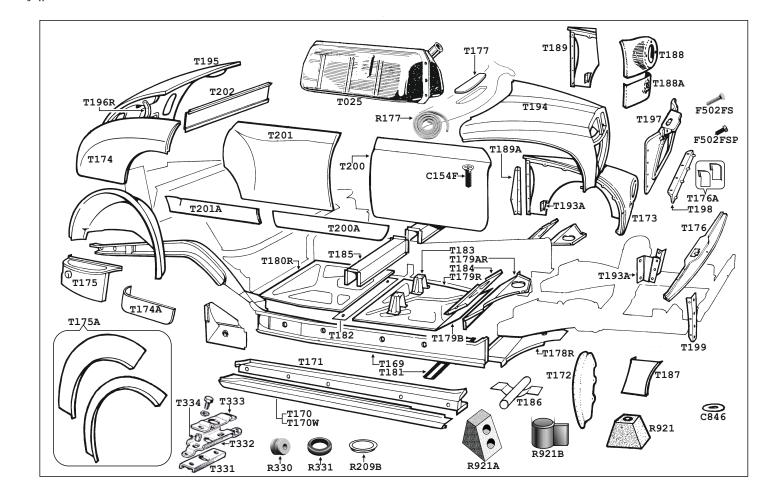
J724AA Overmats 2pc RHD Blk/Blk Overmats 2pc RHD Blk/Green J724AG J724AH Overmats 2pc RHD Blk/Blue J724AM Overmats 2pc RHD Blk/Red Overmats 2pc RHD Blk/Grey J724AP Overmats 2pc RHD Grey/Blk J724PA Overmats 2pc RHD Grey/Green J724PG J724PH Overmats 2pc RHD Grey/Blue J724PM Overmats 2pc RHD Grey/Red J724PP Overmats 2pc RHD Grey/Grey



Grey PVC felt/grey carpet-1500 Coupe

Grey PVC felt-all 1600 and Mk 2 Coupe

Bodyshell ZA/ZB



- * C154F Screw-front door hinge-small
- * C846 Large washer-wing mounting bolts
- F502FS Bolt-wing to body (26) or
- F502FSP Bolt pointed-wing to body
- R177 Seal-scuttle vent
- R209B Rubber plug-tunnel access
- R288A Grommet set-bulkhead
- R330 Grommet-bonnet release rod
- Grommet-bulkhead drain tubes (2 per car) R331
- Rubber buffer-top of wing (2 per car) R921
- R921A Wedges-pr-bonnet centering
- R921B Buffer - Bonnet T/Cam Coupe, W4/44, ZA, ZBV
- Seal-front wing to splash plate (replacement) * R950
- T025 Fuel tank ZA/ŽB/W4/W5
- ***** T169 Body side member RH or LH
- T170 Outer door sill complete with door shut RH or LH
- * T171 Inner door sill complete RH or LH
- * T172 Inner splash plate for front wing RH or LH
- T173 Front wing RH or LH
- * T174 Rear wing outer skin RH or LH
- Repair section-rear wing-lower RH or LH TI74A
- * T175 Rear wing inner section (below boot side) RH or LH
- T175A Repair set-inner and outer skin-rear wheel arch RH or LH T176 Front valance
- End caps-front valance ZB Pr T176A
- ***** T177 Top panel for air intake
- * T177A Air intake complete less mesh
- ***** T178 Front underfloor extension panel RH or LH
- *****T179 Centre floor section RH or LH
- * T179A Front ramp plate RH or LH
- Rear floor section RH or LH *T180
- Stiffener channel set (under floor) RH or LH * T181
- * T182 Centre floor closing panel RH or LH

- *T183 Bracket for seat runners
- *****T184 Stiffener-front ramp plate RH or LH
- *****T185 Channel section RH or LH
- T186 Jacking point assembly (ZB only)
- Repair section-front wing lower RH or LH T187

- *T188 Repair section-headlamp surround RH or LH
- T188A Repair section-sidelamp surround
- T189 Repair section-rear of front wing RH or LH
- *T189A Bracket-front wing to body RH or LH
- Bracket-baffle plate to wing RH or LH *T193A
- T194 Bonnet assembly T195 Boot lid assembly
- *T196 Boot hinge assembly RH or LH
- T197
- Radiator support assembly RH or LH Bracket-lower-radiator support T198
- Bracket-side-radiator RH or LH T199
- *T200 Door skin-front RH or LH
- T200A Lower door skin front RH or LH
- T201 Door skin-rear RH or LH
- T201A Lower door skin rear RH or LH
- Lower rear panel *T202
- *T203 Boot floor assembly (not illustrated)

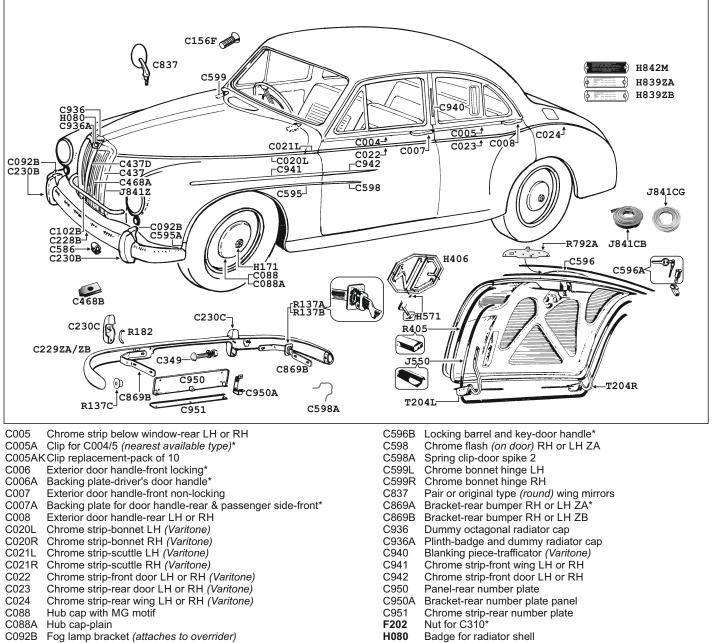
PANELS FOR WOLSELEY 4/44 AND 15/50 ONLY

Outer door sill complete with door shut RH or LH T170W

BONNET CATCH FITTINGS

- T331 Support-bonnet catch M/Z/W
- T332 Slide-bonnet catch M/Z/W T333
- Plate-bonnet catch guide M/Z/W T334 Spacer-bonnet catch M/Z/W
- * = Suitable for Wolseley 4/44 and 15/50 models

Chrome & Body Sundries ZA/ZB



- C092B Fog lamp bracket (attaches to overrider)
- C102B Badge bar
- C156F Screw-bonnet hinge
- C228B Front bumper-used
- C228SS Bumper set front & rear with overriders-stainless steel C229ZA Rear bumper-used ZA
- C229ZB Rear bumper-used ZB
- C230B Overrider-front
- C230C Overrider-rear RH or LH
- C310 Fixing plate-chrome strips-ZB Varitone + ZA front wing strip (C595) C349 Bumper bolt
- C437 Radiator shell and grille
- C437D Centre bar for radiator shell C468A Chrome grille slat-RH or LH
- C468B Clip-radiator grille slat to frame
- C573ZA Chrome screw for C595A ZA* C586 Badge clip-attaches to badge bar
- C595 Strip for front wing ZA
- C595A Finisher for bumper to wing strip-LH or RH ZA
- C596 Cover for number plate/boot catch
- C596A Locking barrel and key-boot

NB Clips for

C004 = C005AK x 2 (pks 10) C005 = C005AK x 2 (pks 10) C020 = C005AK x 7 + C310 x 2 (per side)



C022 = C005AK x 5 (per side) C023 = C005AK x 5 + C310 x 2 (per side) (per side) C024 = C005AK x 12

MG motif for hub cap

Fixing clip-boot badge (13 per car)

Finisher strip-boot edge surround

R137A Grommet-rear bumper bracket to body ZA

Overrider seating rubber (8 per car)

Grommet-rear bumper bracket to body ZB

Grommet-rear bumper to wing (4 per car)

Piping (black) radiator shell

Rubber seal-boot lid + R195

Pad-number plate lamp cover

Boot hinge LH ZA/ZB/W4/W5

Boot hinge RH ZA/ZB/W4/W5

3piece boot badge

J841CB Piping-grille/valance-black

J841CG Piping-grille/valance-green

H839ZA Guarantee plate ZA

H839ZB Guarantee plate ZB H842M Patents plate ZA/B

H171

H406

H571

J550

J841B

R137B

R137C

R182

R405

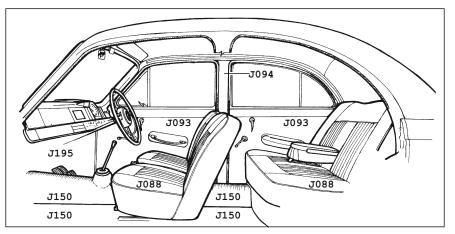
R792A

T204L

T204R

* = Not illustrated

Upholstery - ZA, ZB, W4/44 & 15/50



J088D	Seat kit front & rear beige ZA/B
J088F	Seat kit front & rear tan ZA/B
J088L	Seat kit front & rear maroon ZA/B
J088P	Seat kit front & rear grey ZA/B
J088S	Seat kit front & rear suede green ZA/B
J093D	Door panels beige set 4 ZA/B
J093F	Door panels tan set 4 ZA/B
J093L	Door panels maroon set 4 ZA/B
J093P	Door panels grey set 4 ZA/B
J093S	Door panels suede green set 4 ZA/B
J094D	Covers 'B' post panels beige Z
J094F	Covers 'B' post panels tan Z
J094L	Covers 'B' post panels maroon Z
J094P	Covers 'B' post panels grey Z
J094S	Covers 'B' post panels green Z
J096D	Parcel shelf beige Z (behind rear seat)
J096F	Parcel shelf tan Z (behind rear seat)
J096L	Parcel shelf maroon Z (behind rear seat)
J096P	Parcel shelf grey Z (behind rear seat)
J097A	Covers-door armrest (<i>pr</i>) black Z
J097D	Covers-door armrest (<i>pr</i>) beige Z
J097F	Covers-door armrest (<i>pr</i>) tan Z
J097L	Covers-door armrest (<i>pr</i>) maroon Z
J097P	Covers-door armrest (<i>pr</i>) grey Z
J097S	Covers-door armrest (<i>pr</i>) suede green Z
J148AD	Overmats 2 piece black/beige W4
J148AF	Overmats 2 piece black/tan W4
J148AL	Overmats 2 piece black/maroon W4
J148AP	Overmats 2 piece black/grey W4
J148AS	Overmats 2 piece black/green W4
J149AD	Overmats 2 piece black/beige Z
J149AF	Overmats 2 piece black/tan Z
J149AL	Overmats 2 piece black/maroon Z
J149AP	Overmats 2 piece black/grey Z
J149AS	Overmats 2 piece black/green Z
J150A	Carpet set black ZA/B
J150D	Carpet set beige ZA/B
J150L	Carpet set maroon ZA/B

J150P	Carpet set grey ZA/B
J150S	Carpet set pine green ZA/B
J151A	Carpet set black W4/5
J151AA	Carpet set black W4/5 auto
J151L	Carpet set maroon W4/5
J151LA	Carpet set maroon W4/5 auto
J151P	Carpet set grey W4/5
J151PA	Carpet set grey W4/5 auto
J151SA	Carpet set green W4/5
J151SA	Carpet set green W4/5
J152	Spare wheel cover black Z/W <i>(optional extra)</i>
J153	Boot liner set 5 piece Z
J154	Floor mat-boot Z/W
J170	Hardura felt black metre (for soundproofing)
J195D	Kick panels (<i>pr</i>) beige ZA
J195F	Kick panels (<i>pr</i>) tan ZA
J195L	Kick panels (<i>pr</i>) maroon ZA
J195P	Kick panels (<i>pr</i>) grey ZA
J195S	Kick panels (<i>pr</i>) suede green ZA
J196A	Kick panels (<i>set 4</i>) black ZB
J196D	Kick panels (<i>set 4</i>) beige ZB
J196F	Kick panels (<i>set 4</i>) tan ZB
J196L	Kick panels (<i>set 4</i>) maroon ZB
J196P	Kick panels (<i>set 4</i>) grey ZB
J196S	Kick panels (<i>set 4</i>) suede green ZB
J549AX J549D J549DX J549L J549LX J549P J549PX J549PX J549S J549SX	Cord door pull- black Z exu* Cord door pull- beige repro Z Cord door pull- beige Z exu* Cord door pull- maroon repro Z Cord door pull- maroon Z exu* Cord door pull- grey repro Z Cord door pull- grey repro Z Cord door pull- green repro Z Cord door pull- green Z exu*

Repro door pulls have different mounting plates and require at least one new hole to be drilled.

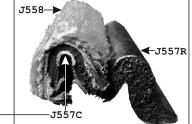
J549W Door pull-interior W4/44 used

A

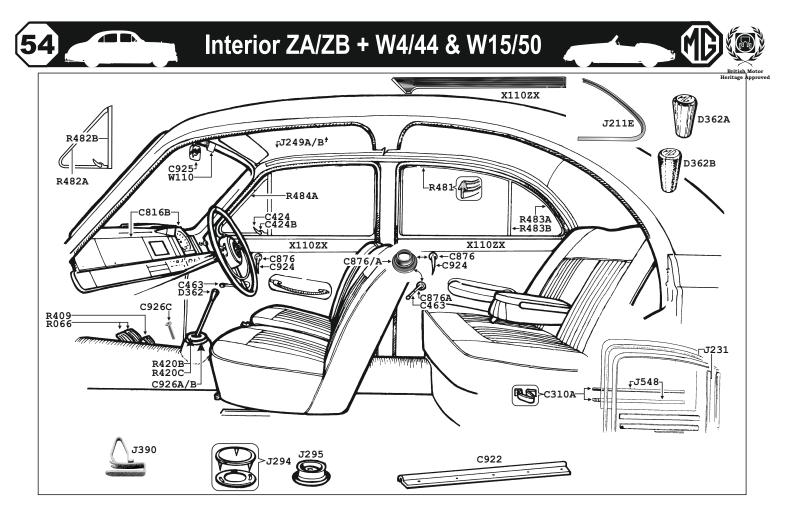
APERTURE SEAL - ZA/ZB, W4/44 &15/50 Sold per metre-colours as listed. Rubber seal J557R is fitted before coloured aperture edge trim, using clips J557C if required (in some cases this is not needed) Original door aperture seals were produced as coloured furflex with rubber seal already attached. These are now supplied separately as two items: J557R 'Ramsey' seal - black rubber (14m per car)

and the furflex seal in a number of different colours:			
J558A	Black	J558F	Tan
J558B	Blue	J558L	Maroon
J558D	Beige	J558P	Grey
J558E	Apple green	J558S	Suede green

Also 'woven' style as fitted to Wolseleys: J558WA Black J558WM Red J558WP Grey



Cross section of original door seal



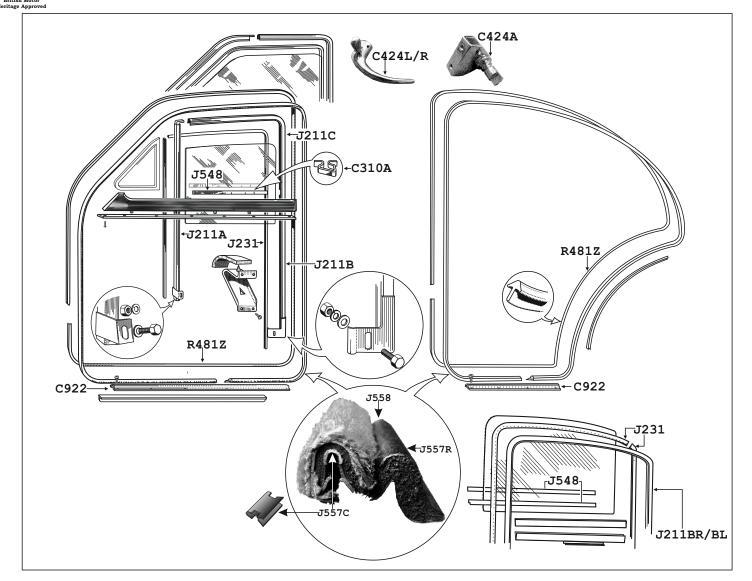
J249B J294	Headlining kit - plastic <i>(late cars)</i> Carpet fastener <i>(on carpet)</i>
J295	Carpet stud (on floor)
J390	Door and trim panel clip
R066	Pad - brake or clutch pedal
R409	Pad - throttle pedal (ZA only)
R420B	Rubber gaiter - gear lever - round
R420C	Rubber gaiter - gear lever - oval
W110	Clock surround/support
X112ZX	Parcel tray wood capping Z Ex
X113ZX	'A' post wood trims (pr) Z Ex
X114ZX	Top bar wood windscreen Z Ex
X155X	Dashboard recon RHD ZA Exu
X156X	Dashboard recon RHD ZB Exu
X110ZX	Door cappings (4) - wood - reconditioning service

QUARTER LIGHT SEAL

(Produced as separate sec			
R482AL	Curved seal - from		
R482AR	Curved seal - from		
R482B	Vertical seal - fro		
R483A	Curved seal - rea		
R483B	Vertical seal - rea		
R484A	Glazing strip - qu		



Door Seals & Related Items ZA/B W4/W5




- C310A Clip-weatherstrip
- C424L Handle-1/4 light LH C424R Handle-1/4 light RH
- C424A Pivot 1/4 light handle Finisher carpet-door seal (cut to length) C922
- J211AL Window channel-front-straight LH
- J211AR Window channel-front-straight RH
- J211BL Window channel-rear-straight LH
- stainless J211BR Window channel-rear-straight RH
- J211CL Window channel-front- curved LH
- J211CR Window channel-front- curved RH
- Window flex channel (per door) J231

J548 Weather strip-door 20" (8 per car) <u>APERTURE SEAL</u> - ZA/ZB, W4/44 &15/50 Sold per metre-colours as listed. Rubber seal J557R is fitted before coloured aperture edge trim, using clips J557C if required (in some cases this is not needed) Original door aperture seals were produced as coloured furflex with rubber seal

already attached. These are now supplied separately as two items: 'Ramsey' seal - black rubber J557R

and the furflex seal in a number of different colours:



J557C Clip-aperture seal (pk 10) Ramsey sponge seal (metre) J557R J558A Aperture seal-Plush Black (metre) J558B Aperture seal-Plush Blue (metre) J558D Aperture seal-Plush Beige (metre) Aperture seal-Plush Green (metre) J558E Aperture seal-Plush Tan (metre) J558F Aperture seal-Plush Maroon (metre) J558I Aperture seal-Plush Red (metre) J558M Aperture seal-Plush Grey (metre) J558P J558WA Aperture seal-Woven Black (metre)* J558WMAperture seal-Woven Red (metre) J558WPAperture seal-Woven Grey (metre)* Aperture seal-Plush Suede Green (metre) J558S R481Z Seal-door edge

For Wolseley 4/44 & 15/50

Aperture seal & Ramsey sponge seal sold per metre -14 metres required per car



Door Hardware Etc W4/5 & Z/W



C008r C006 F402C→ 0000 E 000 .000 C486R 2006A COÔ7A -F414A C486R C483RR C483FR \Box C876) \bigcirc C92 ć1[']57 C924 _J549 0 0 \bigcirc J097 **9** C463 C007 C007A

C006ABackplate-locking dr handle ZW1C007Door handle-non-locking fr Z/W1C007APlate-non-lock door handle ZW3C008LDoor handle-rear LH ZW1C008RDoor handle-rear LH ZW1C008RDoor handle-rear RH ZW1C157Screw-door striker8C463Handle-window winder ZA/B2C463WHandle-win winder (used) W4/52/4C480LWindow regulator-LH fr ZA/B ex1C481RWindow regulator-RH fr ZA/B ex1C483FLDoor lock+remote assy LHF Z1C483FLW Dr lock+remote Assy RHF Z1C483FRDoor lock+remote assy LHF Z1C483FRDoor lock+remote assy LHR ZW11C483RRDoor lock+remote assy LHR ZW11C483RLDoor lock+remote assy RHR ZW11C483RLDoor striker front+rear LH ZW2C486RDoor striker front+rear RH ZW2C486RDoor striker front+rear RH ZW2	C006	Door handle-locking front ZW	1
C007APlate-non-lock door handle ZW3C008LDoor handle-rear LH ZW1C008RDoor handle-rear RH ZW1C157Screw-door striker8C463Handle-window winder ZA/B2C463WHandle-win winder (used) W4/52/4C480LWindow regulator-LH fr ZA/B ex 1C481RWindow regulator-RHR TZA/B ex 1C481LWindow regulator-RH fr ZA/B ex 1C483FLDoor lock+remote assy LHF ZC483FLWDor lock+remote assy LHF ZC483FRWDr lock+remote assy RHF Z1C483FRWDr lock+remote assy RHF Z1C483FRWDr lock+remote assy RHF Z1C483FRDoor lock+remote assy RHF Z1C483FRDoor lock+remote assy RHF Z1C483FRDoor lock+remote assy RHF Z1C483RRDoor lock+remote assy RHR ZW12C486RDoor striker front+rear LH ZW2C486RDoor striker front+rear RH ZW2	C006A	Backplate-locking dr handle ZW	1
C008LDoor handle-rear LH ZW1C008RDoor handle-rear RH ZW1C157Screw-door striker8C463Handle-window winder ZA/B2C463WHandle-win winder (used) W4/52/4C480LWindow regulator-LH fr ZA/B ex 1C480RWindow regulator-RH fr ZA/B ex 1C481LWindow regulator-LHR ZA/B ex 1C481RWindow regulator-LHR ZA/B ex 1C483FLDoor lock+remote assy LHF ZC483FLW Dr lock+remote assy LHF Z1C483FRDoor lock+remote assy RHF ZC483FRDoor lock+remote assy RHF ZC483RLDoor lock+remote assy RHF ZC483RRDoor lock+remote assy RHR ZW1C486LDoor striker front+rear LH ZWC486RDoor striker front+rear RH ZW	C007	Door handle-non-locking fr Z/W	1
C008RDoor handle-rear RH ZW1C157Screw-door striker8C463Handle-window winder ZA/B2C463WHandle-win winder (used) W4/52/4C480WWindow regulator-LH fr ZA/B ex1C480RWindow regulator-RH fr ZA/B ex1C481RWindow regulator-RHR ZA/B ex1C483FLDoor lock+remote assy LHF Z1C483FLWDr lock+remote assy RHF Z1C483FRDoor lock+remote assy RHF Z1C483FRDoor lock+remote assy RHF Z1C483FRDoor lock+remote assy RHF Z1C483FRDoor lock+remote assy RHF Z1C483RRDoor lock+remote assy RHF Z1C483RRDoor lock+remote assy RHF Z1C483RRDoor lock+remote assy RHF Z1C483RRDoor lock+remote assy RHF Z1C486RDoor striker front+rear LH ZW2C486RDoor striker front+rear RH ZW2	C007A	Plate-non-lock door handle ZW	3
C157Screw-door striker8C463Handle-window winder ZA/B2C463WHandle-win winder (used) W4/52/4C480WWindow regulator-LH fr ZA/B ex1C480RWindow regulator-RH fr ZA/B ex1C481RWindow regulator-RHR ZA/B ex1C483FLDoor lock+remote assy LHF Z1C483FRDoor lock+remote assy LHF Z1C483FRDoor lock+remote assy LHF Z1C483FRDoor lock+remote assy LHF Z1C483FRDoor lock+remote assy LHR ZW11C483RLDoor lock+remote assy LHR ZW11C483RRDoor lock+remote assy RHR ZW11C486LDoor striker front+rear LH ZW2C486RDoor striker front+rear RH ZW2	C008L	Door handle-rear LH ZW	1
C463Handle-window winder ZA/B2C463WHandle-win winder (used) W4/52/4C480LWindow regulator-LH fr ZA/B ex1C480RWindow regulator-RH fr ZA/B ex1C481LWindow regulator-LHRZA/B exC481RWindow regulator-RHR ZA/B ex1C483FLDoor lock+remote assy LHF Z1C483FRDoor lock+remote L/H fr (used) W1C483FRWDr lock+remote R/H fr (used) W1C483RLDoor lock+remote assy LHR ZW1C483RRDoor lock+remote assy LHR ZW1C483RRDoor lock+remote assy RHR ZW1C486LDoor striker front+rear LH ZW2C486RDoor striker front+rear RH ZW2	C008R	Door handle-rear RH ZW	1
C463WHandle-win winder (used) W4/52/4C480LWindow regulator-LH fr ZA/B ex1C480RWindow regulator-RH fr ZA/B ex1C481LWindow regulator-LHRZA/B exC481RWindow regulator-RHR ZA/B ex1C483FLDoor lock+remote assy LHF Z1C483FRW Dr lock+remote L/H fr (used) W1C483FRWDr lock+remote R/H fr (used) W1C483RRDoor lock+remote assy LHR ZW1C483RRDoor lock+remote assy LHR ZW1C483RRDoor lock+remote assy RHR ZW1C486LDoor striker front+rear LH ZW2C486RDoor striker front+rear RH ZW2	C157	Screw-door striker	8
C480LWindow regulator-LH fr ŹA/B ex 1C480RWindow regulator-RH fr ZA/B ex 1C481LWindow regulator-LHR ZA/B ex 1C481RWindow regulator-RHR ZA/B ex 1C483FLDoor lock+remote assy LHF ZC483FLWDr lock+remote L/H fr (used) W 1C483FRWDr lock+remote R/H fr (used) W 1C483FRWDr lock+remote assy LHR Z W1C483RRDoor lock+remote assy LHR ZW1C483RRDoor lock+remote assy LHR ZW1C483RRDoor lock+remote assy LHR ZW1C486LDoor striker front+rear LH ZW 2C486RDoor striker front+rear RH ZW 2	C463	Handle-window winder ZA/B	2
C480RWindow regulator-RH fr ZA/B ex 1C481LWindow regulator-LHR ZA/B ex 1C481RWindow regulator-RHR ZA/B ex 1C483FLDoor lock+remote assy LHF ZC483FLWDr lock+remote L/H fr (used) WC483FRDoor lock+remote assy RHF ZC483FRDoor lock+remote assy RHF ZC483FRDoor lock+remote assy RHF ZC483FRDoor lock+remote assy RHF ZW1C483RLDoor lock+remote assy LHR ZW1C483RRDoor lock+remote assy RHR ZW1C486LDoor striker front+rear LH ZWC486RDoor striker front+rear RH ZW	C463W	Handle-win winder (used) W4/5	2/4
C481LWindow regulator-LHRZA/B ex 1C481RWindow regulator-RHRZA/B ex 1C483FLDoor lock+remote assy LHF Z1C483FLWDr lock+remote L/H fr (used) W1C483FRDoor lock+remote assy RHF Z1C483FRDoor lock+remote assy RHF Z1C483FRDoor lock+remote assy RHF Z1C483FRDoor lock+remote assy RHF ZW11C483RRDoor lock+remote assy RHR ZW11C486LDoor striker front+rear LH ZW2C486RDoor striker front+rear RH ZW2	C480L	Window regulator-LH fr ZA/B ex	1
C481RWindow regulator-RHR ZA/B ex 1C483FLDoor lock+remote assy LHF Z1C483FLWDr lock+remote L/H fr (used) W1C483FRDoor lock+remote assy RHF Z1C483FRWDr lock+remote R/H fr (used) W1C483RLDoor lock+remote assy LHR ZW1C483RRDoor lock+remote assy RHR ZW1C483RRDoor lock+remote assy RHR ZW1C483RRDoor lock+remote assy RHR ZW1C486RDoor striker front+rear LH ZW2C486RDoor striker front+rear RH ZW2	C480R	Window regulator-RH fr ZA/B ex	1
C483FLDoor lock+remote assy LHF Z1C483FLWDr lock+remote L/H fr (used) W1C483FRDoor lock+remote assy RHF Z1C483FRWDr lock+remote R/H fr (used) W1C483RLDoor lock+remote assy LHR ZW 1C483RRDoor lock+remote assy RHR ZW 1C483RRDoor lock+remote assy RHR ZW 1C486LDoor striker front+rear LH ZWC486RDoor striker front+rear RH ZW	C481L	Window regulator-LHR ZA/B ex	1
C483FLW Dr lock+remote L/H fr (used) W1C483FRDoor lock+remote assy RHF Z1C483FRWDr lock+remote R/H fr (used) W1C483RLDoor lock+remote assy LHR ZW 1C483RRDoor lock+remote assy RHR ZW 1C483RRDoor lock+remote assy RHR ZW 1C486LDoor striker front+rear LH ZW 2C486RDoor striker front+rear RH ZW 2	C481R	Window regulator-RHR ZA/B ex	1
C483FRDoor lock+remote assy RHF Z1C483FRWDr lock+remote R/H fr (used) W1C483RLDoor lock+remote assy LHR ZW 1C483RRDoor lock+remote assy RHR ZW 1C486LDoor striker front+rear LH ZW2C486RDoor striker front+rear RH ZW2	C483FL	Door lock+remote assy LHF Z	1
C483FRWDr lock+remote R/H fr (used) W 1C483RLDoor lock+remote assy LHR ZW 1C483RRDoor lock+remote assy RHR ZW 1C486LDoor striker front+rear LH ZW 2C486RDoor striker front+rear RH ZW 2	C483FLW	Dr lock+remote L/H fr (used) W	1
C483RLDoor lock+remote assy LHR ZW1C483RRDoor lock+remote assy RHR ZW1C486LDoor striker front+rear LH ZW 2C486RDoor striker front+rear RH ZW 2			1
C483RRDoor lock+remote assy RHR ZW1C486LDoor striker front+rear LH ZW2C486RDoor striker front+rear RH ZW2	C483FRW	/Dr lock+remote R/H fr (used) W	1
C486LDoor striker front+rear LH ZW2C486RDoor striker front+rear RH ZW2	C483RL	Door lock+remote assy LHR ZW	1
C486R Door striker front+rear RH ZW 2	C483RR	Door lock+remote assy RHR ZW	/1
	C486L	Door striker front+rear LH ZW	2
C876 Escutcheon-int dr handle MZW 4	C486R	Door striker front+rear RH ZW	2
	C876	Escutcheon-int dr handle MZW	4

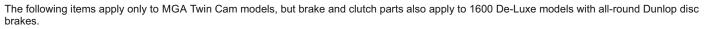
56

C876A	Escutch-win handle (used) ZW	4
C924	Door handle-int Z//MGAC	2/4
C924W	Door handle-interior (used) W	4
F402C	Screw-door handle	4
F414A	Screw-striker plate	8
J097A	Covers-armrest black (pr) Z	1
J097D	Covers-armrest beige (pr) Z	1
J097F	Covers-armrest tan (pr) Z	1
J097L	Covers-armrest maroon (pr) Z	1
J097P	Covers-armrest grey (pr) Z	1
J097S	Covers-armr sued/green (pr) Z	1
J549AX	Cord door pull-black exch Z	1
J549D	Cord door pull-beige repro Z	1
J549DX	Cord door pull-beige exch Z	1
J549L	Cord door pull-maroon repro Z	1
J549LX	Cord door pull-maroon exch Z	1
J549P	Cord door pull-grey repro Z	1
J549PX	Cord door pull-maroon exch Z	1
J549S	Cord door pull-green repro Z	1
J549SX	Cord door pull-green exch Z	1



K604

K605A



COOLING SYSTEM - see Cooling system page

EXHAUST SYSTEM - see Exhausts page

ENGINE

B603	Fan belt	
B605	Timing chain	
B606	Valve-inlet	
B607	Valve-exhaust	
B608A	Valve guide-inlet	
B608B	Valve guide-exhaust	
B609	Valve spring set	
B611	Top hose	
B612	Bottom hose	
B613	Rubber seal-radiator top	
B623X	Water pump-exchange	
B630	Main bearing set	
B631	Con-rod bearing set	
B632	Thrust washer set	
B670	Bearing set-half speed shaft	
B847A	Repair kit-heater valve (Alloy base & valve	
diaphragm assy)[old steel top to be used]		

MISCELLANEOUS

A553CS	Choke cable
B844AA	Heater assembly
C 628	Knock-off wheel nut LH or RH
H608	Motif "Twin Cam" for body (3 per car)
R062L	Engine mount LH
R626D	Engine mount RH
R638	Draught excluder-brake and clutch pedals
	-

CLUTCH

D615	Repair kit clutch master cylinder
D616	Repair kit clutch slave cylinder
D617	Flexible hose clutch slave cylinder

- D625 Clutch slave cylinder complete
- D627 Clutch master cylinder complete

BRAKES

K601 Brake pipe set

ROUGA	
K605B	Flexible brake hose rear
K606	Disc brake pads front/rear-set of 4
K607	Handbrake pads-set of four
K609	Repair kit-front brake caliper
K610	Repair kit-rear brake caliper
K619	Repair kit-brake master cylinder
K622	Brake disc-front
K623	Brake disc-rear
K628	Brake master cylinder (replacement)
GASKE	тѕ
G003	Gasket-sump to block
G013	Gasket-exhaust flange
G600	Head gasket set
G601	Conversion (lower engine) gasket set
G603	Gaskets-cam covers (pair)
G604	Gasket-inlet manifold
G605	Gasket-exhaust manifold
G607	Gasket-carburettor to manifold Complete
G608	Gasket-carburettor to air cleaner engine set
G609	Gasket-cylinder head
G610	Gasket-thermostat
G615	Gasket-timing cover
G616	Oil seal-timing cover
G617	Gasket-water pump flange (cork)
G617A	Gasket-water pump-inner housing
G617B	Gasket-water pump to inlet pipe
G618	Gasket-radiator neck
G619	Gasket-engine front
G620	Gasket-distributor housing
G621	Gasket-water pipe to head
G854	Gasket-side cover
G907	Gasket-oil pick
G910	Gasket-oil pick-up

Handbrake cable Flexible brake hose front

- G914 Gasket-rear engine plate
- G915 Cork seal-main bearing cap (2 per car)

Miscellaneous & Special Items

- Car & underbonnet decal kit MC H030
- H031 Car & underbonnet decal kit MR
- H335 MG Key fob
- H508 MG Lapel badge-pin fitting
- Badge-Union Jack-metal screw fitting H513
- H5I3A Badge-Union Jack-plastic- self adhesive (pair)
- H800 'Trico' washer decal set ZA/B
- Patents plate-engine bulkhead H842
- H844 "Made in England" plate for engine bulkhead
- X010 WD 40 Aerosol spray 400ml
- X004 Engine paint-original dark red 500 ml. can
- X208 Copper mallet for wire wheel removal

X208A X209	'Knock-Off' spanner for octagonal hub nuts Starting handle
X209A	Spring clip for tools (starting handle etc.)
X210	Spanner set-open ended AF for MG bolts and nuts
X211	Spanner set-ring AF for MG bolts and nuts
X215	Jack & handle assembly MGA
X309A	Bag-jack assembly M
X310	Tool roll M/Z/W
X364	Paint-flame resistant for exhausts (black)
X392	Pottery mug with MG motif
X394	Tax disc holder with MG motif (plastic)

WHY NOT VISIT OUR WEBSITE? www.mgbits.com



Miscellaneous



PENRIT	E PRODUCTS	
Engine X499	Oils - Quieter engines, higher oil pressure, and fewer I 20W/50 "Classic" for 60s and 70s classics.	eaks!
7499	Unlike modern multigrades, no use has been	
	made of cheap and damaging modern additives	5 ltrs
X500	HPR40 TA,S,V,W & all pre-war MGs except	0 10 0
,,,,,,,,,,,,,,,,,,,,,,,,,,,,,,,,,,,,,,,	racing models	5 ltrs
X500A	HPR40 As above, but top up size	1 ltr
	20W/60 All MGs after TA	5 ltrs
X501A	20W/60 As above, but 'top-up' size	1 ltr
	(High mileage engines can use X500/X500A if preferre	əd)
	g-in Oil-First 300 miles to avoid "bore glazing"	
X502	Running-in oil	5 ltrs
X502A	Running-in oil	1 ltr
Shelsle	y Engine Oils-Non detergent, when build up of deposit	ts is suspected
	Shelsley 30	5 ltrs
X503A	Shelsley 30	1 ltr
X504	Shelsley 40	5 ltrs
X504A	Shelsley 40	1 ltr
		1 10
Coorbo		i lu
Gearbo		
X505	Mild EP TA/B/C,S,V,W(& YA/YT rear axle)	5 ltrs
X505 X505A	Mild EP TA/B/C,S,V,W(& YA/YT rear axle) Mild EP As above	5 ltrs 1 ltr
X505 X505A X506	Mild EP TA/B/C,S,V,W(& YA/YT rear axle) Mild EP As above Gearoil 40 TD/F/Y,W4/44 & MGBGT V8 (+ 0/drive)	5 ltrs 1 ltr 5 ltrs
X505 X505A X506 X506A	Mild EP TA/B/C,S,V,W(& YA/YT rear axle) Mild EP As above Gearoil 40 TD/F/Y,W4/44 & MGBGT V8 (+ 0/drive) Gearoil 40 as above	5 ltrs 1 ltr
X505 X505A X506	Mild EP TA/B/C,S,V,W(& YA/YT rear axle) Mild EP As above Gearoil 40 TD/F/Y,W4/44 & MGBGT V8 (+ 0/drive) Gearoil 40 as above Gearoil 30 MGA/ZA/ZB/W15/50/MGB/C	5 ltrs 1 ltr 5 ltrs 1 ltr
X505 X505A X506 X506A	Mild EP TA/B/C,S,V,W(& YA/YT rear axle) Mild EP As above Gearoil 40 TD/F/Y,W4/44 & MGBGT V8 (+ 0/drive) Gearoil 40 as above Gearoil 30 MGA/ZA/ZB/W15/50/MGB/C (also 0/drive)& Midget 1275)	5 ltrs 1 ltr 5 ltrs

AEROSOL PAINTS

XBG9	Alamo Beige-MGA 1500
XBK1	Black
XRD16	Chariot Red-MGA 1600+Mk2
XRD6	Autumn Red-ZA
XBU12A	A Iris Blue-MGA 1600+Mk2
XBU3	Steel Blue-ZA/B
XBU9	Mineral Blue-MGA 1500 FHC
XBY4	Glacier Blue-MGA 1500
XGN2	Ash Green-MGA 1500
XGN29	Woodland/B.R.Green-TD/YB
XGN30	MG Green non-metallic-ZA
XGN6	Island Green-ZA/ZB
XGN7	Tyrolite Green-MGA 1500
XGR26	Dove Grey-MGA 1600
XGR9	Twilight Grey-non metallic-ZA/ZB
XRD3	Orient Red-MGA 1500


PUBLICATIONS

P156A	Workshop Manual MGA
P156B	Workshop Manual ZA/ZB
P156W	Workshop Manual Wolseley 4/44 & 15/50
P235	Service parts list MGA 1500
P235A	Service parts list MGA 1600 & Mk2
P235B	Service parts list ZA/ZB
P235C	Service parts list W4/44
P235D	Service parts list W15/50
P410	Leaflet special tuning MGA
P416A	Drivers handbook MGA 1500
P416B	Drivers handbook MGA 1600

Rear A	xle Oils -(TA/B/C, YA/YT-As gearbox-see X505 & X505A	A)
X510	HYP85W/140 For all MGs from TD	
	to MGB/C/V8 & Midget	5 Itrs
X510A	HYP85W/140 as above	1 ltr
Other F	Rear Axle Oils-Transoil Range For MGs prior to 'T' ser	
	& classics where leakage is a problem with modern of	ls
,	Transoil 90	1 Itr
X516A	Transoil 140	1 ltr
X519A	Limslip 85W/140-for limited slip diffs	1 ltr
OTHER	R PRODUCTS	
X520	Storage oil supplement-for protection of engine,	
	gearbox, and axle during periods of non use.	
	Add to fresh standard oil.	
	Car can be driven short distances	500ml
X520B	Steering box oil-TC & earlier-reduces leakage	
	(for rack & pinion steering use X505 & X505A)	500ml
X525	Shock absorber oil-standard	
	(also for Y-Type Jackall System)	500ml
X526	Shock absorber oil-fast road/competition	500ml
X530	SU Carb dashpot oil-early TA/B & early TC	125ml
X531	SU Carburettor damper dashpot oil	125ml
X532	2-stroke 40 oil	1 Itr
X535	Graphite grease-chassis splines, u/joints, king pins	500ml
X536	Bearing grease-for wheel bearings	500ml
X537	Water pump grease	100gm
X538	Semi-fluid grease-where heavy oil is	.0
	preferable to grease	500ml
X883	Hide food	11oz

XRD5	Damask Red-ZA/B	
XRD8	Maroon-ZA	
XWT3	Old English White-MGA	
XEP1	Red engine paint	
XHP1	Tan-hood & screen frames	
XP1	Primer	
XWP1	Wheel silver	
XA2C	Fast Thinners-cellulose	1 Ltr
XA2C XA2D	Fast Thinners-cellulose Fast Thinners-cellulose	1 Ltr 2.5 Ltr
XA2D	Fast Thinners-cellulose	2.5 Ltr
XA2D XA2E	Fast Thinners-cellulose Fast Thinners-cellulose	2.5 Ltr 5 Ltr
XA2D XA2E XA3A XFP1	Fast Thinners-cellulose Fast Thinners-cellulose Clear lacquer-brush on	2.5 Ltr 5 Ltr 40 MI

P416C	Drivers handbook MGA 1600 Mk2
P416D	Drivers handbook MGA Twin Cam
P416F	Drivers handbook ZA
P416G	Drivers handbook ZB & Varitone
P416J	Drivers handbook W4/44
P416K	Drivers handbook W15/50
P548	MGA Restoration Guide
P559	Original MGA~Clausager
P656	Workshop manual MGA Twin Cam





Having been involved in the MG spares world since 1966, I have been questioned many times over the years about the original colours for the range of models, with which I have become very familiar through both business and pleasure. These comprise the complete T-Type and MGA series, as well as their contemporary relations, the Y-Type and Z-Magnette saloons, plus the last of the Abingdon open four-seaters, the YT Tourer.

I have usually been able to provide an answer based on a collection of sales brochures, parts lists and other factory publications, most of which were accumulated in the days when such things were seen by most as curiosities rather than the valuable collector's items that they are today. However, these period publications do not provide the whole story, especially when it becomes apparent that several different names have been given to the same colour over the years. Also, some sales literature described colours simply as 'red', 'green', 'grey', etc and the information given in service parts lists and contemporary colour charts often does not agree with the sales brochures.

One aspect that calls for comment concerns the frequent question, "Does it matter if I paint the car a non-original colour?" This is a matter which must surely, in the end, be subjective. If you are lucky enough to own a car that is obviously still in its original factory colour, but needs a paint job, then it seems a great shame to change it after all these years, especially if it is an unusual shade, such as a Silver Streak Grey TD or an Alamo Beige MGA.

The question also often arises as to whether the value for resale will be affected if the original colour is not used. This does not appear to be the case, as potential purchasers usually like or dislike the general effect at first sight.

It is rather unfortunate if a proud owner uses a shade that is believed to be original, but subsequently turns out not to be. This can happen for a number of reasons. It could be based on copying the existing paintwork, especially if the car has been the subject of a colour change so thorough that all under bonnet, boot, and minor areas have been correctly matched. Even if this is not so, it can occur if there has been a slight change of colour, say from one bright red to another.

Another slant on the problem can arise through assumptions that colours must be original because they have become regarded as 'Classic' colours for sports cars in general and for MGs in particular. A good example of this is British Racing Green. Some years ago a customer arrived at our stores in a very smart dark green MGA. I commented on how well the car looked in this colour and what a pity the Factory didn't offer it. He was somewhat taken aback by this and replied, "but it's British Racing Green!" He had assumed that such a British sports car must have been produced in the Country's racing colour. Apart from the Works cars prepared for Le Mans and the last Twin Cam to be made, which was a special order for Mike Ellman-Brown, no MGA was produced in British Racing Green.

I think it wise to at least consider using the colour that the car was painted when new and to examine the other Factory options. If you still want to use something different, you will have made a positive choice to do so and will be quite unperturbed when an 'expert' informs you that your model was never originally painted in that shade. As for concourse judges, very few will be sufficiently well-informed as to exact shades to bring this into their final decision, provided you have chosen something suited to the style and period.

I have been involved in judging quite a few national events and cannot remember the colour of the exterior paintwork coming into question, although incorrectly finished underside and engine bay details can mean a considerable loss of points.

Notes on Individual Colours

<u>British Racing Green</u> – It may come as a surprise that MG, as the epitome of British sports cars, only used this name for a colour on the TA, when it appeared in a general MG sales brochure of 1936 covering the TA, VA and SA. The TA brochure as such, described the colour simply as Racing Green, but the name of this colour changed to Dublin Green for the 1937 and 1938 brochures and the same shade appeared post-war under the name of Shires Green. It was not until the 1960s that the full name British Racing Green was used again on the MGB/C and Midget, but the actual colour used at this later date was several shades darker.

<u>Almond Green</u> – The greatest confusion seems to arise from this colour as this name was used in various sales brochures from 1947 to 1955. ICI, the original paint suppliers, only give one shade under this name which is a non-metallic medium green, slightly blueish-grey. It was commonly used on early Morris Minor, Oxford and Mini models as well as other BMC cars of the period. It is sometimes thought to be the same as Shires Green, but this is incorrect. This idea probably arose from use of the colour name Almond Green in late TC sales literature. However, 1949 cars were well known to have been produced in the darker Shires Green and as reliable contemporary reports do not recall any other shade, it is almost certain that only one green was used.

<u>Apple Green</u> – Some sources identify this as being the same as Racing/Dublin/Shires Green, but pre-war colour charts show this shade to be lighter. An original code for this is yet to be ascertained.

<u>Shires Green</u> – This colour was the same as Racing/Dublin Green, as used on the TA/B and underwent a name change on post-war cars. It was not the same as Woodland Green, which was deeper and contained more blue.

<u>Woodland Green</u> – This colour is often better known as British Racing Green (Dark), which was the name it received when used later on MGB/C and Midget models. It is lighter than many alternative versions of BRG, as used by Jaguar, Bentley and others. As a matter of interest, there is no exact 'official' British Racing Green and various different shades existed from almost black to mid leaf green.





ZA – ZB MAGNETTE

Verification of the colour range for these cars has proved to be the most difficult of all the post-War models. Whereas the MGA used a completely new range of colours, the Z-series overlapped the end of the T-Type production and continued well into the MGA period.

Consequently, a few colours were the same as T-Type, such as Birch Grey, Autumn Red and MG Green (Metallic), whilst Island Green and Mineral Blue also appeared on the MGA. The remaining shades were not offered on any other MG of the period, although they were part of the general BMC range.

A great deal of valuable data has been provided from original Factory records by the diligent research of Anders Clausager, as archivist at the Heritage Motor Centre at Gaydon. Without his assistance, the following information would have been considerably less complete.

Some very useful information was also provided by Malcolm Green, who supplied details from his collection of old MG literature, some of which were BMC Service Paint Scheme lists.

In view of the exceptionally high number of different colour schemes available for the Z Magnette series over the five years of so of production, a different format has been used than with other models. Rather than splitting the ranges into model years, the periods of use have been given individually for each separate colour.

ZA AND ZB 1953 – 1958 (EXCEPT VARITONE MODEL)

BODY	INTERIOR
MG Metallic Green - to car number 2747 (October 1954)	Biscuit, Green
Metallic Twilight Grey - to car number 2789 (October 1954)	Grey, Maroon
Maroon/Autumn Red* - to car number 10549 (September 1955)	Biscuit, Maroon
Black - available throughout production* probably special order.	Biscuit, Green, Maroon, Grey*
MG Green (Non-Metallic) - from car number 2748 (October 1954) to 9819 (August 1955), also on 10327 to 10366 (September 1955)	Biscuit, Green
Twilight Grey (Non-Metallic) - from car number 2790 (October 1954) to 10266 (September 1955) and from 12587 (November 1955) to end of productio	Grey, Maroon
Steel Blue - from car number 9426 (July 1955) to end o	Maroon, Black f production.
	Grey used for a maximum of two months in 1955. However, the author recalls routhful hitchhiker in 1957! Even then it seemed an unusual colour, and after all these years!

Island Green Green, Black - from car number 9820 (and a few earlier) (August 1955) to end of production.

Birch Grey Maroon, Grey (No Grey on ZB) - from car number 10413 (September 1955) to end of production.

Red/Damask Red Maroon, Biscuit - from car number 10550 (September 1955) to end of production.

* Listed as 'Maroon' for 1953/4 model year, sometimes as 'Red' – MG Mono-Construction manual for ZA lists both 'Maroon' and 'Red'. However, Service Parts List AKD688 (3rd edition) lists the following:

RED-AUTUMN to chassis 10549 RED-DAMASK

to chassis 10550

ZB VARITONE 1956-1958					
ISLAND GREEN SAGE GREEN*)	UPPER LOWER			
ISLAND GREEN RESEDA GREEN)	UPPER LOWER			
STEEL BLUE MINERAL BLUE)	UPPER LOWER			
IVORY/CREAM** AUTUMN RED	}	UPPER LOWER			
BIRCH GREY TWILIGHT GREY	}	UPPER LOWER			
ISLAND GREEN STEEL BLUE IVORY CREAM** BIRCH GREY	}	UPPER ALL OFFERED WITH)) BLACK) LOWER		

** From June 1958, the last few months of production, Ivory was changed to: KASHMIR BEIGE

SINGLE COLOUR 'VARITONES'

Although this would seem to be a contradiction in terms, an unknown, but not inconsiderable number of Varitone bodies featuring the large rear window and extra chrome strips were finished in a single colour. Information has come to light that suggests that these models were supplied against orders for ordinary ZB models during the last few months of Z-Magnette production. Some may also have been produced to special order, as they were not officially listed in this form. MG were sympathetic at that time to requests of this kind and the Z-Magnette models seemed to be especially subject to this treatment.

* SAGE GREEN as supplied by ICI, the original paint manufacturer, has only been found as a light green, number 3040 – (BMC Gn5). The lower colour used on Varitones was much darker and it therefore seems there could have been a mistake in the colour <u>name</u> used in early sales literature. As the name Reseda Green appeared in later brochures, it is likely that the latter shade was the only colour actually used during early production. The ZA-ZB Service Parts List AKD688 gives another shade for the ZB described as Dark Green GN12 (ICI 5107). At first sight this would appear to be the other shade but surely this is not the case, as it appeared *after* Reseda Green, succeeding it at Chassis 28629. However, the name Dark Green does not seem to have appeared in Sales Brochures.

COLOURS MGA, MGA 1500 ROADSTERand TWIN CAM to car number 2192

Paintwork	Interior	Trim piping	Hood & S/S	Tonneau
BLACK	RED	RED	BLACK OR ICE BLUE	BLACK
BLACK	GREEN	GREEN	BLACK OR ICE BLUE	BLACK
ORIENT RED	RED	RED	BLACK	BLACK
ORIENT RED	BLACK	BLACK	BLACK	BLACK
OLD ENGLISH WHITE	RED	RED	BLACK	BLACK
OLD ENGLISH WHITE	BLACK	WHITE	BLACK	BLACK
TYROLITE GREEN (a)	GREY	GREY	BLACK OR ICE BLUE	BLACK OR ICE BLUE
ASH GREEN (a)	GREY	GREY	BLACK OR ICE BLUE	BLACK OR ICE BLUE

Colour Schemes

GLACIER BLUE	BLACK	GREY	BLACK OR	BLACK OR
GLACIER BLUE	GREY	GREY (c)	ICE BLUE BLACK OR ICE BLUE	ICE BLUE BLACK OR ICE BLUE

(a) Discontinued in February 1958 (to car number 48333)

(b) from February 1958 (from car number 48980 and Twin Cam from start of production

(c) when fitted with deluxe competition seats, seat piping may have been dark blue.

DASHBOARDS – These were painted body colour, except on black cars where they were painted to match interior trim, exact shades uncertain, but 'Cherry' has been suggested with red interiors and the green used may have been the same as that used on TF dashboards, for which 'Spruce Green' has been suggested. Twin Cam models had dashboards covered in trim fabric.

MGA 1600 & MK II ROADSTER and TWIN CAM ROADSTER from car number 2193

Paintwork	Interior	Trim Piping	Door Seals	Hood, S/S & Tonneau
BLACK	BEIGE	BEIGE	BLACK	GREY
BLACK	RED	RED	RED	GREY
CHARIOT RED	RED	RED	RED	BEIGE
CHARIOT RED	BEIGE	BEIGE	RED	BEIGE
IRIS BLUE	BLACK	LIGHT BLUE	BLACK	BLUE
ALAMO BEIGE	RED	RED	RED	BEIGE
DOVE GREY	RED	RED	RED	GREY
OLD ENGLISH WHITE	RED	RED	RED	GREY
OLD ENGLISH WHITE	BLACK	WHITE (a)	BLACK	GREY

(a) After car number 101490 on 1600 MK II roadsters in Old English White with black interior, piping behind dashboard trim roll was changed from white to black.

DASHBOARDS – All 1600 roadsters had these painted body colours except on black cars where they were painted Beige or Red to match interior colour. Twin Cam and 1600 MK II cars had dashboards covered in trim fabric to match main interior colour and 1600 MK II cars also had the scuttle top covered in this material, generally the same as the main interior colour, but black cars always had black in this area, and red cars with beige interiors had red.

MGA 1500 COUPE and TWIN CAM COUPE to car number 2291

Paint	Interior	Piping for	Dashboard &	Scuttle top	<u>Dash</u>	Door
		<u>Seats</u> <u>Armrest,</u> <u>Door panels</u>	Dash piping all cappings except dash	& parcel shelf	Trim Roll	<u>Seals</u> Piping Hinge
BLACK	RED	RED	BLACK	RED	BLACK	<u>Pillar</u> BLACK
BLACK	GREEN	GREEN	BLACK	GREEN	BLACK	BLACK
ORIENT RED	RED	RED	RED	RED	RED	RED
ORIENT RED	BLACK	RED	RED	BLACK	BLACK	BLACK
ISLAND GREEN (a)	GREY	GREY	GREEN	GREEN (b)	GREEN (b)	GREEN
ASH GREEN (a)	GREY	GREY	GREEN	GREEN (b)	GREEN (b)	GREEN



(a) Island Green only on 1500 coupes until car/chassis 48178. Ash Green was used from car/chassis 49000 (February 1958) and on the Twin Cam from the commencement of production. Some early 1500 coupes were produced in the Roadster colours of Glacier Blue and Tyrolite Green. Trim for these shades is thought to have been as for Island Green, Ash Green and Mineral Blue.

(b) Parcel shelves and dashboard trim rolls were listed in Factory Service Parts lists and may have been used on some cars with Mineral Blue, Island Green or Ash Green paintwork. White trim in these areas was probably only used on some Old English White cars.

1600 COUPE, TWIN CAM COUPE from 2292 & 1600 MK II COUPE

Paintwork	Interior	Trim Piping	<u>Scuttle Top</u> (1600 MK II)	Door Seals
BLACK	BEIGE	BEIGE	BLACK	BLACK
BLACK	RED	RED	BLACK	RED
CHARIOT RED	RED	RED	RED	RED
CHARIOT RED	BEIGE	BEIGE	RED	RED
CHARIOT RED	BLACK	RED	BLACK	RED
IRIS BLUE	BLACK	LIGHT BLUE	BLACK	BLACK
ALAMO BEIGE	RED	RED	RED	RED
DOVE GREY	RED	RED	RED	RED
OLD ENGLISH WHITE	RED	RED	RED	RED
OLD ENGLISH WHITE	BLACK	WHITE (a)	BLACK	BLACK

(a) On 1600 MK II Coupes from car/chassis 100596 in Old English White with black interior, the piping behind the dashboard trim roll was changed from white to black.



NTG Motor Services Ltd – a Short History. Mike Green

In the late summer of 1966 Barry Naunton (TA & YB), Clive Tanner (MGA 1600 Mk2) and I (TD & MGA Twin Cam), were offered a partly dismantled TA in a back garden, which we bought for £15 (about \$20). We took it apart and kept some items for our own cars and advertised the rest for sale. We decided that we would use some of the funds to buy any other derelict MGs and use the proceeds to create a part-time business to pay for our hobby and provide a spares service for other enthusiasts. We bought various MG wrecks which would most likely otherwise have ended up as scrap metal, and we were fortunate in finding a local farm building which could accommodate about eight cars at a reasonable rent, later extending to a nearby shed containing pig pens (but no pigs) in which customers found it amusing that parts were stored in pens so they could not escape!



We thought that new spares were fairly readily available elsewhere, but when customers started asking for new parts we realised that it was not so easy, so we started a list of new items which eventually became the first edition of our catalogue. In 1969 Clive Tanner moved away from the district, and sold his share to my brother-inlaw, Dick Bird (YB & ZA) who organised our book keeping and accounting as well as researching and sourcing many new parts to add to our inventory. In those early years Dick & I travelled round the country buying cars and parts for resale – these were the days of overalls and greasy hands! Later I ran a ZB Varitone with a trailer for displays and trade stands at various MG events.

Our first catalogue in 1970 was photocopied, but we soon produced a printed and illustrated version which continues to be developed and refined. We now offer three separate catalogues for T & Y Types, MGA & Z Types, and Farina Magnettes.

In 1971 Barry Naunton also moved away from Ipswich and sold his shares to Dick and me.


At first our new parts store was a garden shed, but it soon became obvious that we needed a proper shop where we could receive customers properly and operate an efficient mail order service, so in 1973 we settled for a premises at 25 St Peters Street, Ipswich and still had the farm buildings for cars and bigger stuff. We then took on our first full time employee, Chris McCarthy, as parts manager, and a part-time packer.

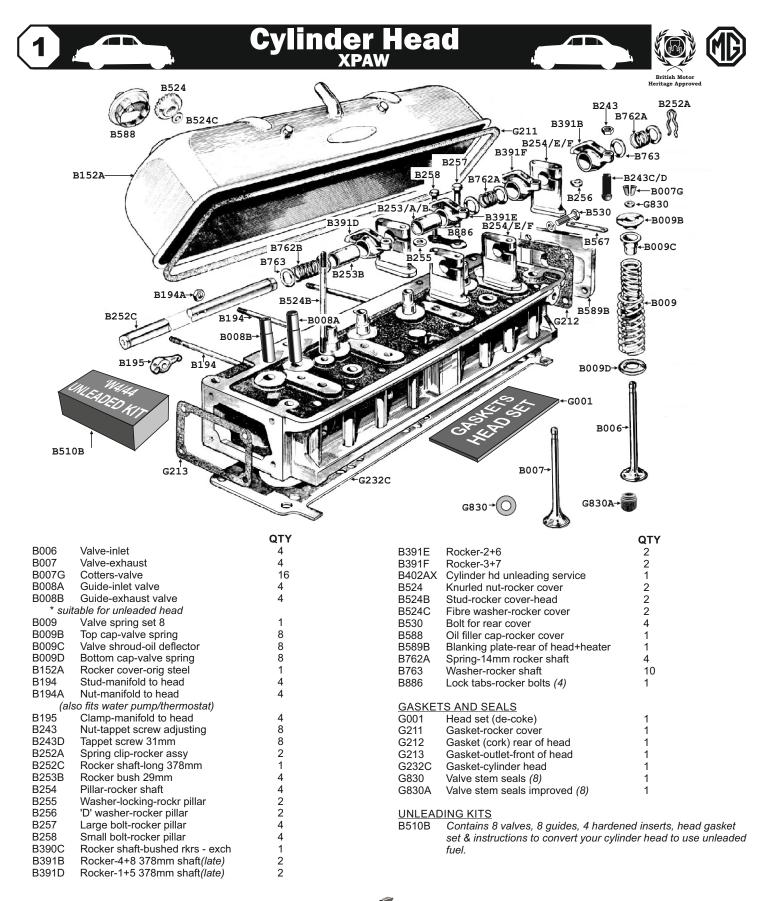
We became a limited company around 1975. In April 1977 we moved again to a much larger shop in the centre of Ipswich at 21 St Margarets Green giving us considerably more space including a huge cellar where we stored used parts. This became a source of interest for customers who could often find elusive items that were remains of our early days as MG dismantlers. We took on additional office and packing staff to cope with the increased business, and were invited to become founder members of British Motor Heritage.

In 1986 we purchased a new premises on the west side of Ipswich at 282-284 Bramford Road. This is ideal for our needs having enough space for our ever increasing stock, a small workshop area, and easy access from trunk roads. Paul Banyard had joined us just prior to this move, and his enthusiasm, computer skills and extensive knowledge of the cars and parts led him to launch a new range for the later Farina Magnette Mk3 & 4, also taking on the rest of this 1.5 litre range of saloons, Austin, Morris, Riley and Wolseley versions and another catalogue was produced for these models.

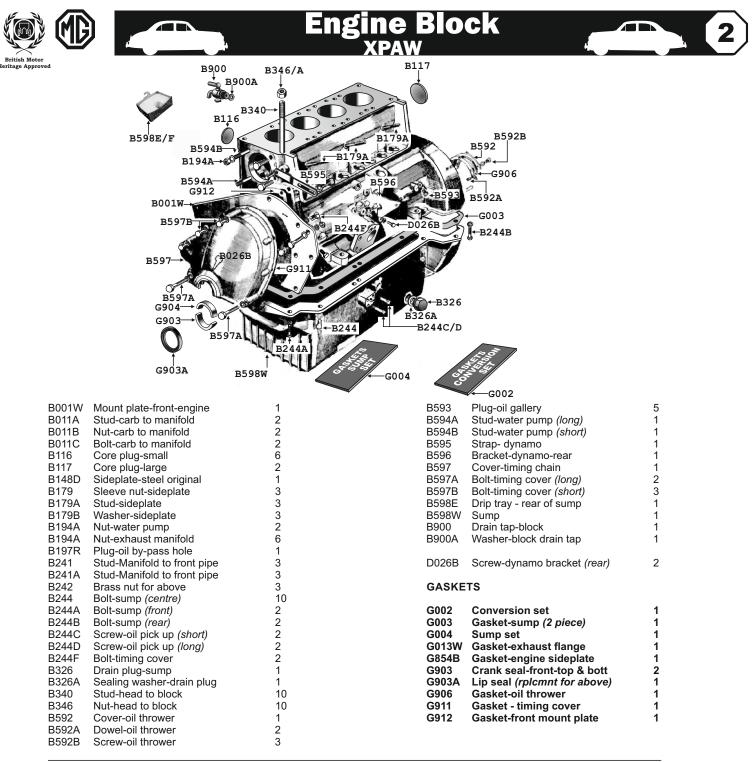
Dick and I remained as directors until 2000 when Dick retired and Paul Banyard became my co-director – younger blood for the 21st century!

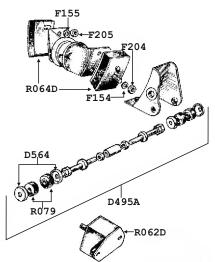
We now run the business with the valued assistance of our telephone and online sales staff, and provide technical advice. Paul has built our webshop www.mgbits.com almost single handedly, and we now offer secure online shopping by credit/debit card and other methods. The website includes many excellent photographs of our range as well as interesting details of customers' cars and helpful information. We even have an online live help facility.









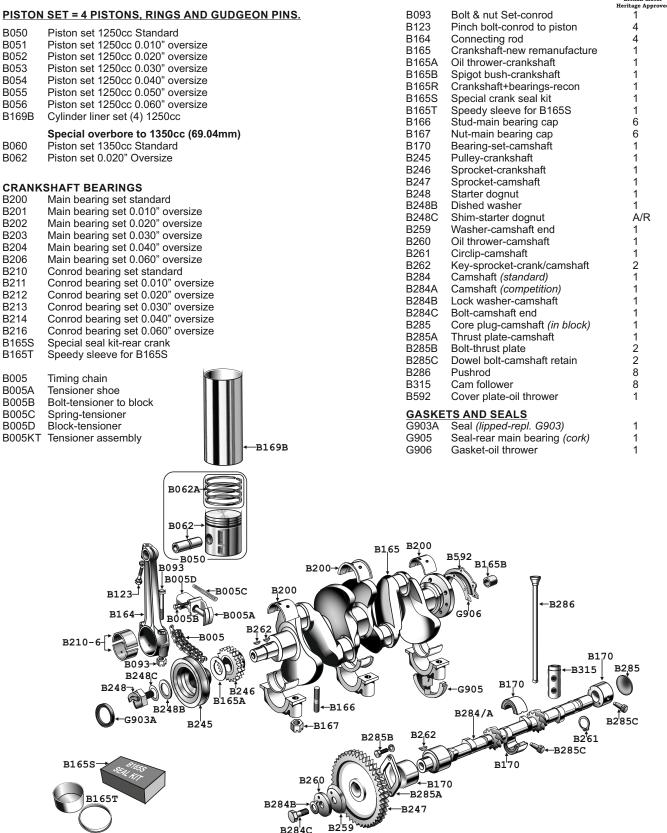


Engine & Gearbox Mounts

D495A	Steady link-gearbox	1
D564	Cup washer	4
F103	Nut - 1/4" BSF	2
F154	Spring washer-5/16"	AR
F204	Nut-5/16" UNF	AR
F205	Nut-3/8" UNF	AR
F155	Spring washer-3/8"	AR
F453BS	Set Screw 1/4" BSF x 3/4"	4
R062D	Mount-engine	2
R064D	Mount-gearbox	2
R079	Rubber bush-steady link	4

Engine - Internal





Leaks from crankshaft. One of the most common complaints concerning these engines is loss of oil from the rear of the crankshaft, which incorporates a return scroll designed to feed surplus oil back into the sump via a drain tube in the rear main bearing cap. This antiquated system worked reasonably well when the cars were new provided one accepted a few drops of oil from the split pinned drain hole under the rear of the sump.

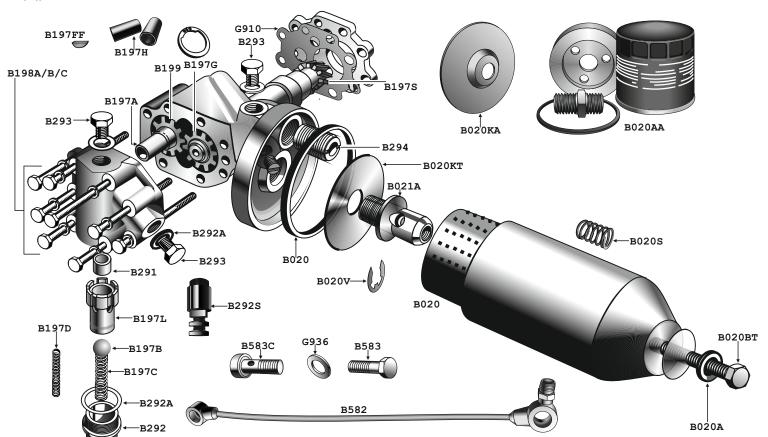
However, owing to the age of the components and incorrect assembly, oil loss can become excessive, and a kit part B165S is now available which features a lip seal bearing on the flywheel flange of the crankshaft which should also be fitted with a "Speedy Sleeve" part B165T ensuring a smooth surface for the seal. There is no machining required other than drilling one small hole, but the engine has to be removed from the car and dismantled before the modification can be carried out. A complete illustrated instruction sheet is supplied with the kit.

Care must also be taken with the sump gasket which should be fitted to the block face first in order to ensure that the cork seal on the main bearing cap has its ends notched to fit against ends of the sump gasket. It is advisable to use a sealant on the ends of the cork seal.

A lip seal G903A is also available as a replacement for the rope seal at the front in the timing cover and sump. This requires the application of sealant in the groove for the original seal before fitting.




Lubrication System



B020	Oil filter element	1
B020A	Seal-oil filter cover bolt	1
B020AA	Oil filter con (Spin-On)	1
B020BT	Bolt-oil filter 130mm	1
B020KA	Dished plate - oil filter	1
B020KT	Plate - oil filter	1
B020S	Spring-oil filter	1
B020V	Clip-oil filter bolt	1
B021A	Adapter-filter bolt	1
B197A	Shaft-oil pump driven gear	1
B197B	Ball-oil pump relief/bypass	2
B197C	Spring relief-oil pump	1
B197D	Spring-supplementary-oil pump	1
	nside std spring-increases pressure)	
B197E	Spring-by-pass-oil pump	1
B197FF	Woodruff key - oil pump shaft	1
B197G	Circlip - oil pump drive shaft	1
B197H	Bushes (pr)-driving shaft+housing	1
B197L	Guide-oil pump relief valve	1
B197P	Rebuild kit-oil pump	1
B197R	Plug-oil by pass hole	1
B197S	Shaft + gear - oil pump +TB	1
B198A	Bolt-oil pump 88mm	A/R
B198B	Bolt-oil pump 65mm	A/R
B198C	Bolt-oil pump 83mm	4

B199 B263 B291 B292 B292A B292S B293 B294 B582 B582T B583C B911 B913 B913Y B914	Impellor gears(<i>pr</i>)-oil pump Flexi hose-oil gauge line Seat-oil pump relief valve + TB Plug-relief valve Washer-oil pump plug Adjuster - oil pressure Priming/side plug By-pass valve Oil pipe to head Pipe/unions - oil gauge Union bolt-o/pipe-plain hd Union bolt-top round head Rubber pipe/clips-oil line Pipe/unions-oil gauge Copper pipes-oil gauge Union-bulkhead to oil line	1 1 1 1 2 1 1 1 1 1 1 1 1
Gaskets G396 G910	and Seals: Washer-oil pipe-head/block Gasket-oil pump to body (do NOT fit gasket to end plate c	4 1 of pump)
	op Manual Wolseley 4/44 (original)	1





Δ





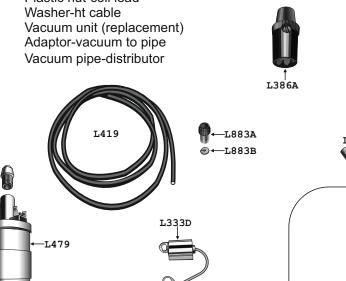


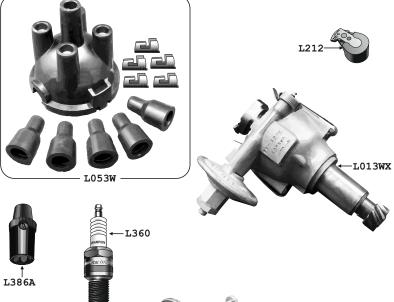
Ignition

British Motor Heritage Approved

6

L883BWasher-ht cableL906Vacuum unit (replacement)L906AAdaptor-vacuum to pipeL920Vacuum pipe-distributor	L386ASpark plug cap-set 4L419HT cable black per metreL479Coil replacement type	L360 Spark plug-Champion	L358B Cotter - distributor fixing	L359 L360 L386A L419 L479 L883A L883B L906 L906A	Gear - distributor Spark plug-Champion Spark plug cap-set 4 HT cable black per metre Coil replacement type Plastic nut-coil lead Washer-ht cable Vacuum unit (replacement) Adaptor-vacuum to pipe
L358BCotter - distributor fixingL359Gear - distributorL360Spark plug-ChampionL386ASpark plug cap-set 4L419HT cable black per metreL479Coil replacement typeL883APlastic nut-coil lead	L358BCotter - distributor fixingL359Gear - distributorL360Spark plug-Champion	L358B Cotter - distributor fixing		L053W L054A L212 L333D	Distributor cap replacement type Points contact breaker Rotor arm Condenser
L053WDistributor cap replacement typeL054APoints contact breakerL212Rotor armL333DCondenserL344CHT lead + cap setL358BCotter - distributor fixingL359Gear - distributorL360Spark plug-ChampionL386ASpark plug cap-set 4L419HT cable black per metreL479Coil replacement typeL883APlastic nut-coil lead	L053WDistributor cap replacement typeL054APoints contact breakerL212Rotor armL333DCondenserL344CHT lead + cap setL358BCotter - distributor fixingL359Gear - distributorL360Spark plug-Champion	L053WDistributor cap replacement typeL054APoints contact breakerL212Rotor armL333DCondenserL344CHT lead + cap setL358BCotter - distributor fixing	L053WDistributor cap replacement typeL054APoints contact breakerL212Rotor armL333DCondenser		





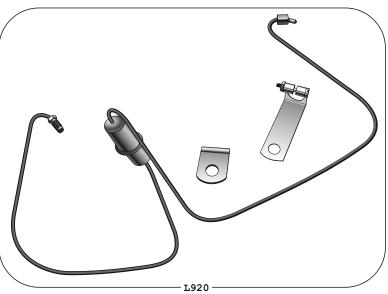














NOTES ON WOLSELEY 4/44 & 15/50 MODELS



Both of these vehicles share a similar body shell to the MG Magnette series ZA/B and both are very similar to each other in appearance. The main mechanical difference between the two cars in that the 4/44 has a slightly modified version of the MG XPAG engine (XPAW) as it was intended originally to be an MG and not a Wolseley. The gearbox however is substantially different to any MG model and is operated by a steering column control lever. The Wolseley 15/50 has the BMC B series engine which can be regarded as a single carburettor version of the MG ZA/B Magnette engine, also with a similar gearbox to the MG Magnette operated by a floor-mounted control lever. A simple recognition point to tell the two models apart from the exterior, is that the chrome flash which starts on the front wing and is continued on to the front doors on the 4/44, is curved downwards and continued also on to the rear door on the 15/50. Front windscreens and rubber seals are the same as the MG Magnette, but rear seals are different on the Wolseley. Door handles and chrome strips at the bottom edge of side windows. Body sills are also of a different shape.

Engine 4/44

The following principal items are different to those as fitted to MG TD and TF models:

- Sump and oil pick-up
- *w* Engine front mounting plate
- *Φ* Engine front mount rubbers
- ω Oil dip-stick, (mounted on opposite side of engine)
- യ Manifold
- ϖ Some cylinder head nuts have a much deeper thread to accept the heater water pipe.
- *w* Engine side-plate and breather pipe assembly.
- σ Inlet/exhaust manifold.
- ω Air cleaner assembly.

Engine15/50

This is substantially the same as ZA/B Magnette except for the following principal points:

- ϖ 15/50 has smaller valves though the guides and springs are the same as ZA/B.
- w Different front engine mounts, (as 4/44).

FUEL SYSTEM

<u>4/44</u>

The fuel pump is of the SU type and is mounted at the front left-hand side of the engine next to the radiator, whereas 15/50 models have a boot-mounted pump of the same type as the MG Magnette. The single 1¼" SU carburettor of the Wolseley 4/44 looks the same as the Y-type MG but is in fact a horizontal and not semi-down draught type. The needles are: Standard FJ, Number 1 and Rich VS.

Carburettors 15/50 models: early cars had one SU H2 semi down draught carburettor 1¹/₄" but later cars had HS2 type with nylon feed jet tube. These cars were also fitted with a different fuel pump, part number AUA 100.

4/44

IGNITION SYSTEM

This differs from the MG TD/TF system in so far as the distributor has a vacuum advance attachment.

<u>15/50</u>

This is substantially the same as ZA/B.

COOLING SYSTEM

4/44

This system can be regarded as very similar to the TF except that the water outlet pipe on top of the thermostat housing is of a different shape and the water pump pulley is of a different design.

<u>15/50</u>

This appears to be the same as Magnette except that thermostat and pressure cap settings may be different.. Early cars had a thermostat that opened between 70 and 40 degrees centigrade and pressure cap of 4 pounds pressure, whereas later cars had a thermostat to open at 65 degrees with a 7 pound pressure cap. Also, the fan assembly appears to be the same as the thin bladed MGA type. The capacity of the cooling system is 10½ pints.

<u>CLUTCH</u>

Both models are fitted with 8-inch Borg and Beck clutch, similar to TD/TF/ZA/ZB type but are released by hydraulic means as on the Magnette models. On the 4/44 the clutch slave cylinder is attached to a bracket that bolts to the clutch bracket housing inspection cover.

GEARBOX

Both models have the same type of gearbox rear mounting rubbers as ZA/B type and also appear to have a similar engine steady or gearbox steady link although the one fitted to 15/50 models looks shorter.





1 Callers

We are always pleased to receive callers at our stores during business hours of 9 am to 5 pm Monday to Friday and Saturday mornings from 10 am to 12.30 pm. Payment at our stores counter can be made by credit card or cash.

2 Prices and VAT

Carriage and packing charges are not included in prices shown in our price list. Please note that VAT is payable on the cost of goods and carriage/packing charges within the EU.

Overseas callers please note that VAT must be paid on goods collected, but we can provide a special form that must be stamped by Customs at the port of exit or entry. This can then be returned to us for a VAT refund.

3 Payment

Payments are accepted with order by credit card or cash by registered post. Payment by Bank Transfer should be made to :

Lloyds Bank PLC., PO Box 4, 13 Cornhill, Ipswich Suffolk, IP1 1DG

IBAN NO: GB96LOYD30945502848113 BIC/SWIFT: LOYDGB21046 SORT CODE: 30-94-55 ACCOUNT: 02848113

4 Non-Deliveries and Discrepancies

It is essential that we are informed of non- deliveries within 21 days of placing the order as carriers will not accept liability unless notification is made within this period. Any such loss not made known to us becomes the consignee's liability. Any discrepancies in deliveries should be reported within 7 days of receipt.

5 Damaged Goods

Should you be unfortunate and receive goods that have been damaged in transit it is important that you retain all packaging materials intact and advise us immediately of the damage. Photographic evidence should be sent by email to sales@mgbits.com and any packaging materials must be made available for inspection by the carrier. Under no circumstances should any damaged article or packaging be returned to us unless you are instructed to do so.

6 Returns

If parts are sent to you which are faulty or incorrect we will rectify the problem. However, to ensure our prompt attention please do the following: a) Contact us first and do not return any item without contacting us first. Please retain all packing materials in the case of damaged goods.

b) Where the mistake is ours goods will be replaced free of charge. In all other cases a handling charge will be made.

Unless customers follow the above procedure, we reserve the right to refuse delivery of returned goods. Parcels from overseas may be subject to extra customs and freight charges. They should in any case be marked "Goods of UK origin, returned faulty".

c) All components carry a normal and reasonable warranty of up to 9 months. Claims are limited to the value of the part.

d) When returning a part please complete the return from which is included with every order.

7 Despatch

All orders are sent using courier services. UK parcels are sent via APC Rapid Dispatch.

Overseas parcels are sent via UPS.

Large items or multiple parcels will be liable for additional costs. Please contact us for a carriage quote if you are unsure of how much the cost will be.

8 Exchange Items

We regret that in some cases we must insist on receipt of old units before any items marked "Exchange" in the catalogue or price list can be supplied as it is necessary for us to check whether such parts are original and in repairable condition. Cash deposits are not acceptable as replacement parts are often unobtainable. Old units sent for exchange must be clearly labelled with your customer number, name and address. Overseas customers should mark parcels containing exchange items "Goods of UK origin returned for repair".

9 Trades Description Act

We have made every effort to ensure that all descriptions used in our catalogues comply with the above act. However, should customers feel that there is a discrepancy of any kind, we would request that the matter be brought to our attention.

MG and the MG Octagon logo are Trade Marks of the Rover Group Limited and are used under their licence under the Quality Approval Scheme administered by British Motor Heritage Limited on behalf of the Rover Group Limited.



